

LIFE CARING DESIGN **KIDS DESIGN** SAFETY DESIGN

GENERAL PRICE LIST









SPAS
FITNESS CENTRES
GYMS

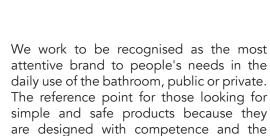




Hospitals



Houses



safety in the bathroom.

commitment to guarantee comfort and



Bus stations



Nursing homes

Schools





Table of contents

Safety design



7

Aids Grab bars and supports

Seats Shower seats, stools and benches

Bathroom fixtures Shower Toilet, bidet, washbasin, tanks and sanitary modules

Shower trays, enclosures and accessories



11



89



107



149

Life caring design



241



245



267



273



297

Kids design



335



338

Product kits	365
Fixing systems	369
Spare parts	371

In-depth information	
Services for the customer	410
Instructions for the installation of aids	416

Mirrors Mirrors and lighting Accessories Furnishings, containers Bathtubs Aid systems for hygiene Taps and fittings Spouts, taps, mixers

Protections Wall sheets and bumper guards





237

175

183

211

219







325

309

317

329





350

348



362

Configuration for standard bathroom	414
Colour chart	420
Index by names	422

Index by product code	
General conditions of sale	411
Symbols chart	412

More information on www.pontegiulio.com

Safety design

Latest products 2020

Safety design

P.173_ Shower enclosure with hinged door with two 8 mm laminated glass screens





P.155_ Resin composite rectangular shower tray

P.172 Shower enclosure with 8 mm laminated glass





P.233_External shower mixer for facilitated use



P.114_ Toilet

Life Caring design



P.302_Resin composite semi circular shower tray

Kids design



P.258 _Safe shower set with \emptyset 32 mm stainless steel body



steel structure and wooden slats





P.346_Children's toilet, wall-mounted and rimless



P.362-363 _Multi-colour single-lever mixer for washbasin



DWELLING, HOSTING LIVING IN SAFETY. THIS IS THE SAFETY DESIGN PROJECT

Safety design

AIDS Grab bars and supports

External coating		
	Tubocolor	P. 24
	Urban people	P. 48
Surface treatment		
	Paint	P. 12
	Stainless steel with satin finish	P. 70
	Polished stainless steel	P. 80
	Prestigio	P. 86

SEATS Shower chairs, stools and benches

P	Stools and benches	P. 92
	Folding seats	P. 94
1	Removable seats	P. 99

BATHROOM FIXTURES Toilets, bidets, washbasins, tanks and sanitary modules

8	Bathroom fixtures for disabled people	P. 112
9	Bathroom fixtures for the elderly	P. 123
	Washbasins and console sinks	P. 133
9	Bathroom fixtures f or small spaces	P. 129
	Sanitary modules	P. 136
0	Other sanitary items	P. 138
•	Tanks and flushes	P. 143
6	Raised toilet seats	P. 146

SHOWER Shower trays, enclosures and accessories

Shower trays P. 153 Shower enclosures P. 170 Shower curtain rods P. 157 P. 166 Shower curtain arms


MIRRORS Mirrors and lighting



BATHTUBS Aid systems for hygiene



TAPS AND FITTINGS Spouts, taps, mixers



WALL PROTECTIONS Wall sheets and bumper guards



ACCESSORIES Furnishings, containers



More information on www.pontegiulio.com Safety design 🗸 🖜



Aids Grab bars and supports

Ponte Giulio means "safety" for bathrooms; this concept finds its most immediate expression in grab bars, in folding supports, in any "aid" that assists those who, for different reasons, find it difficult to use the bathroom in daily life due to limited balance or movements.

More information on www.pontegiulio.com

Safety design

PAINT

Essential and inexpensive without sacrificing safety and quality: these are the essential characteristics for those who want to have useful accessories to make the use of the bathroom safe. The "paint" line meets these requirements; the aids, designed with classic shapes, are made of steel tubes with external powder finish; a polyamide flange cover protects the flange and hides the fixing screws.



FLANGE SYSTEM

The corner grab bars and supports (or for corners) feature a flange "system" with a round shape - ø 82 mm - based on a polyamide flange for wall mounting - reinforced with fibreglass - and a polyamide-6 flange cover that protects the flange and hides the screws.





PLATE SYSTEM

The folding supports of the "paint" line are offered with the "plate system" in two versions: a "compact" version and an "extended" version; the "compact" version occupies an area of 82 cm² on the wall, it features an AISI304 stainless steel plate for wall mounting - which also acts as a joint for the grab bar body - equipped with a counterplate and a polyamide-6 plate cover that hides the fixing screws. The "extended" version features an AISI304 stainless steel plate - which also acts as a joint for the grab bar body - equipped with a counterplate to reduce the risk of damage to the wall. The surface area is 219 cm², in order to allow the support to rest on the plate itself.

THE SURFACE FINISH OF THE GRAB BARS

The supports and grab bars of the "Paint" line are offered with two different powder finishes: a traditional one and one with "Rilsan®". The latter is a polyamide of vegetable origin, with excellent hardness, anti-corrosion and electrical insulation properties. This type of finish, unlike other similar ones, does not absorb water, ensuring excellent resistance to the aggression of grease, oil, saline solutions and solvents.

WASHBASIN AREA





P.13

Straight safety grab bar

Fixed lateral safety grab bar

P.16 Lateral safety grab bar from wall to floor



Vertical grab bar from wall



Vertical safety grab bar from wall to floor

TOILET, BIDET, URINAL AREA



Angled safety grab bar



Folding safety grab bar



Folding safety grab bar on floor mounted pedestal

SHOWER/BATHTUB AREA



P.18

L-shape safety grab bar



Vertical safety grab bar with shower holder



P.16

Corner safety grab bar, customised



Corner safety grab bar with vertical support and shower holder



Corner safety grab bar with vertical support



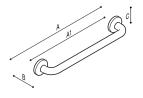
Backrest







PAINT_STRAIGHT SAFETY GRAB BAR



Material	Steel,	Polyamide
Colours / Finishes	W2	W7

Code	AxBxC [mm]	A1 [mm]	Weight no.[kg]	Load [kg]	
Epoxy-polyester	powder finish				
G06JAS01W2	303x100x83	220	0.66	150	
G06JAS02W2	383x100x83	300	0.76	150	
G06JAS13W2	453x100x83	370	0.90	150	
G06JAS03W2	533x100x83	450	1.00	150	
G06JAS05W2	683x100x83	600	1.36	150	
G06JAS14W2	803x100x83	720	1.60	150	
G06JAS06W2	983x100x83	900	1.96	150	
G06JAS07W2	1283x100x83	1200	2.56	120	
"Rilsan" powde	r finish				
G06JAS01W7	303x100x83	220	0.66	150	
G06JAS02W7	383x100x83	300	0.76	150	
G06JAS13W7	453x100x83	370	0.90	150	
G06JAS03W7	533x100x83	450	1.00	150	
G06JAS05W7	683x100x83	600	1.36	150	
G06JAS14W7	803x100x83	720	1.60	150	
G06JAS06W7	983x100x83	900	1.96	120	
G06JAS07W7	1283x100x83	1200	2.56	150	



Kit of 3 screws with fixing dowels Y90SES61



Pair of fastening elements for light walls

Y96SES56

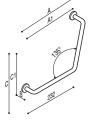
More information on www.pontegiulio.com

Safety design 🗸 🖜

CO Q C



PAINT_ 135° ANGLE SAFETY GRAB BAR



Material	Steel,	Polyamide		
Colours / Finishes	W2	W7		

Code	AxBxC [mm]	A1xC1 [mm]	Weight no.[kg]	Load [kg]	€ x 1pc.	€ x 3 pcs.
Epoxy-polyester	powder finish					
G06JAS08W2	483x100x251	400x168	1.00	150		
"Rilsan" powde	r finish					
G06JAS08W7	483x100x251	400x168	1.00	150		

Kit of 3 screws with fixing dowels Y90SES61

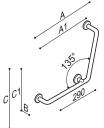
Insertable toilet roll holder F17AGN03xx



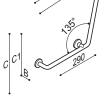
Pair of fastening elements for light walls

Y96SES56





PAINT_ 135° ANGLE SAFETY GRAB BAR WITH THREE WALL **ANCHORS**



Material Steel, Polyamide W2 W7 Colours / Finishes

Code	AxBxC [mm]	A1xC1 [mm]	Weight no.[kg]	Load [kg]	€ x 1pc.	€ x 3 pcs.
Epoxy-polyeste	er powder finish					
G06JAS09W2	701x100x339	618x256	1.50	150		
"Rilsan" powo	ler finish					
G06JAS09W7	701x100x339	618x256	1.50	150		



Kit of 3 screws with fixing dowels Y90SES61

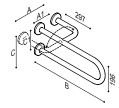


Pair of fastening elements for light walls Y96SES56









PAINT_ FIXED LATERAL SAFETY GRAB BAR

The lateral reinforcement is reversible right/left. In accordance with standard UNI EN 12182

Material	Steel,	Polyamide		
Colours / Finishes	W2	W7		

Code	AxBxC [mm]	A1xC1 [mm]	Weight no.[kg]	Load [kg]	€ x 1pc.	€ x 3 pcs.
Epoxy-polyeste	er powder finish					
G06JCS05W2	233x600x247	150x164	2.50	120		-
G06JCS07W2	233x800x247	150x164	3.20	100		-
"Rilsan" powd	ler finish					
G06JCS05W7	233x600x247	150x164	2.50	120		-
G06JCS07W7	233x800x247	150x164	3.20	100		-



Kit of 3 screws with fixing dowels Y90SES61

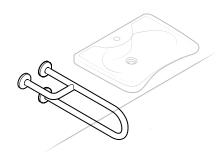


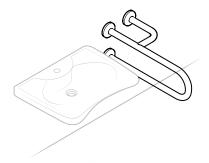
Pair of fastening elements for light walls

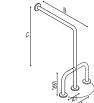
Y96SES56

The Fixed lateral safety grab bar -G06JCS05 / G06JCS07 - is usually placed next to a washbasin to offer immediate support for people who, for various reasons, need a reliable aid that is always at hand.

The item is reversible, i.e. The reinforcement arm can be installed on the right or on the left of the support itself, during installation.







PAINT_ LATERAL SAFETY GRAB BAR FROM WALL TO FLOOR.

The lateral reinforcement is reversible right/left



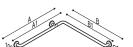
Material	Steel,	Polyamide			
Colours / Finishes	W2	W7			
2010 0137 1 11 1131 123					

Epoxy-polyester powder finish G06JCS38W2 233x600x780 150 2.60 120 G06JCS39W2 233x800x780 150 3.30 100 "Rilsan" powder finish G06JCS38W7 233x600x780 150 2.60 120 G06JCS38W7 233x800x780 150 3.30 100	Code	AxBxC [mm]	A1 [mm]	Weight no.[kg]	Load [kg]	€ x 1pc.	€ x 3 pcs.
G06JCS39W2 233x800x780 150 3.30 100 "Rilsan" powder finish G06JCS38W7 233x600x780 150 2.60 120	Epoxy-polyest	er powder finish					
"Rilsan" powder finish G06JCS38W7 233x600x780 150 2.60 120	G06JCS38W2	233x600x780	150	2.60	120		-
G06JCS38W7 233x600x780 150 2.60 120	G06JCS39W2	233x800x780	150	3.30	100		-
	"Rilsan" pow	der finish					
C04/C39W7 233v800v780 150 330 100	G06JCS38W7	233x600x780	150	2.60	120		-
000C337W/ 233X000X/00 130 3.30 100	G06JCS39W7	233x800x780	150	3.30	100		-

Kit of 3 screws with fixing dowels Y90SES61







PAINT_ CORNER SAFETY GRAB BAR

Material Steel, Polyamide W2 W7 Colours / Finishes

Code	AxBxC [mm]	A1xB1 [mm]	Weight no.[kg]	Load [kg]	€ x 1pc.	€ x 3 pcs.
Ероху-ро	lyester powder finish					
G06JBS01V	V2 706x706x83	665x665	2.10	150		-
G06JBS02V	V2 806x806x83	765x765	2.40	150		-
G06JBS03V	V2 1001x1001x83	960x960	3.00	150		-
"Rilsan"	powder finish					
G06JBS01V	V7 706x706x83	665x665	2.10	150		-
G06JBS02V	V7 806x806x83	765x765	2.40	150		-
G06JBS03V	V7 1001x1001x83	960x960	3.00	150		-







Pair of fastening elements for light walls





PAINT_ VERTICAL SAFETY GRAB BAR FROM WALL TO WALL

Material Steel, Polyamide

Colours / Finishes W2 W7

Code	AxBxC [mm]	C1 [mm]	Weight no.[kg]	Load [kg]	€ х 1рс.	€ x 3 pcs.	
Epoxy-polyeste	r powder finish						
G06JAS10W2	83x175x1603	1520	2.40	120			
"Rilsan" powder finish							
G06JAS10W7	83x175x1603	1520	2.40	120			



Kit of 3 screws with fixing dowels

Y90SES61

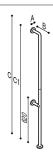


Pair of fastening elements for light walls

Y96SES56







PAINT_VERTICAL SAFETY GRAB BAR FROM WALL TO FLOOR

Material Steel, Polyamide

Colours / Finishes W2 W7

Code	AxBxC [mm]	C1 [mm]	Weight no.[kg]	Load [kg]	€ х 1рс.	€ x 3 pcs.
Epoxy-polyeste						
G06JAS12W2	83x175x1801	1760	2.40	120		
"Rilsan" powo						
G06JAS12W7	83x175x1801	1760	2.40	120		



Kit of 3 screws with fixing dowels

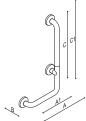
Y90SES61



Pair of fastening elements for light walls Y96SES56

More information on www.pontegiulio.com

a Q 4



PAINT_L-SHAPE SAFETY GRAB BAR



Material	Steel,	Polyamide		
Colours / Finishes	W2	W7		
Colodis/Tillishes				

		Code	AxBxC [mm]	A1xC1 [mm]	Weight no.[kg]	Load [kg]	€ x 1pc.	€ x 3 pcs.
		Epoxy-polyester	powder finish					
RH	1	G06JBR19W2	433x100x743	350x660	1.70	150		
		"Rilsan" powder	finish					
		G06JBR19W7	433x100x743	350x660	1.70	150		
		Epoxy-polyester	powder finish					
LH	9	G06JBL19W2	433x100x743	350x660	1.70	150		
	6	"Rilsan" powder	finish					
		G06JBL19W7	433x100x743	350x660	1.70	150		



Kit of 3 screws with fixing dowels Y90SES61



Pair of fastening elements for light walls Y96SES56

COQ4







	Code	AxBxC [mm]	A1xC1 [mm]	Weight no.[kg]	Load [kg]	€ x 1pc.	€ x 3 pcs.
	Epoxy-polyester	oowder finish					
	G06J0R01W2	453x100x1267	370x1184	2.40	120		
J) '	"Rilsan" powder	finish					
	G06J0R01W7	453x100x1267	370x1184	2.40	120		
	Epoxy-polyester	oowder finish					
	G06J0L01W2	453x100x1267	370x1184	2.40	120		-
` ⊗ a	"Rilsan" powder	finish					
	G06J0L01W7	453x100x1267	370x1184	2.40	120		-



Ergonomic shower holder Y87J0S04WI



Shower head

H51GHS35

Flexible hose for shower head cm 175 H51GHS36

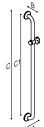


Kit of 3 screws with fixing dowels Y90SES61



Pair of fastening elements for light walls Y96SES56





PAINT_ VERTICAL SAFETY GRAB BAR WITH SHOWER HOLDER



Material	Steel, Polyamide
Colours / Finishes	W2 W7

Code	AxBxC [mm]	C1 [mm]	Weight no	o.[kg] Load [kg]	€ x 1pc.	€x3pcs
Epoxy-polyest	er powder finish	,				•
G06J0S01W2	1283x100x83	1200	2.66	120		
"Rilsan" powe	der finish					
G06J0S01W7	1283x100x83	1200	2.66	120		



Ergonomic shower holder Y87JOSO4WI

H51GHS35

Shower head



Flexible hose for shower head cm 175
H51GHS36



Kit of 3 screws with fixing dowels

Y90SES61



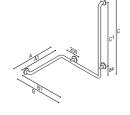
Pair of fastening elements for light walls

Y96SES56





PAINT_CORNER SAFETY GRAB BAR WITH VERTICAL SUPPORT



Material Steel, Polyamide

Colours / Finishes W2 W7

	Code	AxBxC [mm]	A1xB1xC1 [mm]	Weight no.[kg]	Load [kg]	€ x 1pc.	€ x 3 pcs.
	Epoxy-polyester	powder finish					
RH	G06JBR06W2	706x706x1267	665x665x1184	2.60	150		-
	"Rilsan" powder	finish					
	G06JBR06W7	706x706x1267	665x665x1184	2.60	150		-
	Epoxy-polyester	powder finish					
1 LH	G06JBL06W2	706x706x1267	665x665x1184	2.60	150		-
	"Rilsan" powder	finish					
	G06JBL06W7	706x706x1267	665x665x1184	2.60	150		-



Kit of 3 screws with fixing dowels

Y90SES61



Ergonomic shower holder Y87J0S04WI

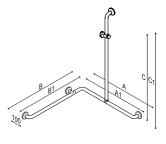




Flexible hose for shower head cm 175

H51GHS36





PAINT_CORNER SAFETY GRAB BAR WITH VERTICAL SUPPORT WITH HAND SHOWER HOLDER

Material Steel, Polyamide W7 Colours / Finishes

	Code	AxBxC [mm]	A1xB1xC1 [mm]	Weight no.[kg]	Load [kg]	€ x 1pc.	€ x 3 pcs.
,	Epoxy-polyester	powder finish					
RH	G06JBR04W2	751x751x1267	710x710x1184	2.70	150		-
	"Rilsan" powder	finish					
	G06JBR04W7	751x751x1267	710x710x1184	2.70	150		-
	Epoxy-polyester	powder finish					
LH	G06JBL04W2	751x751x1267	710x710x1184	2.70	150		-
	"Rilsan" powder	finish					
	G06JBL04W7	751x751x1267	710x710x1184	2.70	150		-



Kit of 3 screws with fixing dowels Y90SES61



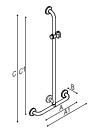
Ergonomic shower holder Y87J0S04WI











PAINT_ STRAIGHT SAFETY GRAB BAR WITH VERTICAL **SUPPORT AND HAND SHOWER HOLDER**

Material Steel, Polyamide W2 W7 Colours / Finishes

Code	AxBxC [mm]	A1xC1 [mm]	Weight r	no.[kg] Load [kg]	€ x 1pc.	€ x 3 pcs.			
Epoxy-polyeste									
G06JBS16W2	553x100x1267	470x1184	1.80	150		-			
"Rilsan" powder finish									
G06JBS16W7	553x100x1267	470x1184	1.80	150		-			



Ergonomic shower holder Y87J0S04WI

H51GHS35

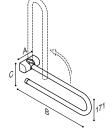
Shower head



Kit of 3 screws with fixing dowels Y90SES61







PAINT_ FOLDING SAFETY GRAB BAR

In accordance with standard UNI EN 12182

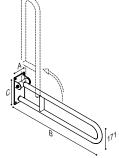


Code	AxBxC [mm]	Weight no.[kg]	Load [kg]	€ x 1pc.	€ x 3 pcs.				
Epoxy-polyester	powder finish								
G06JCS12W2	135x600x190	2.05	120						
G06JCS14W2	135x800x190	2.75	100						
"Rilsan" powder finish									
G06JCS12W7	135x600x190	2.05	120						
G06JCS14W7	135x800x190	2.75	100						









PAINT_ FOLDING SAFETY GRAB BAR WITH REINFORCEMENT JOINT

In accordance with standard UNI EN 12182

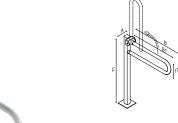
Material	Steel,	Polyamide
Colours / Finishes	W2	W7

Code	AxBxC [mm]	Weight no	o.[kg] Load [kg]	€ x 1pc.	€ x 3 pcs.					
Epoxy-polyeste	er powder finish									
G06JCS32W2	133x600x225	2.30	150							
G06JCS34W2	133x800x225	2.80	120							
"Rilsan" powo	"Rilsan" powder finish									
G06JCS32W7	133x600x225	2.30	150							
G06JCS34W7	133x800x225	2.80	120							



More information on www.pontegiulio.com Safety design 🗸 🖜





PAINT_ FOLDING SAFETY GRAB BAR ON FLOOR MOUNTED **PEDESTAL**

In accordance with standard UNI EN 12182

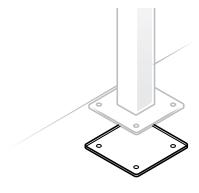


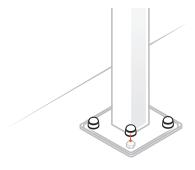
Code	AxBxC [mm]	Weight no.[kg]	Load [kg]	€ x 1pc.	€ x 3 pcs.
Epoxy-polyeste					
G06JCS52W2	135x692x842	5.40	120		
"Rilsan" powd					
G06JCS52W7	135x692x842	5.40	120		



The floor mounting pedestal, an integral part of the folding safety grab bar - G06JCS52, is equipped with a fixing counter-plate, which, in addition to having an aesthetic purpose, is also functional because it protects and insulates the plate from the floor.

The screws, included in the package, are supplied complete with head cover

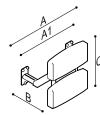












PAINT_DEPTH ADJUSTABLE BACKREST

The polyurethane backrest is only available in black

Material	Galvanised steel, Polyurethane
Colours / Finishes	W2

Code	AxBxC [mm]	A1 [mm]	Weight no.[kg] Load [kg]	€ x 1pc.	€ x 3 pcs.
G06UHS01	555x260/353x472	484	3.80		-



More information on www.pontegiulio.com Safety design 🗸 🖜

TUBOCOLOR

TUBOCOLOR® grab bars are made of a seamless galvanised steel tube, coated with non-slip, biocompatible and antibacterial vinyl. They can be fastened to any type of wall by means of a glass reinforced polyamide flange, with 4 holes to insert the screws, and a flange cover with a diameter of 80 mm. TUBOCOLOR® are delivered disassembled and ready to be assembled by the installer.



FLANGE SYSTEM

The corner grab bars and supports (or for corners) feature a flange "system" with a round shape - ø 81 mm - based on a polyamide flange for wall mounting - reinforced with fibreglass - and a polyamide-6 flange cover that protects the flange and hides the screws.





PLATE SYSTEM

The folding supports of the "tubocolor" line are offered with the "plate system" in two versions: a "compact" version and an "extended" version; they both feature an AISI304 stainless steel plate for wall mounting - which also acts as a joint for the grab bar body - equipped with a counter-plate to reduce the risk of damage to the wall, and a polyamide-6 plate cover.

The difference between the two concerns the surface area occupied on the wall, which is equal to 107 cm² for the compact version and 262 cm² for the extended version; the size of the latter allows for the support to rest on the plate itself.



ANTIBACTERIAL PROTECTION

active 24 hours a day for the expected lifetime of the product.

WASHBASIN AREA







P.26 Straight safety grab bar

Straight safety grab bar with towel holder

Fixed, lateral safety grab bar

TOILET, BIDET, URINAL AREA







 135° angle safety grab bar

Folding safety grab bar

Folding safety grab bar with reinforcement joint and pneumatic flushing control



P.32

Vertical safety grab bar from ceiling to floor

SHOWER/BATHTUB AREA







Both the supports and the grab bars of the "Tubocolor" line guarantee protection against bacteria and fungi, preventing their proliferation, thanks to the use of "Biocote" technology which creates a surface on which microbes cannot proliferate;

Corner safety grab bar with continuous grip, customised

Corner safety grab bar with vertical support



Corner safety grab bar

P.42

L-shape safety grab bar with shower holder and soap/ sponge holder



P.29

Grab bar for siphon and toilet seat cover protection



P.30

Straight safety grab bar, customisable



P.30

Straight safety grab bar with continuous grip, customisable



Vertical safety grab bar from wall to wall



P.27

Straight safety grab bar with one straight and one 90° end



Folding safety grab bar on floor mounted pedestal



Folding safety grab bar with floor support leg



Lateral safety grab bar from wall to floor



Vertical safety grab bar from wall to floor



Vertical safety grab bar from ceiling to floor, customisable



P.46

Corner safety grab bar with vertical support



P.43

L-shape safety grab bar with shower holder



P.163

Vertical safety grab bar with shower holder



 135° angle safety grab bar with sponge holder



P.36

U-shape safety grab bar

More information on www.pontegiulio.com Safety design 🗸 🖜







TUBOCOLOR_STRAIGHT SAFETY GRAB BAR



Material	Antib	acteria	l vinyl,	Antiba	cterial	polyar	nide, (Galvan	ised st	teel		
Colours / Finishes	B1	В2	D1	D2	D4	G1	G2	I1	12	P4	R1	
	R7	W1	Y1	Y3								

Code	AxBxC [mm]	A1 [mm]	Weight no	.[kg] Load [kg]	€ x 1pc.	€ x 3 pcs.
G01JAS01xx	300x100x80	220	0.70	150		
G01JAS02xx	400x100x80	320	0.87	150		
G01JAS41xx	430x100x80	350	0.92	150		
G01JAS03xx	500x100x80	420	1.04	150		
G01JAS42xx	530x100x80	450	1.09	150		
G01JAS04xx	600x100x80	520	1.21	150		
G01JAS43xx	680x100x80	600	1.35	150		
G01JAS05xx	700x100x80	620	1.38	150		
G01JAS06xx	800x100x80	720	1.55	150		
G01JAS07xx	900x100x80	820	1.72	150		
G01JAS44xx	980x100x80	900	1.90	150		



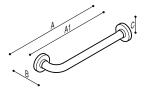
Kit of 3 screws with fixing dowels Y90SES61



Pair of fastening elements for light walls

Y96SES56

TUBOCOLOR_STRAIGHT SAFETY GRAB BAR WITH ONE STRAIGHT ONE 90° END



Material Antibacterial vinyl, Antibacterial polyamide, Galvanised steel

Colours / Finishes

	 	 D4	 	 	 R1
	Y1				

Code	AxBxC [mm]	A1 [mm]	Weight no.[kg] Load [kg]	€ x 1pc. € x 3 pcs.
G01JAS32xx	441x125x80	400	0.92 150	
G01JAS33xx	541x125x80	500	1.10 150	
G01JAS34xx	641x125x80	600	1.26 150	



Kit of 3 screws with fixing dowels

Y90SES61



Pair of fastening elements for light walls

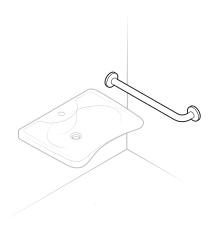
Y96SES56

Q

The grab bar with one straight end and one 90° end is particularly useful in cases in which a fixture is installed near a corner of the room, where there is not enough space to install other items with the same function

This product optimises installation and provides a valid aid to assist movements.





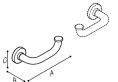









TUBOCOLOR_ PAIR OF SAFETY GRAB BARS FOR WASHBASIN





Code	AxBxC [mm]	Weight no.[kg] Load [kg]	€ x 1pc.	€ x 3 pcs.
G01JES10xx	242x135x105	1.60 100		-





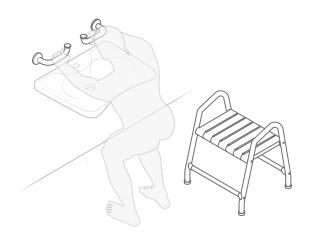


Pair of fastening elements for light walls

Y96SES56



The pair of grab bars for the front of washbasin - G01JES10 - represent the most simple and practical solution to offer support for those who are forced to use the washbasin while seated, but also need to be able to use an aid to stand up.









$\label{topicolor} \begin{array}{l} \textbf{TUBOCOLOR}_ \ \textbf{GRAB BAR FOR SIPHON AND TOILET SEAT COVER} \\ \textbf{PROTECTION} \end{array}$



Material	Antib	acteria	l vinyl,	Antiba	acterial	polya	nide, (Galvan	ised st	teel		
Colours / Finishes	В1	B2	D1	D2	D4	G1	G2	I1	12	P4	R1	
Colouis/ Fillishes	R7	W1	Y1	Y3								

Code	AxBxC [mm]	A1 [mm]	Weight no.[kg] Load [kg]	€ x 1pc.	€ x 3 pcs.
G01JAS15xx	400x250x80	320	1.75	150		-





Pair of fastening elements for light walls

Y96SES56

<u>م</u>

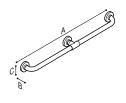
The extended depth grab bar has two specific purposes:

- placed under the washbasin, as a protection for flexible or rigid siphons.
 In order to prevent the user from accidentally hitting it with their knees.
- Installed just above an elongated toilet as a support for the seat cover;









TUBOCOLOR_ STRAIGHT SAFETY GRAB BAR, CUSTOMISABLE

The price of this item must be understood per metre, as the maximum size. The minimum length that can be ordered is one metre. The third reinforcement flange is inserted for lengths greater than 1.3 metres.

Material	Antib	acteria	l vinyl,	Antiba	acterial	polya	mide, (Galvan	ised st	eel	
Colours / Finishes	B1	B2	D1	D2	D4	G1	G2	I1	12	P4	R1
20.02.07.1	R7	W1	Y1	Y3							

G01 IAS17xx customisable 100x80 mm 150	Code	AxBxC [mm]	Weight no.[kg] Load [kg]	€ x 1ml.	€ x 3 pcs.
COSTOTINAL COSTOTISABILITY TO A COSTOTIST TO A COST	G01JAS17xx	customisable, 100x80 mm	150		-

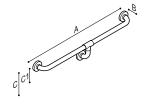




Pair of fastening elements for light walls Y96SES56







TUBOCOLOR STRAIGHT SAFETY GRAB BAR WITH CONTINUOUS **GRIP, CUSTOMISABLE**

The price of this item must be understood per metre, as the maximum size. The minimum length that can be ordered is one metre. The third reinforcement flange is inserted for lengths greater than 1.3 metres.

Material	Antib	acteria	l vinyl,	Antiba	acterial	polya	mide, (Galvan	ised s	teel	
Colours / Finishes	B1	B2	D1	D2	D4	G1	G2	I1	12	P4	R1
Colodis/Timsies	R7	W1	Y1	Y3							

Code	AxBxC [mm]	C1 [mm]	Weight no.[kg]	Load [kg]	€ x 1ml.	€ x 3 pcs.
G01JAS18xx	customisable, 100x210	130		150		

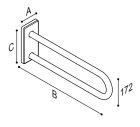










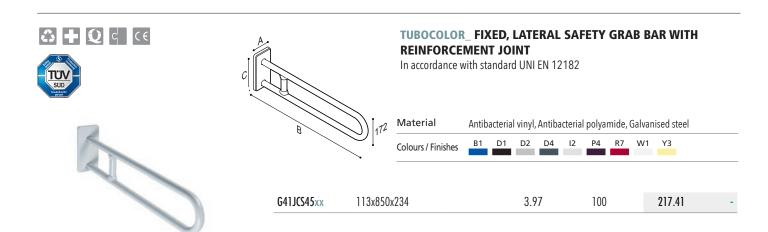


TUBOCOLOR_ FIXED, LATERAL SAFETY GRAB BAR

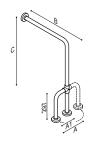
In accordance with standard UNI EN 12182

Material	Antib	acteria	l vinyl,	Antiba	cteria	l polyar	nide,	Galvan	ised st	eel	
Colours / Finishes	B1	D1	D2	D4	12	P4	R7	W1	Y3		

Code	AxBxC [mm]	Weight no.[kg]	Load [kg]	€ x 1pc.	€ x 3 pcs.
G41JCS05xx	113x600x234	3.17	150		-
G41JCS07xx	113x700x234	3.50	150		-







TUBOCOLOR_ LATERAL SAFETY GRAB BAR FROM WALL TO FLOOR

The reinforcement is reversible right/left

Material	Antib	acteria	l vinyl,	Antiba	acterial	polya	mide, (Galvar	ised st	eel		
Colours / Finishes	B1	В2	D1	D2	D4	G1	G2	I1	12	P4	R1	
	R7	W1	Y1	Y3								

Code	AxBxC [mm]	A1 [mm]	Weight no.[kg] Load [kg]	€ x 1pc.	€ x 3 pcs.
G01JCS38xx	225x600x780	145	3.10 150		-
G01JCS39xx	225x800x780	145	3.80 150		-



Kit of 3 screws with fixing dowels

Y90SES61

















TUBOCOLOR_ VERTICAL SAFETY GRAB BAR FROM WALL TO WALL

Material Antibacterial vinyl, Antibacterial polyamide, Galvanised steel D2 D4 G1 G2 12 D1 Colours / Finishes R7 W1

Code	AxBxC [mm]	A1xB1xC1 [mm]	Weight no.[kg]	Load [kg]	€ x 1pc.	€ x 3 pcs.
G01JAS09xx	80x175x1400	1320	3.60	150		
G01JAS10xx	80x175x1600	1520	3.94	150		
* GO1JAS11xx	80x175x1800	1720	4.25	150		



Kit of 3 screws with fixing dowels Y90SES61

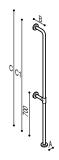


Pair of fastening elements for light walls

Y96SES56







TUBOCOLOR_ VERTICAL SAFETY GRAB BAR FROM WALL TO FLOOR

Material Antibacterial vinyl, Antibacterial polyamide, Galvanised steel D2 D4 G1 Colours / Finishes R7 W1 Υ3 Y1

Code	AxBxC [mm]	A1xB1xC1 [mm]	Weight no.[kg]	Load [kg]	€ x 1pc.	€ x 3 pcs.
G01JAS12xx	80x175x1800	1760	4.03	150		
G01JAS13xx	80x175x2000	1960	4.53	120		



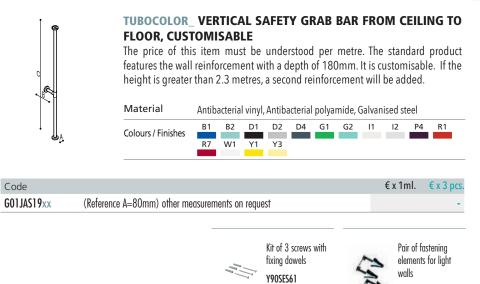




Y96SES56

Y96SES56

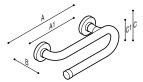





More information on www.pontegiulio.com

Safety design 3

⇔ + **Q ←** (€



TUBOCOLOR_ STRAIGHT SAFETY GRAB BAR WITH TOWEL **HOLDER**



	Code	AxBxC [mm]	A1xC1 [mm]	Weight no.[kg]	Load [kg]	€ x 1pc.	€ x 3 pcs.
RH	G01JER01xx	400x100x171	260x111	1.80	150		-
	G01JER02xx	600x100x171	460x111	2.50	150		-
_H	G01JEL01xx	400x100x171	260x111	1.80	150		-
	G01JEL02xx	600x100x171	460x111	2.50	150		-



Kit of 3 screws with fixing dowels Y90SES61



Pair of fastening elements for light walls Y96SES56

The grab bar with built-in towel holder - G01JER01/02 or G01JEL01/02- is a valid solution to solve the problem of choosing whether to install a grab bar or a towel holder.

This item fulfils both needs in a simple and effective manner.

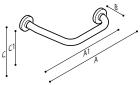












TUBOCOLOR_ 135° ANGLE SAFETY GRAB BAR



Colours / Finishes	В1	В2	D1	D2	D4	G1	G2	I1	P4	R1	
	R7	W1	Y1	Y3							

	Code	AxBxC [mm]	A1xC1 [mm]	Weight no.[kg]	Load [kg]	€ x 1pc.	€ x 3 pcs.
*	G01JAS08xx	550x100x295	470x215	1.60	150		
	G01JAS20xx	694x100x334	614x254	1.78	150		



Insertable toilet roll holder F17AGN03xx



Kit of 3 screws with fixing dowels Y90SES61



Pair of fastening elements for light





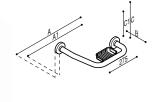




Y96SES56







TUBOCOLOR_135° ANGLE SAFETY GRAB BAR WITH SPONGE **HOLDER**

Material Antibacterial vinyl, Antibacterial polyamide, Galvanised steel

G1 Colours / Finishes R7 W1 Υ1 Υ3

RH &	Code	AxBxC [mm]	A1xC1 [mm]	Weight no.[kg]	Load [kg]	€ x 1pc.	€ x 3 pcs.
•	G01JER07xx	550x150x295	470x215	1.90	150		
LH	G01JEL07xx	550x150x295	470x215	1.90	150		





Kit of 3 screws with fixing dowels Y90SES61



Pair of fastening elements for light walls


Y96SES56

Safety design 🗸 🖜 More information on www.pontegiulio.com



TUBOCOLOR_ U-SHAPE SAFETY GRAB BAR





Code	AxBxC [mm]	C1 [mm]	Weight no.[kg]	Load [kg]	€ x 1pc.	€ x 3 pcs.
G01JAS21xx	250x120x245	170	1.40	150		-

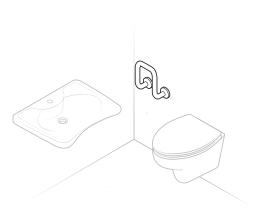
Kit of 3 screws with fixing dowels Y90SES61



Pair of fastening elements for light walls

Y96SES56

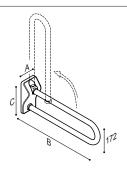
Despite the compact size of the G01JAS21 grab bar, it ensures great strength and a reliable grip. IT IS suitable for use in any area of the bathroom, such as next to a toilet, beside a washbasin or in a shower. Its compact size allows for it to be installed even in very confined spaces, areas that would otherwise be difficult to make safe.











TUBOCOLOR_FOLDING SAFETY GRAB BAR

In accordance with standard UNI EN 12182

Material	Antib	acteria	l vinyl,	Antiba	cteria	l polyar	nide,	Galvan	ised st	eel
Colours / Finishes	B1	D1	D2	D4	12	P4	R7	W1	Y3	

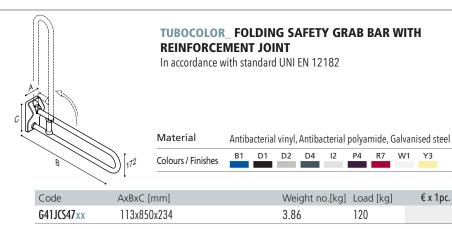
Code	AxBxC [mm]	Weight no.[kg]	Load [kg]	€ x 1pc.	€ x 3 pcs.
G41JCS09xx	113x600x234	2.92	150		-
G41JCS10xx	113x700x234	3.37	150		-









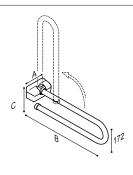




€ x 1pc. € x 3 pcs

More information on www.pontegiulio.com Safety design 🗸 37





TUBOCOLOR_ FOLDING SAFETY GRAB BAR

In accordance with standard UNI EN 12182

Material Antibacterial vinyl, Antibacterial polyamide, Galvanised steel Colours / Finishes

Code	AxBxC [mm]	Weight no.[k	Weight no.[kg] Load [kg]		€ x 3 pcs.
G01JCS12xx	135x600x191	2.90	150		
G01JCS14xx	135x800x191	3.65	150		







TUBOCOLOR_ FOLDING SAFETY GRAB BAR WITH **REINFORCEMENT JOINT**

In accordance with standard UNI EN 12182

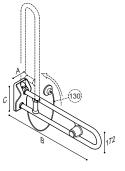
Colours / Finishes

Code	AxBxC [mm]	Weight no.[kg] L	oad [kg]	€ x 1pc.	€ x 3 pcs.
G01JCS09xx	135x600x191	3.30 1	150		
G01JCS41xx	135x650x191	3.60 1	150		
G01JCS42xx	135x750x191	3.90	150		
G01JCS10xx	135x800x191	4.00 1	150		









TUBOCOLOR_ FOLDING SAFETY GRAB BAR WITH REINFORCEMENT JOINT AND PNEUMATIC FLUSHING

The button is fitted as shown in the photo: in case of need, it can be turned by 180°, request when ordering.

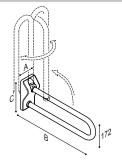
In accordance with standard UNI EN 12182

Code	AxBxC [mm]	Weight no.[kg]	Load [kg]	€ x 1pc.	€ x 3 pcs.
G41JCS50xx	113x850x234	4	120		-
		Insertable toile holder F17AGN03xx	et roll	Removal containn G31UJS (nent crossbar









TUBOCOLOR_FOLDING AND ROTATING SAFETY GRAB BAR

In accordance with standard UNI EN 12182

Material	Antib	acteria	l vinyl,	Antiba	cteria	l polya	mide,	Galvan	ised ste	eel	
Colours / Finishes	B1	D1	D2	D4	12	P4	R7	W1	Y3		

Code	AxBxC [mm]	Weight no.[kg]	Load [kg]	€ x 1pc.	€ x 3 pcs.
G41JCS01xx	113x600x234	3.00	150		
G41JCS03xx	113x700x234	3.65	150		




More information on www.pontegiulio.com Safety design 🗸







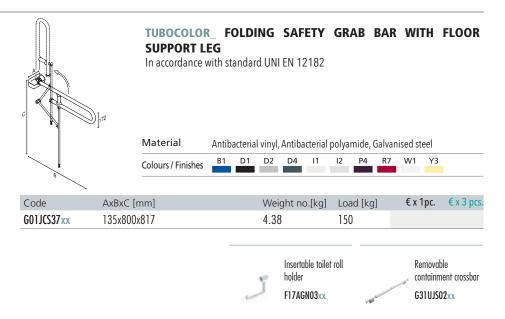


F17AGN03xx

G31UJS02xx

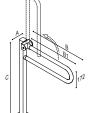












TUBOCOLOR_FOLDING SAFETY GRAB BAR ON FLOOR MOUNTED PEDESTAL

The floor column is supplied only with a white powder finish. In accordance with standard UNI EN 12182

Material	Antibacterial vinyl, Antibacterial polyamide, Galvanised steel											
Colours / Finishes	B1	B2	D1	D2	D4		G2	I1	12	P4	R1	
	R7	W1	Y1	Y3								

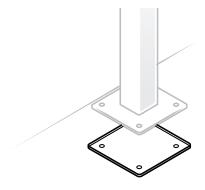
Code	AxBxC [mm]	Weight no.[kg] Load	[kg] € x 1pc.	€ x 3 pcs.
G01JCS52	135x692x842	5.4 150		
G01JCS53	135x892x842	5.8 120		

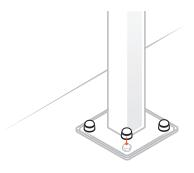


Q

The floor anchoring post, an integral part of the folding support - G01JCS52, is equipped with a fixing counter-plate, which, in addition to having an aesthetic purpose, is also functional because it protects and insulates the plate from the floor.

The screws, included in the package, are supplied complete with head cover



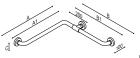








TUBOCOLOR_SAFETY SUPPORT FOR CORNER



Material	Antib	acteria	l vinyl,	Antiba	acterial	polya	mide, (Galvan	ised st	teel		
Colours / Finishes	В1	B2	D1	D2	D4	G1	G2	I1	12	P4	R1	
Colours/Tillisiles	R7	W1	Y1	Y3								

Code	AxBxC [mm]	A1xB1 [mm]	Weight no.[kg]	Load [kg]	€ x 1pc.	€ x 3 pcs.
G01JBS01xx	660x660x80	620x620	2.84	150		
G01JBS02xx	760x760x80	720x720	3.10	150		
G01JBS03xx	660x1000x80	620x960	3.40	150		
G01JBS04xx	660x1600x80	620x1560	4.88	150		
G01JBS05xx	760x1700x80	720x1660	5.26	150		



Kit of 3 screws with fixing dowels Y90SES61

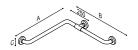


Pair of fastening elements for light walls

Y96SES56








TUBOCOLOR_CORNER SAFETY GRAB BAR, CUSTOMISED

The price of this item must be understood per metre, as the maximum size. The minimum length that can be ordered is one metre. Minimum length that can be made per side 350 mm. The third reinforcement flange, on each side, is inserted for lengths greater than 1.3 metres.



Code	AxB [mm]	C [mm]	Weight no.[kg]	Load [kg]	€ x 1ml.	€ x 3 pcs.
G01JBS17xx	customisable	80		150		-



Kit of 3 screws with fixing dowels Y90SES61

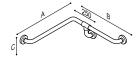


Pair of fastening elements for light walls

Y96SES56







TUBOCOLOR_CORNER SAFETY GRAB BAR WITH CONTINUOUS GRIP, CUSTOMISED

The price of this item must be understood per metre, as the maximum size. The minimum length that can be ordered is one metre. Minimum length that can be made per side 350 mm. The third reinforcement flange, on each side, is inserted for lengths greater than 1.3 metres.

Material	Antibacterial vinyl, Antibacterial polyamide, Galvanised steel										
Colours / Finishes	B1	B2	D1		D4	G1	G2	I1	12	P4	R1
	K/	VVI	YI	Y3							

Code	AxB [mm]	C [mm]	Weight no.[kg] Load [kg]	€ x 1ml.	€ x 3 pcs.
G01JBS18xx	customisable	210	150		



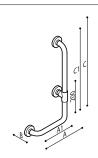
Kit of 3 screws with fixing dowels Y90SES61



Pair of fastening elements for light walls

Y96SES56





LH

TUBOCOLOR L-SHAPE SAFETY GRAB BAR

Material Antibacterial vinyl, Antibacterial polyamide, Galvanised steel D1 D2 D4 G1 G2 В1 В2 Colours / Finishes R7 W1 Υ3

9	Code	AxB [mm]	A1xC1 [mm]	Weight no.[kg]	Load [kg]	€ x 1pc.	€ x 3 pcs.
	G01JBR19xx	350x100x660	270x580	1.80	150		
٩	G01JBR20xx	660x100x660	580x580	2.30	150		
	G01JBL19xx	350x100x660	270x580	1.80	150		
S	G01JBL20xx	660x100x660	580x580	2.30	150		

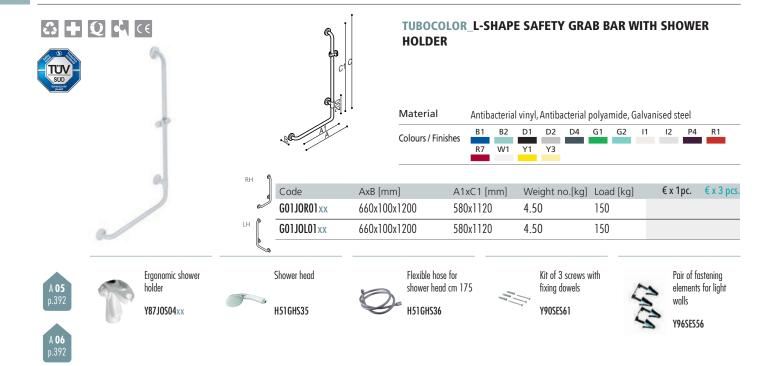


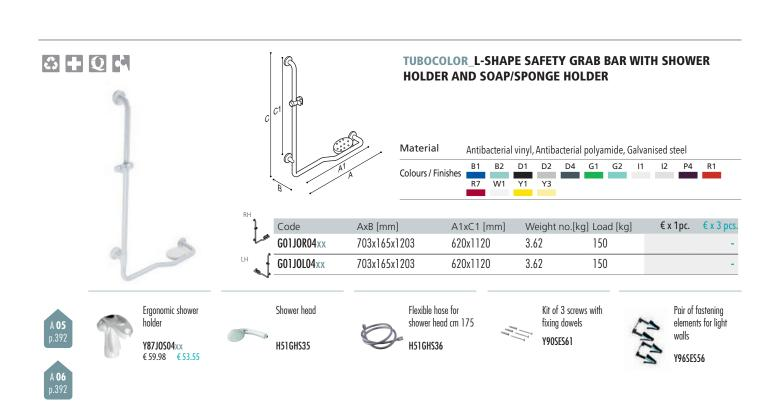
Kit of 3 screws with fixing dowels Y90SES61



Pair of fastening elements for light walls Y96SES56

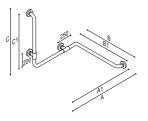
Safety design 🗸 🖜 More information on www.pontegiulio.com





∴ + Q < (€ ≥

TUBOCOLOR_CORNER SAFETY GRAB BAR WITH VERTICAL **SUPPORT**



Material	Antibacterial vinyl, Antibacterial polyamide, Galvanised ste	el
----------	--	----

Colours / Finishes

 		 	 	 	P4	
	Y1					

Code	AxBxC [mm]	A1xB1xC1 [mm]	Weight no.[kg]	Load [kg]	€ x 1pc.	€ x 3 pcs.
G01JBS06xx	660x660x660	620x620x580	4.17	150		
G01JBS07xx	760x760x760	720x720x680	4.85	150		
G01JBS08xx	1000x660x660	960x620x580	4.90	150		
G01JBS09xx	1600x660x660	1560x620x580	6.54	150		
G01JBS10xx	1700x760x760	1660x720x680	7.14	150		



Ergonomic shower holder

Y87J0S04xx



H51GHS35

Shower head



Flexible hose for shower head cm 175

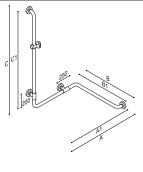
H51GHS36



Kit of 3 screws with fixing dowels

Y90SES61





TUBOCOLOR CORNER SAFETY GRAB BAR WITH VERTICAL SUPPORT AND SHOWER HOLDER

Material

Antibacterial vinyl, Antibacterial polyamide, Galvanised steel

Colours / Finishes

В1				D4			P4	R1	
R7	W1	Y1	Y3						

Code	AxBxC [mm]	A1xB1xC1 [mm]	Weight no.[kg]	Load [kg]	€ x 1pc.	€ x 3 pcs.
G01J0S06xx	760X760X1200	720X720X1200	5.85	150		





Ergonomic shower holder

Y87J0S04xx



H51GHS35

Shower head



Flexible hose for shower head cm 175

H51GHS36



Kit of 3 screws with fixing dowels

Y90SES61

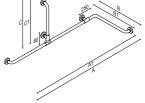



Safety design 🗸 🖜 More information on www.pontegiulio.com

∴ + **Q ८** (€ **≥**



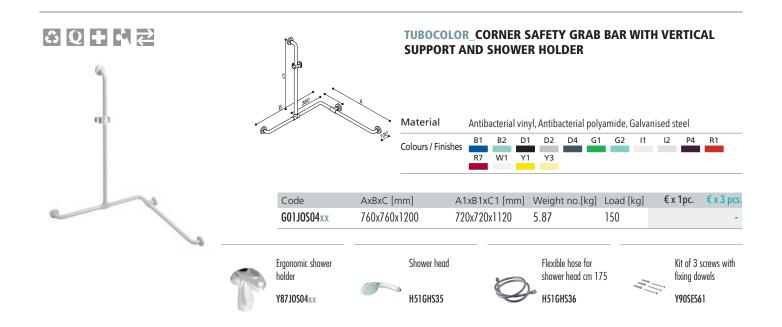


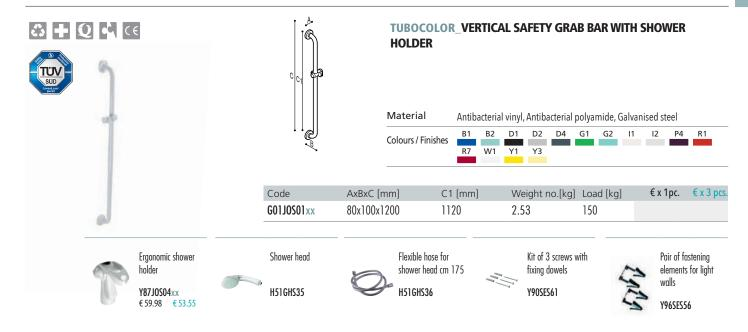


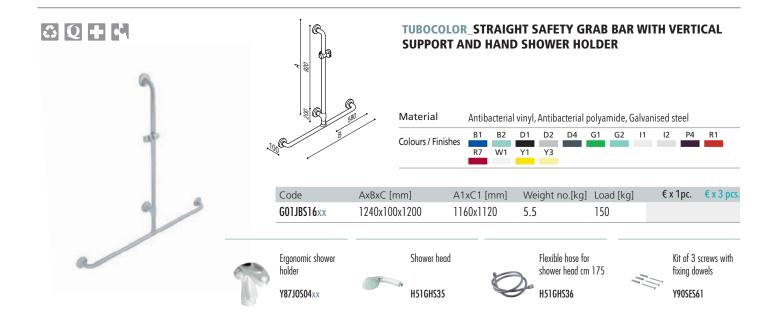


Code	AxBxC [mm]	A1xB1xC1 [mm]	Weight no.[kg] Load [kg]	€ x 1pc.	€ x 3 pcs.
G01JBS11xx	1600x660x660	1560x620x580	6.48	150		
G01JBS12xx	1700x760x760	1660x760x680	6.93	150		

Kit of 3 screws with fixing dowels Y90SES61







Safety design 47 More information on www.pontegiulio.com

URBAN PEOPLE

All items of the "Urban People" line are made of galvanised steel tube, coated with non-slip, biocompatible, selfextinguishing vinyl, with silver ions and therefore with an antibacterial effect.

The items are delivered assembled. The items of the Urban People line can be attached to any type of wall and they feature a stainless steel flange with 6 holes to insert the three dowel and the stainless steel screws supplied, a wall levelling gasket and a flange cover with a diameter of 71 mm.







FLANGE SYSTEM

The corner grab bars and supports (or for corners) feature a flange "system" with a round shape - ø 71 mm - based on an AISI304 stainless steel flange for wall-mounting, a polyamide-6 counterflange and a polyamide-6 flange cover for protection and to hide the

Alternatively, two flange systems are offered: a round one - ø 81 mm, and a square shaped one with rounded corners - 80x80 mm.





PLATE SYSTEM

The folding supports of the "Urban people" line are offered with the "plate system" in two versions: a "compact" version and an "extended" version; they both feature an AISI304 stainless steel plate for wall mounting - which also acts as a joint for the grab bar body equipped with a counter-plate to reduce the risk of damage to the wall, and a polyamide-6 plate cover.

The difference between the two concerns the surface area occupied on the wall, which is equal to 143 cm2 for the compact version and 231 cm2 for the extended version; the size of the latter allows for the support to rest on the plate itself.



ANTIBACTERIAL PROTECTION

Both the supports and the grab bars of the "Urban people" line guarantee protection against bacteria and fungi, preventing their proliferation, thanks to the use of "Biocote" technology which creates a surface on which microbes cannot proliferate; active 24 hours a day for the expected lifetime of the product.

WASHBASIN AREA



Straight safety grab bar



Fixed lateral safety grab bar



Fixed lateral safety grab bar with reinforcement joint

TOILET, BIDET, URINAL AREA



90° angle safety grab bar



 135° angle safety grab bar



45° angle safety grab bar



Folding safety grab bar with reinforcement joint and double electric button

P.58



Folding and rotating safety grab bar



Folding and rotating safety grab bar with vertical locking

SHOWER/BATHTUB AREA



P.63 Safety grab bar for edge installation



Round safety grab bar



Corner safety grab bar



P.171 Folding safety grab bar



Folding safety grab bar



Folding safety grab bar with reinforcement joint and soft armrest padding



Folding safety grab bar with electric button



Backrest



P.62 Folding safety armrest



P.65 Corner safety grab bar with vertical support and shower holder



L-shape safety grab bar



Vertical safety grab bar with shower holder



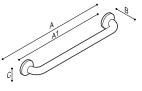
P.67 Corner safety grab bar with vertical support and shower holder

Safety design 49 More information on www.pontegiulio.com



URBAN PEOPLE STRAIGHT SAFETY GRAB BAR

The item can be equipped with alternative flange systems, see the options.



G27JAS30xx G27JAS41xx

G27JAS40xx G27JAS50xx G27JAS42xx G27JAS60xx G27JAS70xx G27JAS80xx G27JAS90xx G27JAS10xx

Materi	al Antibacteria	l vinyl, Antibacteria	polyamide, Galvani	sed steel, Stainless steel
Colours / Finishes	B1 B2 W1 Y1	D1 D2 D4	G1 G2 I1	12 P4 R1 R7
372x83x72	300	1.20	150	
422x83x72	350	1.25	150	
472x83x72	400	1.32	150	
572x83x72	500	1.48	150	
522x83x72	450	1.35	150	
672x83x72	600	1.54	150	
772x83x72	700	1.66	150	
872x83x72	800	1.97	150	
972x83x72	900	2.18	150	
1072x83x72	1000	2.40	150	



Flange and round flange-cover ø82 kit

Flange and square flange-cover kit Y87JIS62xx



Flange and square flange-cover kit, chrome finish Y87JIS62C1



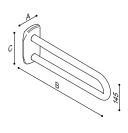












URBAN PEOPLE_FIXED LATERAL SAFETY GRAB BAR

In accordance with standard UNI EN 12182

Material	Antib	acterial	vinyl, A	Antibad	terial p	olyam	ide, Ga	lvanise	ed stee	l, Stain	less steel
Colours / Finishes	В1	B2	D1	D2	D4	G1	G2	I1	12	P4	R1
Colours/Tillisties	R7	W1	Y1	Y3							

Code	AxBxC [mm]	Weight no.[kg]	Load [kg]	€ x 1pc.	€ x 3 pcs.
G27JCS01xx	114x600x208	3.35	150		





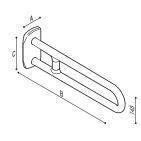












URBAN PEOPLE_FIXED LATERAL SAFETY GRAB BAR WITH REINFORCEMENT JOINT

In accordance with standard UNI EN 12182

Material Antibacterial vinyl, Antibacterial polyamide, Galvanised steel, Stainless steel D2 Colours / Finishes R7 Υ3 W1 Y1

Code	AxBxC [mm]	Weight no.[kg]	Load [kg]	€ x 1pc.	€ x 3 pcs.
G27JCS03xx	114x800x208	4.20	150		
G27JCS04xx	114x850x208	4.40	150		

Safety design More information on www.pontegiulio.com










The item can be equipped with alternative flange systems, see the options.



Code	AxBxC [mm]	A1xC1 [mm]	Weight no.[kg]	Load [kg]	€ x 1pc.	€ x 3 pcs.
G27JAS22xx	272x83x272	200x200	1.20	150		



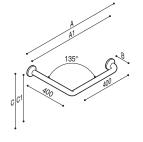












URBAN PEOPLE_135° ANGLE SAFETY GRAB BAR

The item can be equipped with alternative flange systems, see the options.

Material	Antib	acteria	vinyl,	Antiba	terial p	olyam	ide, Ga	lvanise	ed stee	l, Stain	less steel
Colours / Finishes	B1	В2	D1	D2	D4	G1	G2	I1	12	P4	R1
Colours / Finishes	R7	W1	Y1	Y3							

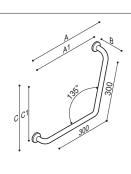
Code	AxBxC [mm]	A1xC1 [mm]	Weight no.[kg]	Load [kg]	€ x 1pc.	€ x 3 pcs.
G27JAS21xx	772x83x372	700x300	1.97	150		











URBAN PEOPLE 135° ANGLE SAFETY GRAB BAR

The item can be equipped with alternative flange systems, see the options.

Material	Antiba	acterial	vinyl, A	Antiba	cterial p	oolyam	ide, Ga	lvanise	ed stee	l, Stain	less stee
Colours / Finishes	В1	В2	D1	D2	D4	G1				P4	R1
Colours/ Fillisties	R7	W1		Y3							

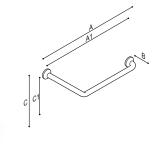
Code	AxBxC [mm]	A1xB1xC1 [mm]	Weight no.[kg]	Load [kg]	€ x 1pc.	€ x 3 pcs.
G27JAS08xx	572x83x272	500X200	1.75	150		












URBAN PEOPLE_135° ANGLE SAFETY GRAB BAR

The item can be equipped with alternative flange systems, see the options.



Code AxBxC [mm] A1xC1 [mm] Weight no.[kg] Load [kg] €x1pc. €x					
	kBxC [mm] A1xC1 [mm] Weight no.[kg]		Load [kg]	€ x 1pc.	€ x 3 pcs.
G27JAR20 xx 705x83x285 633x213 2.20 150	15x83x285 633x213 2.20	~	150		
G27JAL20xx 705x83x285 633x213 2.20 150)5x83x285 633x213 2.20	LH	150		





Flange and square flange-cover kit Y87JIS62xx



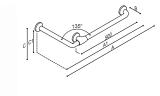
Flange and square flange-cover kit, chrome finish Y87JIS62C1

Safety design 🗸 🖜 More information on www.pontegiulio.com



URBAN PEOPLE_135° ANGLE SAFETY GRAB BAR WITH THREE WALL ANCHORS

The item can be equipped with alternative flange systems, see the options.



Material	Antiba	acterial	vinyl, A	Antiba	cterial p	oolyam	ide, Ga	lvanise	ed stee	l, Stain	less ste	el
Colours / Finishes	B1	В2	D1	D2	D4	G1	G2	I1	12	P4	R1	
	R7	W1	Y1	Y3								

RH							
	Code	AxBxC [mm]	A1xC1 [mm]	Weight no.[kg]	Load [kg]	€ x 1pc.	€ x 3
	G27JAR23xx	972x83x372	900x300	2.80	150		
CH &	G27JAL23xx	972x83x372	900x300	2.80	150		
_							





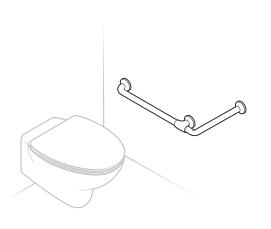


Flange and square flange-cover kit Y87JIS62xx





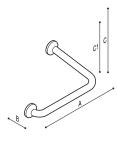
The 135° angle safety support -G27JAR(L)23 - is particularly useful in cases in which a toilet is installed near a corner of the room, where there is not enough space to install other items with the same function. This product optimises installation and provides a valid aid to assist movements.











URBAN PEOPLE_45° ANGLE SAFETY GRAB BAR

The item can be equipped with alternative flange systems, see the options.

Material	Antib	acteria	l vinyl, A	Antiba	cterial p	olyam	ide, Ga	lvanise	ed stee	l, Stain	less stee	l
Colours / Finishes	B1		D1						12	P4	R1	
			111	100								

RH							
	Code	AxBxC [mm]	C1 [mm]	Weight no.[kg]	Load [kg]	€ x 1pc.	€ x 3 pcs.
	G27JAR26xx	436x83x372	300	1.75	150		
LH	G27JAL26xx	436x83x372	300	1.75	150		

Flange and round flange-cover ø82 kit W87JIS25



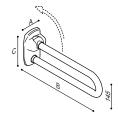
Flange and square flange-cover kit Y87JIS62xx











URBAN PEOPLE_FOLDING SAFETY GRAB BAR

In accordance with standard UNI EN 12182

Material	Antib	acterial	vinyl, A	Antiba	cterial p	olyam	ide, Ga	lvanise	ed stee	l, Stain	less steel
Colours / Finishes	В1	В2	D1	D2	D4	G1	G2	I1	12	P4	R1
Colouis/Tillislies	R7	W1	Y1	Y3							

Code	AxBxC [mm]	A1xC1 [mm]	Weight no.[kg]	Load [kg]	€ x 1pc.	€ x 3 pcs.
G27JCS51xx	112x600x207		3.10	150		
G27JCS52xx	112x700x207		3.20	120		

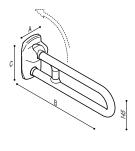


More information on www.pontegiulio.com Safety design 🗸 🖜









URBAN PEOPLE_FOLDING SAFETY GRAB BAR WITH REINFORCEMENT JOINT

In accordance with standard UNI EN 12182

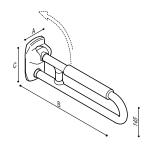
Material	Antib	acterial	vinyl, A	Antibac	terial p	olyam	ide, Ga	lvanise	ed stee	l, Stainl	ess stee	
Colours / Finishes	B1	B2	D1		D4			I1	12	P4	R1	
	R7	W1	Y1	Y3								

Code	AxBxC [mm]	Weight no.[kg]	Load [kg]	€ x 1pc.	€ x 3 pcs.
G27JCS53xx	112x800x207	3.70	100		
G27JCS54xx	112x850x207	3.90	100		



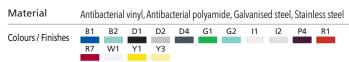






URBAN PEOPLE_FOLDING SAFETY GRAB BAR WITH REINFORCEMENT JOINT AND SOFT ARMREST PADDING

In accordance with standard UNI EN 12182



Code	AxBxC [mm]	Weight no.[kg]	Load [kg]	€ x 1pc.	€ x 3 pcs.
G27JCS78xx	112x850x207	4.00	100		














URBAN PEOPLE_FOLDING SAFETY GRAB BAR WITH ELECTRIC BUTTON

In accordance with standard UNI EN 12182



Code	AxBxC [mm]	Weight no.[kg]	Load [kg]	€ x 1pc.	€ x 3 pcs.
G27JCS56xx	112x600x207	3.20	150		
G27JCS57xx	112x700x207	3.40	120		

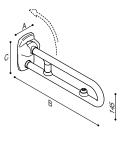






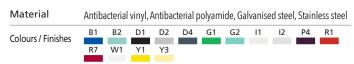






URBAN PEOPLE_FOLDING SAFETY GRAB BAR WITH REINFORCEMENT JOINT AND ELECTRIC BUTTON

In accordance with standard UNI EN 12182

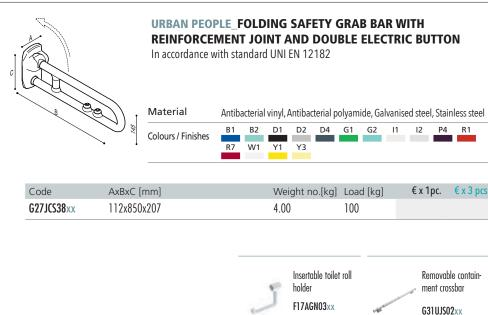


Code	AxB [mm]	A1xC1 [mm]	Weight no.[kg]	Load [kg]	€ x 1pc.	€ x 3 pcs.
G27JCS58xx	112x800x207		3.80	100		
G27JCS59xx	112x850x207		3.95	100		

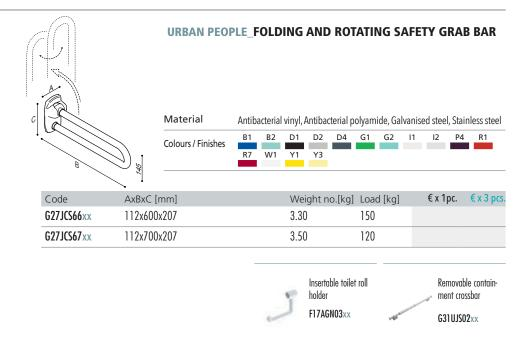


More information on www.pontegiulio.com Safety design





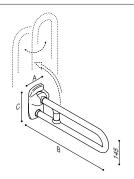













URBAN PEOPLE_FOLDING AND ROTATING SAFETY GRAB BAR WITH REINFORCEMENT JOINT

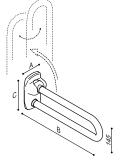


Code	AxBxC [mm]	A1xC1 [mm]	Weight no.[kg]	Load [kg]	€ x 1pc.	€ x 3 pcs.
G27JCS68xx	112x800x207		4.20	100		
G27JCS69xx	112x850x207		4.30	100		









URBAN PEOPLE_FOLDING AND ROTATING SAFETY GRAB BAR WITH VERTICAL LOCKING

In accordance with standard UNI EN 12182

Material	Antiba	acterial	vinyl, A	Antiba	cterial p	olyam	ide, Ga	lvanis	ed stee	l, Stain	less steel
Colours / Finishes	B1	В2	D1		D4	_	G2	I1	12	P4	R1
Colouis/Timishes	R7	W1	Y1	Y3							

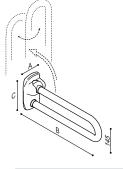
Code	AxBxC [mm]	Weight no.[kg]	Load [kg]	€ x 1pc.	€ x 3 pcs.
G27JCS65xx	112x600x207	3.70	150		
G27JCS70xx	112x700x207	3.90	120		



Safety design 🗸 🖜 More information on www.pontegiulio.com







URBAN PEOPLE FOLDING AND ROTATING SAFETY GRAB BAR WITH REINFORCEMENT JOINT AND VERTICAL LOCKING

In accordance with standard UNI EN 12182

Material	Antib	acterial	vinyl, A	Antiba	cterial p	oolyam	ide, Ga	lvanise	ed stee	l, Stain	less ste	el
Colours / Finishes	В1	B2	D1	D2	D4	G1		I1	12	P4	R1	
	R7	W1	Y1	Y3								

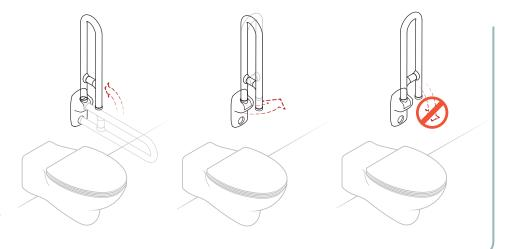
Code	AxBxC [mm]	Weight no.[kg] Load [kg]	€ x 1pc.	€ x 3 pcs.
G27JCS85xx	112x850x207	4.20 100		



The folding grab bars -G27JCS65/70/85 - feature a locking system that prevent the arm from lowering if, once lifted, it is also rotated towards the wall, to the right or to the left. This movement also reduces the overall dimensions of the item.

Please note

The product is supplied in its standard version with the locking function that acts when the grab bar is rotated to the right. On request, this direction can be inverted.









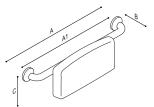


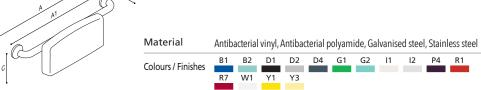


URBAN PEOPLE BACKREST

The polyurethane backrest is only available in black



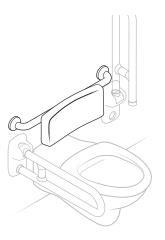




Code	AxBxC [mm]	A1 [mm]	Weight no.[kg] Load [kg]	€ x 1pc.	€ x 3 pcs.
G27JDS29xx	700x156x225	628	3.80		

The backrest - G27JDS29 - is suitable for use with elongated toilets without a seat. The depth of the backrest frame and the distance between the two wall anchors, allow for it to be installed without interfering with wall builtin tanks - such as Geberit®. The backrest, if combined with folding grab bars, offer a complete safety solution for the toilet.









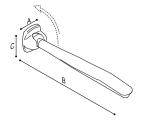






URBAN PEOPLE_SHORT, FOLDING SAFETY ARMREST

The armrest is available in white only. Only the plate-cover can be coloured.



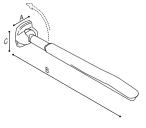
Material	Antiba	acterial	vinyl, A	Antibad	terial p	olyam	ide, Ga	lvanise	ed stee	l, Stain	ess ste	el
Colours / Finishes	В1	В2	D1	D2	D4		G2	I1	12	P4	R1	
Colours / Fiffishes	R7	W1	Y1	Y3								

Code	AxBxC [mm]	Weight no.[kg]	Load [kg]	€ x 1pc.	€ x 3 pcs.
G27JCS81	110x450x131	1.95	150		



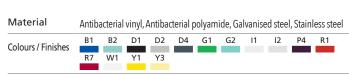






URBAN PEOPLE_LONG, FOLDING SAFETY ARMREST

The armrest is available in white only. Only the plate-cover can be coloured.



Code	AxBxC [mm]	Weight no.[kg]	Load [kg]	€ x 1pc.	€ x 3 pcs.
G27JCS82	110x600x131	2.60	120		
G27JCS83	110x750x131	3.25	100		







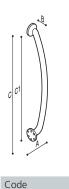












G27JAS14xx

URBAN PEOPLE_SAFETY GRAB BAR FOR EDGE INSTALLATION

	Material		Antiba	cterial	vinyl, A	Antibad	terial p	olyam	ide, Gal	vanis	ed stee	l, Staiı	nless steel	
	Colours / Finish	hes	В1	B2	D1	D2	D4	G1	G2	I1	12	P4	R1	
	colouis/ i iiisi	103	R7	W1	Y1	Y3								
														-
AxBxC [m	nm]	C1	[mm]		Wei	ght n	o.[kg]	Loa	d [kg]		€ x 1	рс.	€ x 3 pcs	
187x187x	847	775			2.30	1		150						

Flange and round flange-cover ø82 kit W87JIS25



Flange and square flange-cover kit Y87JIS62xx

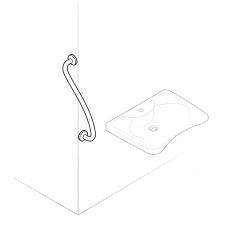


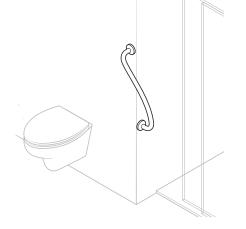
Flange and square flange-cover kit, chrome finish Y87JIS62C1



The grab bar for installation on "edge" - G27JAS14 - proves to be a brilliant solution for all contexts in which, between one area and the other of the bathroom, there is a corner.

The advantage offered by the vertical installation position, the possibility of being inserted in any context, without being particularly bulky, are its main features.







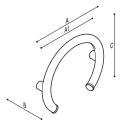




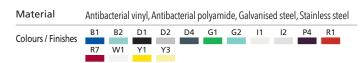








URBAN PEOPLE_ROUND SAFETY GRAB BAR

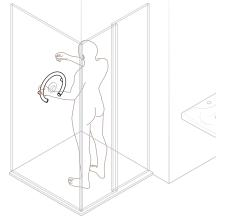


Code	AxBxC [mm]	A1 [mm]	Weight no.[kg]	Load [kg]	€ x 1pc.	€ x 3 pcs.
G27JBS20xx	343x65x305	310	1.94	150		



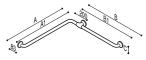
Very few items prove to be useful in the shower like the round grab bar - G27JBS20 - designed to be installed near the water control. A valid support, always available, just where it is needed.






URBAN PEOPLE_CORNER SAFETY GRAB BAR

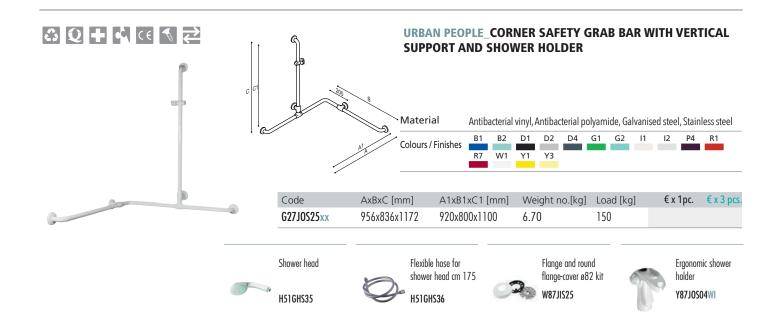




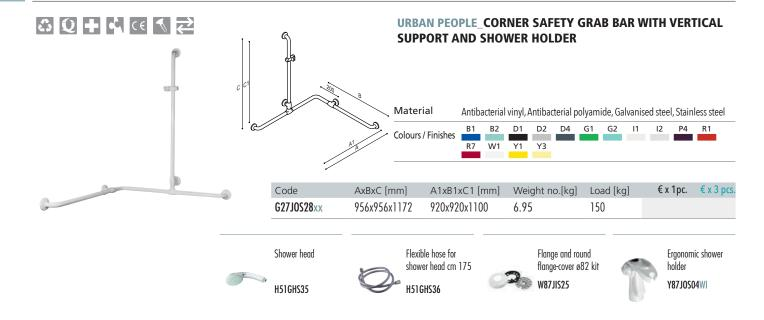


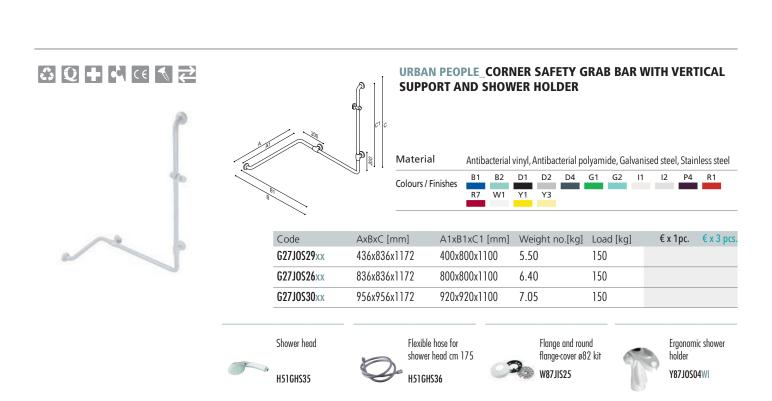
Code	AxBxC [mm]	A1xB1 [mm]	Weight no.[kg]	Load [kg]	€ х 1рс.	€ x 3 pcs.
G27JBS02 xx	836x836x72	800x800	3.88	150		
G27JBS21xx	786x936x72	750x900	3.92	150		

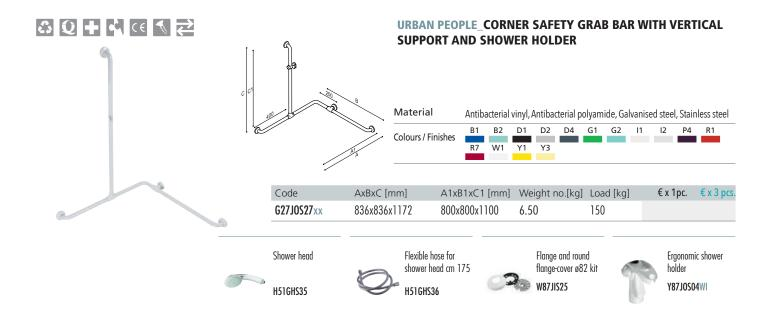


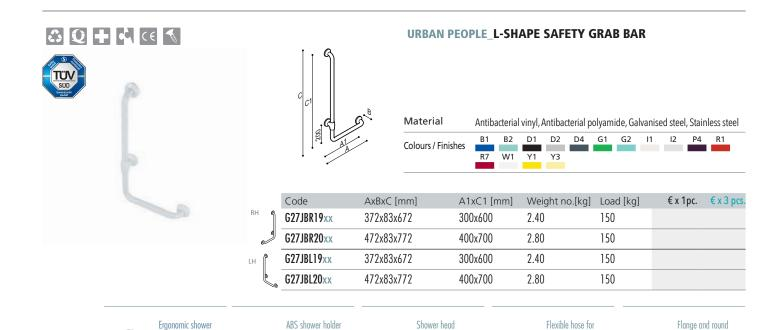


Safety design 65 More information on www.pontegiulio.com









More information on www.pontegiulio.com

Safety design 67

H51GHS35

Y87J0S02xx

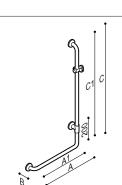
holder Y87J0S04WI shower head cm 175

H51GHS36

flange-cover ø82 kit

W87JIS25





URBAN PEOPLE_L-SHAPE SAFETY GRAB BAR WITH SHOWER HOLDER

Material Antibacterial vinyl, Antibacterial polyamide, Galvanised steel, Stainless steel В1 В2 D2 G1 12 Colours / Finishes R7 W1 Y3

Y1

RH	Code	AxBxC [mm]	A1xC1 [mm]	Weight no.[kg]	Load [kg]	€ x 1pc.	€ x 3 pcs.
	G27JOR21xx	672x83x1172	600x1100	4.25	150		
LH	G27J0L21xx	672x83x1172	600x1100	4.25	150		
L							



Ergonomic shower holder Y87J0S04WI

H51GHS35

Shower head

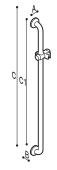


Flexible hose for shower head cm 175

H51GHS36

Flange and round flange-cover ø82 kit W87JIS25





URBAN PEOPLE_VERTICAL SAFETY GRAB BAR WITH SHOWER HOLDER

Material Antibacterial vinyl, Antibacterial polyamide, Galvanised steel, Stainless steel

Colours / Finishes R7 W1 Y1 Υ3

Code	AxBxC [mm]	C1 [mm]	Weight no.[kg]	Load [kg]	€ x 1pc.	€ x 3 pcs.
G27JOS22xx	72x83x772	700	1.90	150		
G27J0S23xx	72x83x972	900	2.30	150		
G27J0S24xx	72x83x1172	1100	2.80	150		



Ergonomic shower holder Y87J0S04WI

H51GHS35

Shower head



Flexible hose for shower head cm 175 H51GHS36



Flange and round flange-cover ø82 kit W87JIS25



Flange and square flange-cover kit Y87JIS62xx



Flange and square flange-cover kit, chrome finish Y87JIS62C1



STAINLESS STEEL WITH SATIN FINISH

The stainless steel with satin finish make the products in this line particularly suitable for use in public areas with high traffic. Every detail is made exclusively of AISI304 stainless steel, in order to guarantee durability, reduced maintenance interventions and practical cleaning operations.



FLANGE SYSTEM

The straight, corner and L-shape grab bars feature a round shape wall-fixing flange - ø 78 mm - in stainless steel AISI304 and a flange cover to hide the fixing screws in the same material.



PLATE SYSTEM

The folding grab bars are offered with a plate for wall mounting, on which the grab bar body is fixed. The surface area occupied on the wall is equal to 178 cm², allowing for the bar to rest on the plate itself when folded down.



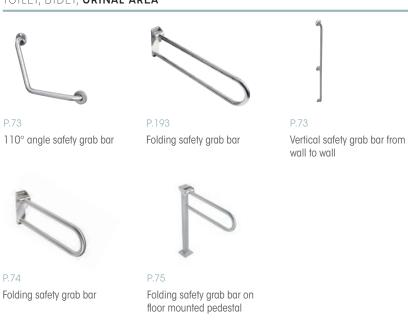
SAFETY DISTANCE FROM THE WALL

"American with Disabilities Act" establishes that a support grab bar must be 38 millimetres away from the wall. This prevents the hand from slipping between the wall and the bar itself, avoiding potential fractures to the wrist in the event of a fall.

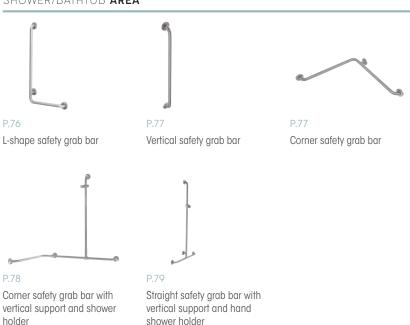
WASHBASIN AREA



TOILET, BIDET, URINAL AREA



SHOWER/BATHTUB AREA

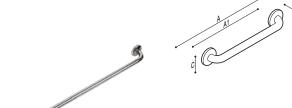








STAINLESS STEEL WITH SATIN FINISH_STRAIGHT SAFETY **GRAB BAR**



Material	Stainless steel
Colours / Finishes	N1

Code	AxBxC [mm]	A1 [mm]	Weight no.[kg]	Load [kg]	€ x 1pc.	€ x 3 pcs.
G56JAS01	384x70x79	305	0.54	150		
G56JAS02	485x70x79	406	0.64	150		
G56JAS03	536x70x79	457	0.70	150		
G56JAS04	689x70x79	610	0.85	150		
G56JAS05	841x70x79	762	1.03	150		
G56JAS06	892x70x79	813	1.08	150		
G56JAS07	993x70x79	914	1.19	150		



Kit of 3 screws with fixing dowels Y90SES61



Pair of fastening elements for light walls

Y96SES56

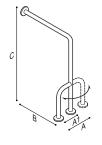












G56JCS38

STAINLESS STEEL WITH SATIN FINISH_LATERAL SAFETY GRAB **BAR FROM WALL TO FLOOR**

Material Stainless steel Colours / Finishes 150 206x801x877 127 2.65

Safety design



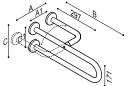




STAINLESS STEEL WITH SATIN FINISH_FIXED LATERAL SAFETY

GRAB BAR

In accordance with standard UNI EN 12182



	Material
• I.,	

Material	Stainless steel
Colours / Finishes	N1

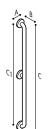
Code	AxBxC [mm]	A1xC1 [mm]	Weight no.[kg]	Load [kg]	€ x 1pc.	€ x 3 pcs.
G56JCS05	229x600x218	150x139	1.90	150		
G56JCS07	229x800x218	150x139	2.10	150		











STAINLESS STEEL WITH SATIN FINISH_ VERTICAL SAFETY GRAB **BAR FROM WALL TO WALL**

Material Stainless steel

Colours / Finishes

Code	AxBxC [mm]	C1 [mm]	Weight no.[kg]	Load [kg]	€ x 1pc.	€ x 3 pcs.
G56JAS11	1399x70x79	1320	1.73	150		



Kit of 3 screws with fixing dowels

Y90SES61



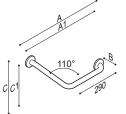
Pair of fastening elements for light walls

Y96SES56



STAINLESS STEEL WITH SATIN FINISH_ 110° ANGLE SAFETY **GRAB BAR**







Code	AxBxC [mm]	A1xC1 [mm]	Weight no.[kg]	Load [kg]	€ x 1pc.	€ x 3 pcs.
G56JAS15	488x70x365	409x286	0.86	150		-



Kit of 3 screws with fixing dowels

Y90SES61

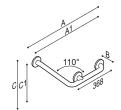


Pair of fastening elements for light walls

Y96SES56







STAINLESS STEEL WITH SATIN FINISH 110° ANGLE SAFETY **GRAB BAR WITH THREE WALL ANCHORS**

Material Stainless steel Colours / Finishes

Code	AxBxC [mm]	A1xC1 [mm]	Weight no.[kg]	Load [kg]	€ x 1pc.	€ x 3 pcs.
G56JAS14	704x70x329	625x250	1.20	150		





Pair of fastening elements for light walls

Y96SES56

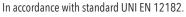








STAINLESS STEEL WITH SATIN FINISH FOLDING SAFETY GRAB BAR





Material	Stainless steel
Colours / Finishes	N1

Code	AxBxC [mm]	Weight no.[kg]	Load [kg]	€ x 1pc.	€ x 3 pcs.
G56JCS09	106x600x220	1.85	120		
G56JCS10	106x800x220	1.92	100		



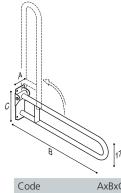












STAINLESS STEEL WITH SATIN FINISH_FOLDING SAFETY GRAB **BAR WITH REINFORCEMENT JOINT**

In accordance with standard UNI EN 12182.

Material Stainless steel N1 Colours / Finishes

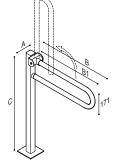
Code	AxBxC [mm]	Weight no.[kg]	Load [kg]	€ x 1pc.	€ x 3 pcs.
G56JCS12	106x600x220	1.95	150		
G56JCS14	106x800x220	2.02	120		



Insertable toilet roll holder F17AGN03xx







STAINLESS STEEL WITH SATIN FINISH_FOLDING SAFETY GRAB **BAR ON FLOOR MOUNTED PEDESTAL**

In accordance with standard UNI EN 12182.

Material	Stainless steel
Colours / Finishes	N1

Code	AxBxC [mm]	B1 [mm]	Weight no.[kg]	Load [kg]	€ x 1pc.	€ x 3 pcs.
G56JCS16	135x693x842	565	5.20	120		

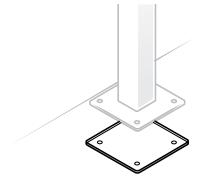


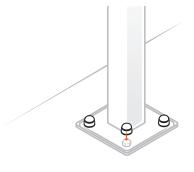




The floor anchoring pedestal, an integral part of the folding safety grab bar - G56JCS16, is equipped with a fixing counter-plate, which, in addition to having an aesthetic purpose, is also functional because it protects and insulates the plate from the floor.

The screws, included in the package, are supplied complete with head cover

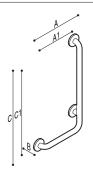












STAINLESS STEEL WITH SATIN FINISH L-SHAPE SAFETY GRAB BAR

Material Stainless steel N1 Colours / Finishes

RH	ำใ
	ø
	e/ A
LH	8

Code	AxBxC [mm]	A1xC1 [mm]	Weight no.[k	g] Load [kg]	€ x 1pc.	€ x 3 pcs.
G56JBR19	485x70x892	406x813	2.60	150		
G56JBL19	485x70x892	406x813	2.60	150		



Ergonomic shower holder, chrome finish Y87J0S04C1



Shower holder, chrome finish Y87J0S02C1 €41.77



Shower head H51GHS35



Flexible hose for shower head cm 175 H51GHS36



Pair of fastening elements for light walls

Y96SES56




Kit of 3 screws with fixing dowels

Y90SES61











Colours / Finishes

Material

RH	Code	AxBxC [mm]	A1xC1 [mm]	Weight no.[kg]	Load [kg]	€ x 1pc.	€ x 3 pcs.
الح	G56JOR01	449x70x1263	370x1184	3.00	150		
LH	G56J0L01	449x70x1263	370x1184	3.00	150		

Stainless steel



Ergonomic shower holder, chrome finish Y87J0S04C1



Shower holder, chrome finish Y87J0S02C1



H51GHS35

Shower head



Flexible hose for shower head cm 175

H51GHS36



Pair of fastening elements for light walls

Y96SES56



Kit of 3 screws with fixing dowels

Y90SES61







STAINLESS STEEL WITH SATIN FINISH_VERTICAL SAFETY GRAB BAR

Material Stainless steel N1 Colours / Finishes

Code	AxBxC [mm]	C1 [mm]	Weight no.[kg]	Load [kg]	€ x 1pc.	€ x 3 pcs.
G56JAS08N1	79x70x1144	1065	1.45	150		



Ergonomic shower holder, chrome finish Y87J0S04C1



Shower holder, chrome finish Y87J0S02C1



Shower head H51GHS35



Flexible hose for shower head cm 175

H51GHS36



Pair of fastening elements for light walls

Y96SES56



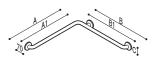
Kit of 3 screws with fixing dowels

Y90SES61









Material Stainless steel Colours / Finishes

Code	AxBxC [mm]	A1xB1 [mm]	Weight no.[kg]	Load [kg]	€ x 1pc.	€ x 3 pcs.
G56JBS03	703x703x79	664x664	1.60	150		
G56JBS04	703x1007x79	664x968	1.80	150		



Kit of 3 screws with fixing dowels Y90SES61



Pair of fastening elements for light walls

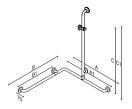
Y96SES56

Safety design 77 More information on www.pontegiulio.com



STAINLESS STEEL WITH SATIN FINISH_CORNER SAFETY GRAB **BAR WITH VERTICAL SUPPORT AND SHOWER HOLDER**





Material	Stainless steel	
Colours / Finishes	N1	

RH	Code	AxBxC [mm]	A1xB1xC1 [mm]	Weight no.[kg]	Load [kg]	€ x 1pc.	€ x 3 pcs.
\sim	G56JBR04	749x749x1263	710x710x1184	3.50	150		
LH	G56JBL04	749x749x1263	710x710x1184	3.50	150		



Ergonomic shower holder, chrome finish Y87J0S04C1



Shower head H51GHS35



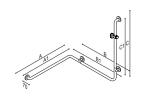
Flexible hose for shower head cm 175 Kit of 3 screws with fixing dowels

Y90SES61



STAINLESS STEEL WITH SATIN FINISH_CORNER SAFETY GRAB **BAR WITH VERTICAL SUPPORT**





Material	Stainless steel
Colours / Finishes	N1

RH	Code	AxBxC [mm]	A1xB1xC1 [mm]	Weight no.[kg]	Load [kg]	€ x 1pc.	€ x 3 pcs.
\sim	G56JBR06	704x704x1263	665x665x1184	3.20	150		
LH C	G56JBL06	704x704x1263	665x665x1184	3.20	150		
1/							



Ergonomic shower holder, chrome finish Y87J0S04C1



Shower head

Flexible hose for shower head cm 175 H51GHS36

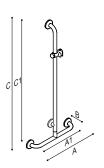


Kit of 3 screws with fixing dowels

Y90SES61







STAINLESS STEEL WITH SATIN FINISH_STRAIGHT SAFETY GRAB BAR WITH VERTICAL SUPPORT AND HAND SHOWER HOLDER

Material Stainless steel N1 Colours / Finishes

Code	AxBxC [mm]	A1xC1 [mm]	Weight no.[kg]	Load [kg]	€ x 1pc.	€ x 3 pcs.
G56JBS16	549x70x1263	470x1184	3.10	150		



Ergonomic shower holder, chrome finish Y87J0S04C1



Shower head H51GHS35

Flexible hose for shower head cm 175 H51GHS36

Kit of 3 screws with fixing dowels

Y90SES61

Safety design 79 More information on www.pontegiulio.com

POLISHED STAINLESS **STEEL**

The union of an indestructible material with a "classic" shape is the principle behind the products of this line, offered in polished stainless steel. This solution offers the double advantage of ensuring a long life and making cleaning operations easier. The offer is particularly suitable for private domestic use, although the choice of using stainless steel also makes it suitable for use in public areas with high traffic.



FLANGE SYSTEM

The straight, corner and L-shape grab bars feature a round shape wall-fixing flange - ø 81 mm - in stainless steel AISI304 and a flange cover to hide the fixing screws in the same material.





PLATE SYSTEM

The folding supports of the "polished stainless steel" line are offered with the "plate system" in two versions: a "compact" and an "extended" one. The "compact" version; the "compact" version occupies an area of 143 cm² on the wall, it features an AISI304 stainless steel plate for wall mounting - which also acts as a joint for the grab bar body - equipped with a counter-plate and a polyamide-6 plate cover that hides the fixing screws.

The "extended" version features an AISI304 stainless steel plate - which also acts as a joint for the grab bar body equipped with a counter-plate to reduce the risk of damage to the wall. The surface area is 219 cm², in order to allow the support to rest on the plate itself.

WASHBASIN AREA



P.81 Straight safety grab bar

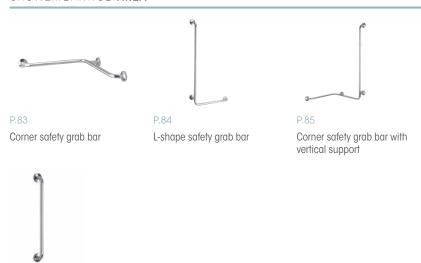
TOILET, BIDET, URINAL AREA





Folding safety grab bar with reinforcement joint

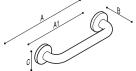
SHOWER/BATHTUB AREA

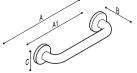


Vertical safety grab bar

8

POLISHED STAINLESS STEEL_STRAIGHT SAFETY GRAB BAR





Material	Stainless steel
Colours / Finishes	N2

Code	AxBxC1 [mm]	A1 [mm]	Weight no	[kg] Load [kg]	€ x 1pc.	€ x 3 pcs.
G29JAS01	350x100x80	270	0.75	150		
G29JAS02	450x100x80	370	0.85	150		
G29JAS03	550x100x80	470	0.95	150		
G29JAS05	700x100x80	620	1.10	150		
G29JAS09	1200x100x80	1120	1.65	150		



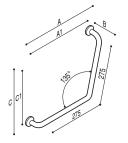
Kit of 3 screws with fixing dowels Y90SES61



Pair of fastening elements for light walls

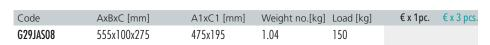
Y96SES56





POLISHED STAINLESS STEEL_135° ANGLE SAFETY GRAB BAR











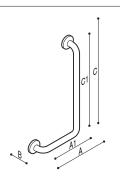
Pair of fastening elements for light walls

Y96SES56









POLISHED STAINLESS STEEL_L-SHAPE SAFETY GRAB BAR

Material	Stainless steel
Colours / Finishes	N2

H ¶	Code	AxBxC [mm]	A1xC1 [mm]	Weight no.[kg]	Load [kg]	€ x 1pc.	€ x 3 pcs.
	G29JBR19	350x100x660	270x580	1.39	150		
4	G29JBL19	350x100x660	270x580	1.39	150		

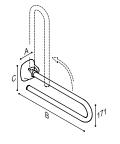
Kit of 3 screws with fixing dowels Y90SES61



Pair of fastening elements for light walls Y96SES56







POLISHED STAINLESS STEEL_FOLDING SAFETY GRAB BAR

In accordance with standard UNI EN 12182

Material Stainless steel N2 Colours / Finishes

Code	AxBxC [mm]	Weight no.[kg]	Load [kg]	€ x 1pc.	€ x 3 pcs.
G29JCS12	110x600x218	2.00	120		

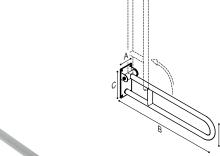




Insertable toilet roll

F17AGN03xx





POLISHED STAINLESS STEEL_FOLDING SAFETY GRAB BAR WITH REINFORCEMENT JOINT

In accordance with standard UNI EN 12182

Material	Stainless steel
Colours / Finishes	N2

Code	AxBxC [mm]	Weight no.[kg]	Load [kg]	€ x 1pc.	€ x 3 pcs.
G29JCS32	116x600x226	2.02	150		
G29JCS34	116x800x226	2.10	120		



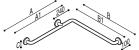


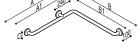
Insertable toilet roll holder

F17AGN03xx

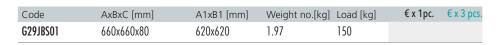








Material	Stainless steel
Colours / Finishes	N2







Pair of fastening elements for light walls

Y96SES56

More information on www.pontegiulio.com





POLISHED STAINLESS STEEL_VERTICAL SAFETY GRAB BAR



Code	AxBxC [mm]	C1 [mm]	Weight no.[kg]	Load [kg]	€ x 1pc.	€ x 3 pcs.
G29JAS09	80x100x1200	1120	1.65	150		



Ergonomic shower holder, chrome finish Y87J0S04C1



H51GHS35

Shower head



Flexible hose for shower head cm 175 H51GHS36



Shower holder, chrome finish Y87J0S02C1

Kit of 3 screws with fixing dowels

Y90SES61

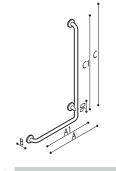


Pair of fastening elements for light walls

Y96SES56

क ब





POLISHED STAINLESS STEEL_L-SHAPE SAFETY GRAB BAR

Material Stainless steel

N2 Colours / Finishes

	Code	AxBxC [mm]	A1xC1 [mm]	Weight no.[kg]	Load [kg]	€ x 1pc.	€ x 3 pcs.
	G29JBR20	660x100x1200	580x1120	3.20	150		
Î	G29JBL20	660x100x1200	580x1120	3.20	150		
- 10							



Ergonomic shower holder, chrome finish Y87J0S04C1



RH

LH

H51GHS35

Shower head



Flexible hose for shower head cm 175 H51GHS36

Shower holder, chrome finish Y87J0S02C1



Kit of 3 screws with fixing dowels

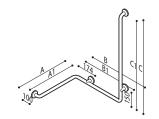
Y90SES61



Pair of fastening elements for light walls

Y96SES56





POLISHED STAINLESS STEEL_CORNER SAFETY GRAB BAR WITH **VERTICAL SUPPORT**

Material Stainless steel N2 Colours / Finishes

	Code	AxBxC [mm]	A1xB1xC1 [mm]	Weight no.[kg]	Load [kg]	€ x 1pc.	€ x 3 pcs.
\sim	G29JBR06	660x660x1200	620x620x1120	3.70	150		
LH	G29JBL06	660x660x1200	620x620x1120	3.70	150		



Ergonomic shower holder, chrome finish Y87J0S04C1

Shower head

H51GHS35



Flexible hose for shower head cm 175 H51GHS36


Shower holder, chrome finish Y87J0S02C1

Kit of 3 screws with fixing dowels

Y90SES61

PRESTIGIO

The "Prestigio" line consists of straight grab bars featuring ends built into the flange system with chrome finish. The body of these bars, made of AISI304 stainless steel, guarantees a safe support for anyone using them; they are available with a polished finish or with epoxy powder treatment. "Prestigio" aids are primarily designed for use in private environments.



FLANGE SYSTEM

The grab bars feature a built-in flange "system", made of ABS, which joins the end of the grab bar to the flange itself. The flange has a diameter of 80 mm and features a cap to hide the heads of the fixing screws.



SAFETY DISTANCE FROM THE WALL

"American with Disabilities Act" establishes that a support grab bar must be 38 millimetres away from the wall. This prevents the hand from slipping between the wall and the bar itself, avoiding potential fractures to the wrist in the event of a fall.

WASHBASIN AREA



P.87 Straight safety grab bar

SHOWER/BATHTUB AREA



Vertical safety grab bar with shower holder





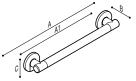


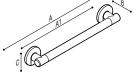
N2 Polished





PRESTIGIO_STRAIGHT SAFETY GRAB BAR





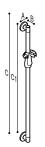
Material	Stainless steel, ABS
Colours / Finishes	D8 W2 N2

Code	AxB [mm]	C1 [mm]	Weight no.[kg]	Load [kg]	€ x 1pc.	€ x 3 pcs.				
Epoxy-polyester powder finish (D8-W2)										
G18UAS11xx	385x70x80	305	0.38	150						
G18UAS12xx	486x70x80	406	0.58	150						
G18UAS13xx	537x70x80	457	0.63	150						
G18UAS14xx	690x70x80	610	0.79	150						
G18UAS16xx	994x70x80	914	1.11	150						
Surface finish										
G18UAS11N2	385x70x80	305	0.38	150						
G18UAS12N2	486x70x80	406	0.58	150						
G18UAS13N2	537x70x80	457	0.63	150						
G18UAS14N2	690x70x80	610	0.79	150						
G18UAS16N2	994x70x80	914	1.11	150						









PRESTIGIO_VERTICAL SAFETY GRAB BAR WITH SHOWER **HOLDER**

Material Stainless steel, ABS D8 W2 N2 Colours / Finishes

Code	AxB [mm]	C1 [mm]	Weight no.[kg]	Load [kg]	€ x 1pc.	€ x 3 pcs.				
Epoxy-polyester powder finish (D8-W2)										
G18U0S01xx	80x70x994	914	1.25	150		-				
Surface finish										
G18U0S01N2	80x70x994	914	1.25	150		-				

Shower head







Seats Shower seat, stools and benches

When we talk about "safety" for the bathroom, it is rare to consider that the most useful and essential element for this purpose is a seat. Anyone, regardless of their age, sex or ability, can easily and safely perform daily actions, such as washing their face, having a shower or preparing for a bath, while seated.

Ponte Giulio offers a wide range of seats, stools and benches designed to meet the different needs of different contexts, near the washbasin, near the shower or near the bathtub, with the aim of making each environment safe and comfortable.

Safety design 🗸 🖜 More information on www.pontegiulio.com

CHAIRS, STOOLS AND BENCHES



P. 92 Chair



P. 92 Stool with low backrest



P. 92 Stool with slats



P. 93 Stool with slats



P. 94 Bench with slats and built-in handles

FOLDING SEATS



P. 94 Folding seat with backrest



P. 95 Folding seat with ABS base



P. 95 Folding seat with slats



P. 96 Folding seat with ABS base and wall support



P. 96 Folding seat with slats and wall support



P. 97 Double folding seat with slats and wall support



P. 210 Folding seat

REMOVABLE SEATS



Removable seat with slats



P. 99 Removable seat with ABS base



P. 100 Removable seat with slats and backrest



P. 100 Removable seat with soft base with hole



P. 100 Removable seat for corner with slats and backrest



P. 101 Removable and folding seat with slats



P. 101 Removable and folding seat with slats and backrest

Y90SES61

WITH LEGS



P. 98 L-shape folding seat with floor legs



P. 98 L-shape folding seat with floor legs



P. 99 Folding seat with floor legs

FOR BATHTUB



P. 103 Folding seat for bathtub with slats

WITH ARMRESTS



P. 102 Removable seat with slats backrest and folding armrests



P. 102 Removable seat with slats backrest and folding armrests



P. 103 Removable seat with slats, backrest and soft padded folding armrests



FOR BATHTUB

P. 103 Removable seat for bathtub with slats and adjustable ends



P. 104 Removable seat for bathtub with ABS base



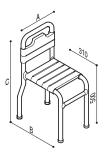












CHAIR WITH SLATS AND BACKREST

On request, versions with a height of 45 or 47 centimetres can be made. In accordance with standard UNI EN 12182.

Material	Antiba	acteria	l vinyl,	Galvaı	nised s	teel, A	ntibact	terial p	olyami	de
Colours / Finishes	B1	D2	D4	I1	12	P4	R7	W1	Y3	

Code	AxBxC [mm]	Weight no.[kg]	Load [kg]	€ x 1pc.	€ x 3 pcs.
G01JDS39xx	334x460x800	7.60	150		
G01JDS59xx	380x460x800	7.80	150		



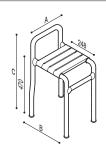












STOOL WITH SLATS AND LOW BACKREST

On request, versions with a height of 45 or 47 centimetres can be made. In accordance with standard UNI EN 12182.

Material	Antibacterial vinyl, Galvanised steel, Antibacterial polyamide								
Colours / Finishes	B1		D4					W1	

	Code	AxBxC [mm]	Weight no.[kg]	Load [kg]	€ x 1pc.	€ x 3 pcs.
*	G03JDS30xx	334x428x600	6.80	150		
	G03JDS36xx	380x428x600	6.90	150		



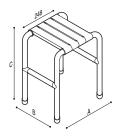












STOOL WITH SLATS

Colours / Finishes

On request, versions with a height of 45 or 47 centimetres can be made. In accordance with standard UNI EN 12182.

Material	Antib	acteria	l vinyl,	Galva	nised s	teel, A	ntibac	terial p	olyam	ide
Colours / Einichos	В1	D2	D4	I1	12	P4	R7	W1	Y3	

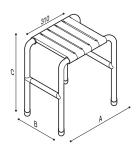
Code	AxBxC [mm]	Weight no.[kg]	Load [kg]	€ x 1pc.	€ x 3 pcs.
G01JDS30xx	385x334x430	5.70	150		
G01JDS60xx	385x380x430	5.70	150		

SHOWER CHAIRS, STOOLS AND BENCHES









STOOL WITH SLATS

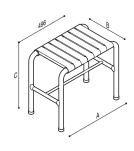
On request, versions with a height of 45 or 47 centimetres can be made. In accordance with standard UNI EN 12182.

Material Antibacterial vinyl, Galvanised steel, Antibacterial polyamide									
Colours / Finishes	B1	D2	D4	I1	12	P4	R7	W1	Y3

Code	AxBxC [mm]	Weight no.[kg]	Load [kg]	€ x 1pc.	€ x 3 pcs.
G01JDS31xx	450x334x500	6.15	150		
G01JDS56xx	450x380x500	6.25	150		







BENCH WITH SLATS

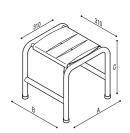
On request, versions with a height of 45 or 47 centimetres can be made. In accordance with standard UNI EN 12182.

Material	I Antibacterial vinyl, Galvanised steel, Antibacterial polyamide									
Colours / Finishes	B1	D2	D4	I1	12	P4	R7	W1	Y3	

Code	AxBxC [mm]	Weight no.[kg]	Load [kg]	€ x 1pc.	€ x 3 pcs.
G01JDS61xx	630x380x500	9.20	150		
G01JDS41xx	630x334x500	9.00	150		







PAINT_STOOL WITH ABS BASE

Material Steel, ABS Colours / Finishes

Code	AxBxC [mm]	Weight no.[kg]	Load [kg]	€ x 1pc.	€ x 3 pcs.
G06JDS30	420x365x475	3.20	150		















STOOL WITH SLATS AND BUILT-IN HANDLES

On request, versions with a height of 45 or 47 centimetres can be made. In accordance with standard UNI EN 12182.

Material Antibacterial vinyl, Galvanised steel, Antibacterial polyamide

Colours / Finishes

Code	AxBxC [mm]	Weight no.[kg]	Load [kg]	€ x 1pc.	€ x 3 pcs.
G01JDS44xx	590x435x640	9.50	150		

The bench equipped with handles - G01JDS44 - is useful for those who have motor deficits and are forced to use a seat to be able to use the washbasin, or simply to sit in the bathroom. The lateral handles help you sit down and get up

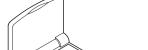












FOLDING SEAT WITH BACKREST

Material Polypropylene, Stainless steel W1 Colours / Finishes

Code	AxBxC [mm]	Weight no.[kg]	Load [kg]	€ x 1pc.	€ x 3 pcs.
G01JDS43	378x328x320	4.56	120		

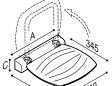




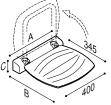








TECNO_FOLDING SEAT



Material	Polypropylene, ABS, Stainless steel
Colours / Finishes	W1

Code	AxBxC [mm]	Weight no.[kg]	Load [kg]	€ x 1pc.	€ x 3 pcs.
4FAUHS01	400x420x80	3.7	150		

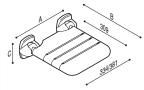












FOLDING SEAT WITH SLATS

In accordance with standard UNI EN 12182.



Code	AxBxC [mm]	A1xB1xC1 [mm]	Weight no.[kg]	Load [kg]	€ x 1pc.	€ x 3 pcs.
G27JDS42xx	401x382x130		4.60	150		
G27JDS02xx	448x382x130		5.00	150		



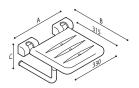
Plate cover assembly with chrome finish

Y87JIS47C1





FOLDING SEAT WITH ABS BASE AND WALL SUPPORT



Material	Antibacterial polyamide, ABS, Steel
Colours / Finishes	W7

Code	AxBxC [mm]	Weight no.[kg]	Load [kg]	€ x 1pc.	€ x 3 pcs.
G06JDS07	431x400x200	4.40	150		

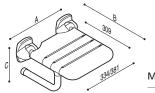






FOLDING SEAT WITH SLATS AND WALL SUPPORT

In accordance with standard UNI EN 12182.



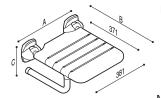
Material	Antik	oacter	ial vin	yl, An	tibact	terial p	oolyar	nide,	Galva	nised st	eel
Colours / Finishes	B1	D2	D4	I1	12	P4	R7	W1	Y3		

	Code	AxBxC [mm]	Weight no.[kg]	Load [kg]	€ x 1pc.	€ x 3 pcs.
*	G27JDS07xx	401x382x234	5	150		
	G27JDS08xx	448x382x234	5.2	150		



Y90SES61





FOLDING SEAT WITH SLATS AND WALL SUPPORT

In accordance with standard UNI EN 12182.

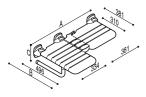


Colours / Finishes B1 D2 D4 I1 I2 P4 R7 W1 Y3	Material	Antiba	acteria	l vinyl, A	ntibad	cterial p	oolyam	ide			
	Colours / Finishes	В1	D2	D4	I1	12	P4	R7	W1	Y3	

Code	AxBxC [mm]	Weight no.[kg]	Load [kg]	€ x 1pc.	€ x 3 pcs.
G27JDS20xx	448x444x234	5.40	150		

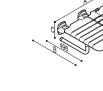






DOUBLE FOLDING SEAT WITH SLATS AND WALL SUPPORT

Recommended for obese people. In accordance with standard UNI EN 12182.

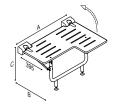


Material	Vinyl,	Polyan	nide, ABS, Galvanised steel
Colours / Finishes	I1	12	W1

RH •	Code	AxBxC [mm]	Weight no.[kg]	Load [kg]	€ x 1pc.	€ x 3 pcs.
	G02JDR29xx	867x568x234	15.00	205		
LH 🔷	G02JDL29xx	867x568x234	15.00	205		



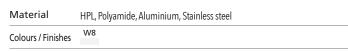




L-SHAPE FOLDING SEAT WITH REVERSIBLE BASE AND FLOOR LEGS

The seat can be easily reversed with the long side on the right or on the left during installation.





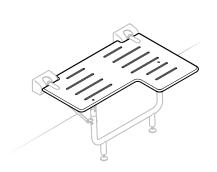
Code	AxBxC [mm]	Weight no.[kg]	Load [kg]	€ x 1pc.	€ x 3 pcs.
G56JDS35	800x580x510	16.50	250		



The asymmetrical chair -G55JDS33 - can be easily removed to reverse the position of the longer side on the right or on the

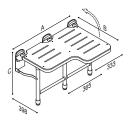
This operation can be performed both during installation and after installation.











L-SHAPE FOLDING SEAT WITH FLOOR LEGS

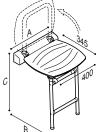
High capacity chair, specific for installation on walls with poor grip. Recommended for obese people

Antibacterial polyamide, HPL, Galvanised steel
W1

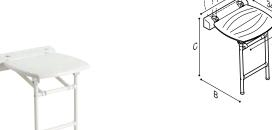
RH .	Code	AxBxC [mm]	Weight no.[kg]	Load [kg]	€ x 1pc.	€ x 3 pcs.
RH	G02JDR31	880x575x487	16.10	450		
LH 🐍	G02JDL31	880x575x487	16.10	450		







TECNO_FOLDING SEAT WITH FLOOR LEGS

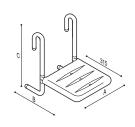


Material	Steel, ABS
Colours / Finishes	W1

Code	AxBxC [mm]	Weight no.[kg]	Load [kg]	€ x 1pc.	€ x 3 pcs.
4FAUHS02	400x420x514	5.80	250		







REMOVABLE SEAT WITH ABS BASE

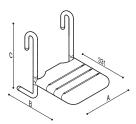
Seat available only in white.

Material	Antib	Antibacterial vinyl, Galvanised steel, ABS										
Colours / Finishes	B1	В2	D1	D2	D4	G1	G2	I1	12	P4	R1	
Colours / Timbries	R7	W1	Y1	Y3								

Code	AxBxC [mm]	Weight no.[kg]	Load [kg]	€ x 1pc.	€ x 3 pcs.
G01JDS24xx	330x511x540	5.35	150		







PAINT_REMOVABLE SEAT WITH SLATS

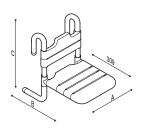
In accordance with standard UNI EN 12182.

Material Antibacterial vinyl, Galvanised steel, Antibacterial polyamide									de		
Colours / Finishes	B1	D2	D4		12		R7	W1	Y3		

Code	AxBxC [mm]	Weight no.[kg]	Load [kg]	€ x 1pc.	€ x 3 pcs.
G01JDS50xx	334x495x540	6.60	150		
G01JDS02xx	381x495x540	6.87	150		







REMOVABLE SEAT WITH SLATS AND BACKREST

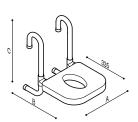
In accordance with standard UNI EN 12182.

Material Antibacterial vinyl, Galvanised steel, Antibacterial polyamide											
Colours / Finishes	B1	D2	D4	I1	12	P4	R7	W1	Y3		

Code	AxBxC [mm]	Weight no.[kg]	Load [kg]	€ x 1pc.	€ x 3 pcs.
G01JDS17xx	334x495x540	5.50	150		
G01JDS53xx	381x495x540	5.60	150		

Q





REMOVABLE SEAT WITH SOFT BASE WITH HOLE

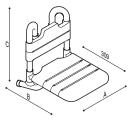
Polyurethane seat with central hole available only in black.

Material	Antib	Antibacterial vinyl, Galvanised steel										
	В1	B2	D1	D2	D4	G1	G2	I1	12	P4	R1	
Colours / Finishes	R7	W1	Y1	Y3								

Code	AxBxC [mm]	Weight no.[kg]	Load [kg]	€ x 1pc.	€ x 3 pcs.
G40JDS35xx	380x528x540	5.00	150		







REMOVABLE SEAT FOR CORNER WITH SLATS AND BACKREST

In accordance with standard UNI EN 12182.

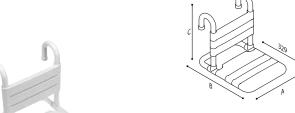
Material	Antib	acteria	l vinyl,	Galvaı	nised s	steel, A	ntibac	terial p	olyam	ide	
Colours / Finishes	B1	D2	D4	I1	12	P4	R7	W1	Y3		

Code	AxBxC [mm]	Weight no.[kg]	Load [kg]	€ x 1pc.	€ x 3 pcs.
G01JDS40xx	404x446x476	4.45	150		

Safety grab bar for corner







REMOVABLE SEAT WITH SLATS AND BACKREST

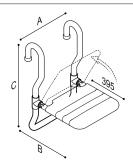
In accordance with standard UNI EN 12182.



Code	AxBxC [mm]	Weight no.[kg]	Load [kg]	€ x 1pc.	€ x 3 pcs.
G40JDS17xx	334x520x455	5.50	150		







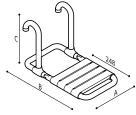
REMOVABLE AND FOLDING SEAT WITH SLATS

In accordance with standard UNI EN 12182.

Material	Antib	acteria	l vinyl,	Galva	nised s	steel, A	ntibac	terial p	olyami	de	
Colours / Finishes	B1	D2	D4	I1	12	P4	R7	W1	Y3		

Code	AxBxC [mm]	Weight no.[kg]	Load [kg]	€ x 1pc.	€ x 3 pcs.
G01JDS11xx	334x530x615	5.50	150		
G01JDS51xx	381x530x615	5.60	150		
G01JDS12xx	455x530x615	8.00	150		





REMOVABLE AND FOLDING SEAT WITH SLATS

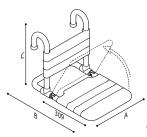
Material	Antib	acteria	l vinyl,	Galva	nised s	steel, A	ntibac	terial p	olyami	de	
Colours / Finishes	B1	D2	D4	I1	12	P4	R7	W1	Y3		

Code	AxBxC [mm]	Weight no.[kg]	Load [kg]	€ x 1pc.	€ x 3 pcs.
G03JDS11xx	334x590x383	5.77	150		
G03JDS32xx	381x590x383	5.90	150		









REMOVABLE AND FOLDING SEAT WITH SLATS AND BACKREST

In accordance with standard UNI EN 12182.



Antibacterial vinyl, Galvanised steel, Antibacterial polyamide

Colours / Finishes	В1	D2	D4	11	12	P4	R7	W1	Y3	
Colours / Fillisties										

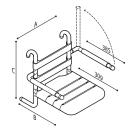
Code	AxBxC [mm]	Weight no.[kg]	Load [kg]	€ х 1рс.	€ x 3 pcs.
G40JDS40xx	381x569x450	6.5	150		











REMOVABLE SEAT WITH SLATS, BACKREST AND SOFT PADDED **FOLDING ARMRESTS**

The armrests this chair features have a vertical load resistance of 30kg. The soft upholstery of the armrests, made of EVA, is only available in white. In accordance with standard UNI EN 12182.



Antibacterial vinyl, Galvanised steel, Antibacterial polyamide

Colours / Finishes	В1	D2	D4	11	12	P4	R7	W1	Y3	
Colours / Tillisties										

Code	AxBxC [mm]	Weight no.[kg]	Load [kg]	€ x 1pc.	€ x 3 pcs.
G01JDS26xx	558x495x530	5.06	150		
G01JDS54xx	605x495x530	5.66	150		

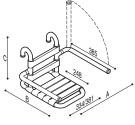












REMOVABLE SEAT WITH SLATS, BACKREST AND FOLDING **ARMRESTS**

The armrests this chair features have a vertical load resistance of 30kg.



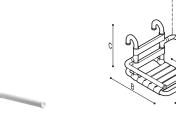
D1									
Colours / Finishes B1	D2	D4	I1	12	P4	R7	W1	Y3	

Code	AxBxC [mm]	Weight no.[kg]	Load [kg]	€ x 1pc.	€ x 3 pcs.
G03JDS16xx	598x553x400	7.95	150		
G03JDS33xx	645x553x400	8.20	150		

Y90SES61

© Ponte Giulio - Price list 20/2020





REMOVABLE SEAT WITH SLATS, BACKREST AND SOFT PADDED FOLDING ARMRESTS

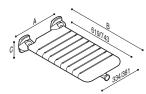
The armrests this chair features have a vertical load resistance of 30kg. The soft upholstery of the armrests, made of EVA, is only available in white.



Material	Antibacterial vinyl, Galvanised steel, Antibacterial polyamide								
Colours / Finishes	В1	D2	D4	I1	12	P4	R7	W1	Y3
Colours / Tillishes									

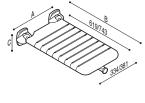
Code	AxBxC [mm]	Weight no.[kg]	Load [kg]	€ x 1pc.	€ x 3 pcs.
G03JDS26xx	603x532x400	7.95	150		
G03JDS35xx	650x532x400	8.20	150		





FOLDING SEAT FOR BATHTUB WITH SLATS

In accordance with standard UNI EN 12182.



Material Antibacterial vinyl, Galvanised steel, Antibacterial polyamide Colours / Finishes

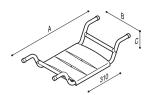
Code	AxBxC [mm]	Weight no.[kg]	Load [kg]	€ x 1pc.	€ x 3 pcs.
G01JDS37xx	400x710x131	5.50	150		
G01JDS57xx	447x710x131	5.70	150		
G01JDS38xx	400x834x131	6.20	150		
G01JDS58xx	447x834x131	6.45	150		





REMOVABLE SEAT FOR BATHTUB WITH ABS BASE





Material	Vinyl, Galvanised steel, ABS
Colours / Finishes	W1

Code	AxBxC [mm]	Weight no.[kg]	Load [kg]	€ x 1pc.	€ x 3 pcs.
G24JDS28xx	650x310x152	3.1	150		
G24JDS29xx	700x310x152	3.2	150		

Safety design 🗸 🖜 More information on www.pontegiulio.com

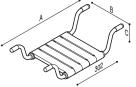






REMOVABLE SEAT FOR BATHTUB WITH SLATS AND ADJUSTABLE ENDS

The ends of the seat cab be adjusted in width allowing for a variation from 660 to 800 mm. In accordance with standard UNI EN 12182



Material	Vinyl, Galvanised steel, ABS											
Colours / Finishes	B1	D2	D4	I1	12	P4	R7	W1	Y3			

Code	AxBxC [mm]	Weight no.[kg]	Load [kg]	€ x 1pc.	€ x 3 pcs.
G01JDS29xx	650/800x334x162	4.20	150		
G01JDS55xx	650/800x381x162	4.30	150		

104 A Safety design © Ponte Giulio - Price list 20/2020





SANITARYWARE

Toilets, bidets, washbasins, tanks and sanitary modules

The toilet, the bidet and the washbasin represent the discriminating elements of any bathroom. We could prefer a classic style, rather than a minimal one, have a console sink instead of a washbasin or choose to install a urinal instead of a toilet, but without these items the bathroom would not exist.

The bathroom fixtures offered by Ponte Giulio have special features such as floor-mounted toilets and bidets with a height of 500 millimetres, washbasins with elbow rests and with a suitable depth to leave room for the knees. All of this in classic and modern styles, to allow for them to be integrated in private or public bathrooms.

WASHBASINS AND CONSOLE SINKS

CASUAL+ LINE



P.112
Ergonomic washbasin with elbow rests

130 LINE



P.116
Ergonomic washbasin with elbow rests

OLDER LINE



P.122 Ergonomic washbasin with elbow rests



P.123
Ergonomic console sink with elbow rests and raised edge

SPACE-SAVING LINE



P.128 Washbasin

TOILETS, BIDETS, URINALS

CASUAL+ LINE



P.112 Floor-mounted toilet with front opening and flush on floor



CASUAL LINE

P.113 Toilet



P.114 Toilet



P.116
Toilet with front opening, floor-mounted



P.119 Wall-mounted bidet



P.113 Floor-mounted toilet with front opening and flush on wall



P.113 Bidet



P.115 Bidet



P.116 Floor-mounted toilet



P.120 Wall-mounted toilet-bidet



P.117 Floor-mounted toilet-bidet with and without front opening



P.120 Long wall-mounted bidet



P.118 Wall-mounted toilet with and without front opening



P.121
Long wall-mou**y90sEs6i**let with
Operior Chulio Price list 20/2020

NOVANTAGRADI LINE



P.132 Washbasin with facilitated grip



P.133 Console sink with long wash-



P.133 Washbasin top with double rectangular washbowl



FORM LINE

P.134 Washbasin top with double oval washbowl



P.135 Washbasin top

130T LINE



P.122 Long wall-mounted toilet with opening

ROSSARI LINE



P.124 Toilet with and without front opening



P.128 Wall-mounted monobloc toilet, with front opening - Dual model

SPACE-SAVING LINE



P.129 Toilet



P.131 Monobloc toilet



P.124 Toilet-bidet



P.129 Bidet



P.131 Toilet



P.125 Floor-mounted bidet



P.130 Wall-mounted toilet



P.132 Bidet



P.126 Floor-mounted monobloc toilet, with front opening - Dual model



P.130 Wall-mounted bidet

Safety design 109 More information on www.pontegiulio.com

SANITARY MODULES



P.136 Toilet sanitary module, model 350



P.136
Toilet sanitary module, with electronic flush control, model 362



P.137 Washbasin sanitary module



P.137
Toilet sanitary module



P.137 Bidet sanitary module

CLINICAL AND CHANNEL-TYPE WASHBASIN



P.138 Clinical washbasin



P.138 Washbasin



P.139 Channel-type washbasin

OTHER SANITARY ITEMS

TOILET-BIDET



P.139
Floor-mounted toilet-bidet

TURKISH



P.140 Turkish



P.140 Built-in Turkish

FOOT BATH



P.140 Foot bath

CLEANER SINKS



P.141 Cleaner sink

OTHER ITEMS FOR BATHROOM FIXTURES

PARTITION



P.142 Partition

TANKS



P.143 External tank

FLUSH BUTTONS



P.144 External pedal button for wall/floor



P.145
Built-in button for wall, free position



P.145 External wall button, free position



P.143 Built-in tank

P.144
Built-in pedal button for floor



P.145
Built-in button for wall, free position, facilitated control



P.146
External wall by 100556 pe position, facilitated control
© Ponte Giulio - Price list 20/2020



P.138 Toilet/bidet sanitary module

DRINKING FOUNTAIN



P.141 Drinking fountain

URINALS



P.141 Urinal



P.142 Urinal

RAISED SEAT



P.146 Raised seat with front opening



P.147 Raised seat



P.146 Raised seat with front opening and seat cover



P.147 Raised seat with seat cover

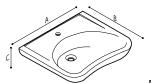
Safety design 🖊 🗀 111 More information on www.pontegiulio.com





CASUAL+_ ERGONOMIC WASHBASIN WITH ELBOW RESTS

Ready for installation with dowels or pneumatic tilting mechanism.



Material Sanitary porcelain (Vitreous-china)

Colours / Finishes

Code	AxBxC [mm]	Weight no.[kg]	€ x 1pc.	€ x 3 pcs.
B40CMS07	640x555x177	18.40		







Frame for plasterboard walls B41DDS26

Plate kit for light walls (1) B41DCS19



Siphon with 90° elbow

H51HAS02

Flexible siphon H51HAS01



Notes

(1) To be used on light walls, such as plasterboard







CASUAL+_ FLOOR-MOUNTED TOILET WITH FRONT OPENING. **FLOOR DRAIN**

For tanks that can be combined with this item, see pages 143/144

Material Sanitary porcelain (Vitreous-china)

Colours / Finishes

Code	AxBxC [mm]	Flush	Weight no.[kg]	€ x 1pc.	€ x 3 pcs.
B40CB010	380x570x485	Floor	21		



Seat with seat cover, made of polypropylene, with opening B41DE042



Seat with seat cover, made of lacquered wood, with opening B41DE030

Y90SES61

© Ponte Giulio - Price list 20/2020









CASUAL+_ FLOOR-MOUNTED TOILET WITH FRONT OPENING. **WALL DRAIN**

For tanks that can be combined with this item, see pages 143/144

Material	Sanitary porcelain (Vitreous-china)
Colours / Finishes	WB

Code	AxBxC [mm]	Flush	Weight no.[kg]	€ x 1pc.	€ x 3 pcs.
B40CB011	380x580x500	Wall	21		





Seat with seat cover, made of polypropylene, with opening B41DEO42



Seat with seat cover, made of lacquered wood, with opening B41DE030







CASUAL_ FLOOR-MOUNTED TOILET

For tanks that can be combined with this item, see pages 134/144. Item combinable with OLDER washbasins (B40CMS02 on page 122).

Material Sanitary porcelain (Vitreous-china)

Colours / Finishes

Code	AxBxC [mm]	Flush	Weight no.[kg]	€ x 1pc.	€ x 3 pcs.
B40CBC11	380x555x500	Floor	22		
B40CBC12	375x607x500	Wall	22		





Seat with seat cover, made of polypropylene B41DEC37



Seat with seat cover, made of lacquered wood B41DEC35







CASUAL FLOOR-MOUNTED BIDET

Item to be combined with OLDER washbasins (B40CMS02 on page 122), not combinable with casual+ toilets

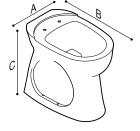
Material	Sanitary porcelain (Vitreous-china)
Colours / Finishes	WB

Code	AxBxC [mm]	Weight no.[kg]	€ x 1pc.	€ x 3 pcs.
B40CIC11	380x520x500	18.00		



(€





CASUAL T_ FLOOR-MOUNTED TOILET

For tanks that can be combined with this item, see pages 143/144. Item combinable with OLDER washbasins (B40CMS02 on page 122).

Material Sanitary porcelain (Vitreous-china)

Colours / Finishes

Code AxBxC [mm] Flush Weight no.[kg] € x 1pc. € x 3 pcs. B40CBC13 380x555x500 Floor 22

Made in Turkey





Floor drain connector

H52HCS01



Wall drain connector

H52HCS13



Wall drain connector, 400 mm

H52HCS03



 90° floor drain connector

H52HCS12



Seat with seat cover, made of lacquered B41DEC20



Seat with seat cover, made of polypropylene B41DEC26



Seat with seat cover, made of polypropylene, with opening **B41DE026**

Y90SES61

© Ponte Giulio - Price list 20/2020







CASUAL T_FLOOR-MOUNTED BIDET

Item to be combined with OLDER washbasins (B40CMS02 on page 122), not combinable with casual+ toilets

Material	Sanitary porcelain (Vitreous-china)
Colours / Finishes	WB

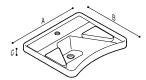
Code	AxBxC [mm]	Weight no.[kg]	€ x 1pc.	€ x 3 pcs.
B40CIC13	380x520x500	18.00		

Made in Turkey



(€

130_ ERGONOMIC WASHBASIN WITH ELBOW RESTS



Material Sanitary porcelain (Vitreous-china)

Colours / Finishes WB

		Colours / Finishes		
	Code B40CMS01	AxBxC [mm] 660x575x220	Weight no.[kg] 20.20	€ x 1pc. € x 3 pcs.
Fixing dowels kit Y90SES42	Pair of fixing brackets B41DCS01	Frame for plaster- board walls B41DDS26	Manual tilting mechanism B41DAS09	Manual tilting mechanism B41DAS02

Pneumatic tilting Pneumatic tilting mechanism

B41DAS05

Flexible siphon Siphon with 90° External siphon with ring nut justment mechanism for washbasin B41DAS08

H51HAS01

H51HAS02

H51HAS03

Flexible siphon Siphon with 90° External siphon with ring nut justment mechanism for washbasin B41DAS08

More information on www.pontegiulio.com

Safety design

115







130_ FLOOR-MOUNTED TOILET WITH FRONT OPENING

For tanks that can be combined with this item, see pages 143/144

Material	Sanitary porcelain (Vitreous-china)
Colours / Finishes	WB

Code	AxBxC [mm]	Flush	Weight no.[kg]	€ x 1pc.	€ x 3 pcs.
B40CB006	375x540x500	Floor	21		
B40CB007	375x575x500	Wall	21		



Seat with seat cover, made of polypropylene, with opening **B41DE025**



Seat with seat cover, made of lacquered wood, with opening B41DE027

Lacquered wood seat



B41DE028









130_ FLOOR-MOUNTED TOILET

For tanks that can be combined with this item, see pages 143/144

Material Sanitary porcelain (Vitreous-china)

Colours / Finishes

Code	AxBxC [mm]	Flush	Weight no.[kg]	€ x 1pc.	€ x 3 pcs.
B40CBC06	375x550x500	Floor	21		
B40CBC07	375x580x500	Wall	21		

Seat with seat cover

B41DEC27



Seat with seat cover, made of polypropylene, with opening **B41DE025**



Seat with seat cover, made of lacquered wood, with opening **B41DE027**



Lacquered wood seat

B41DE028

Y90SES61







130 FLOOR-MOUNTED TOILET-BIDET WITH FRONT OPENING

For tanks that can be combined with this item, see pages 143/144

Material	Sanitary porcelain (Vitreous-china)
Colours / Finishes	WB

Code	AxBxC [mm]	Flush	Weight no.[kg]	€ x 1pc.	€ x 3 pcs.
B40CG006	380x545x500	Floor	22.50		
B40CG007	380x575x500	Wall	22.50		



Seat with seat cover, made of polypropylene, with opening **B41DE025**



Seat with seat cover, made of lacquered wood, with opening B41DE027

Lacquered wood seat



B41DE028









130_ FLOOR-MOUNTED TOILET-BIDET

For tanks that can be combined with this item, see pages 143/144

Material Sanitary porcelain (Vitreous-china)

Colours / Finishes

Code	AxBxC [mm]	Flush	Weight no.[kg]	€ x 1pc.	€ x 3 pcs.
B40CGC06	375x550x500	Floor	22.50		
B40CGC07	375x580x500	Wall	22.50		



Seat with seat cover

B41DEC27



Seat with seat cover, made of polypropylene, with opening **B41DE025**



Seat with seat cover, made of lacquered wood, with opening **B41DE027**



Lacquered wood seat

B41DE028

Safety design 🔼 117 More information on www.pontegiulio.com

(€

130_ WALL-MOUNTED TOILET

For tanks that can be combined with this item, see pages 143/144

Material	Sanitary porcelain (Vitreous-china)
Colours / Finishes	WB

Code	AxBxC [mm]	Weight no.[kg]	€ x 1pc.	€ x 3 pcs.
B40CAC02	370x560x390	20.80		







Seat with seat cover, made of lacquered wood **B41DE020**



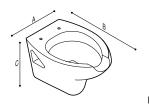
Seat with seat cover, made of polypropylene, with opening **B41DE026**

Lacquered wood seat

B41DE021

(€





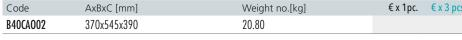
130_ WALL-MOUNTED TOILET WITH FRONT OPENING

For tanks that can be combined with this item, see pages 143/144

Material Sanitary porcelain (Vitreous-china)

Colours / Finishes

m] Weight no.[kg] $\notin x 1pc. \notin x 3pc$				
Treight hours	m]	Weight no.[kg]	€ x 1pc.	€ x 3 pcs









Seat with seat cover, made of lacquered wood **B41DE020**



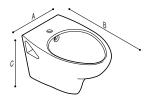
Seat with seat cover, made of polypropyl-ene, with opening B41DE026



B41DE021

Y90SES61

130_ WALL-MOUNTED BIDET



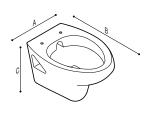
Material	Sanitary porcelain (Vitreous-china)
Colours / Finishes	WB

Code	AxBxC [mm]	Weight no.[kg]	€ x 1pc.	€ x 3 pcs.
B40CHS02	375x550x400	17.50		



(€





130_ WALL-MOUNTED TOILET-BIDET

For tanks that can be combined with this item, see pages 143/144

Material Sanitary porcelain (Vitreous-china) WB Colours / Finishes

Code	AxBxC [mm]	Weight no.[kg]	€ x 1pc.	€ x 3 pcs.
B40CFC02	370x560x405	20.80		





Seat with seat cover, made of lacquered wood B41DEC20



Seat with seat cover, made of lacquered wood **B41DE020**



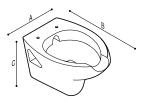
Seat with seat cover, made of polypropyl-ene, with opening B41DE026



Safety design 119 More information on www.pontegiulio.com







130_ WALL-MOUNTED TOILET-BIDET WITH FRONT OPENING

For tanks that can be combined with this item, see pages 143/144

Material Sanitary porcelain (Vitreous-china)

Colours / Finishes

B40CF002	370x550x405	110311	16.80		
Code	AxBxC [mm]	Flush	Weight no.[kg]	€ x 1pc.	€x3pcs





Seat with seat cover, made of lacquered wood **B41 DE020**

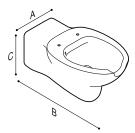


Seat with seat cover, made of polypropylene, with opening **B41DE026**

Edge cover made of soft polyurethane B41DE036

(€





130_LONG WALL-MOUNTED TOILET-BIDET WITH FRONT OPENING

For tanks that can be combined with this item, see pages 143/144. Includes fixing kit.

Material Sanitary porcelain (Vitreous-china)

Colours / Finishes

€ x 1pc. € x 3 pcs. Code AxBxC [mm] Flush Weight no.[kg] B40CF005 370x750x405





Seat with seat cover, made of lacquered wood **B41DE020**



Seat with seat cover, made of polypropylene, with opening **B41DE026**



Lacquered wood seat

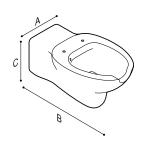
B41DE021



Edge cover made of soft polyurethane B41DE036

Y90SES61

(€



130_ LONG WALL-MOUNTED TOILET WITH FRONT OPENING

For tanks that can be combined with this item, see pages 143/144 Includes fixing kit.

Material	Sanitary porcelain (Vitreous-china)
Colours / Finishes	WB

Code	AxBxC [mm]	Weight no.[kg]	€ x 1pc.	€ x 3 pcs.
B40CA005	370x750x405	24		







Seat with seat cover, made of polypropyl-ene, with opening B41DE026



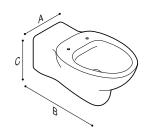
Lacquered wood seat

B41DE021

Edge cover made of soft polyurethane B41DE036

(€





130_ LONG WALL-MOUNTED TOILET

For tanks that can be combined with this item, see pages 143/144. Includes fixing kit.

Material Sanitary porcelain (Vitreous-china)

Colours / Finishes

AxBxC [mm]	Weight no.[kg]	€ x 1pc.	€ x 3 pcs
365x750x390	24		





Seat with seat cover, made of lacquered wood **B41DE020**

Code

B40CAC05



Seat with seat cover, made of polypropylene, with opening **B41DE026**



Lacquered wood seat B41DE021



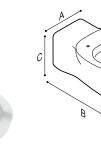
Edge cover made of soft polyurethane B41DE036

More information on www.pontegiulio.com Safety design 121





Made in Turkey



130T_ LONG WALL-MOUNTED TOILET WITH FRONT OPENING

For tanks that can be combined with this item, see pages 143/144. Includes fixing kit

Material	Sanitary porcelain (Vitreous-china)
Colours / Finishes	WB

B40CA006 370x750x405 24		
Code AxBxC [mm] Weight no.[kg] € x	1pc.	€ x 3 pcs.







Seat with seat cover, made of polypropylene B41DE026



Lacquered wood seat



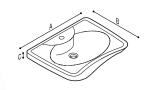
Edge cover made of soft polyurethane B41DE036

C∈BIM





OLDER_ ERGONOMIC WASHBASIN WITH ELBOW RESTS



Material Sanitary porcelain (Vitreous-china)

WB Colours / Finishes

D4UCINISUZ	003X3Z3XZZ3	17.30		
B40CMS02	685x525x225	19.30		
Code	AxBxC [mm]	Weight no.[kg]	€ x 1pc.	€ x 3 pcs









Frame for plasterboard walls B41DDS26





Pneumatic height adjustment mechanism for washbasin B41DAS08



Manual tilting mechanism for washbasin B41DAS03



Pneumatic tilting mechanism for washbasin **B41DAS06**

Flexible siphon

H51HAS01

Siphon with 90° elbow H51HAS02

External siphon with

Y9052561 © Ponte Giulio - Price list 20/2020





OLDER_ ERGONOMIC CONSOLE SINK WITH ELBOW RESTS AND RAISED EDGE

Material	Sanitary porcelain (Vitreous-china)
Colours / Finishes	WB

Code	AxBxC [mm]	Weight no.[kg]	€ x 1pc.	€ x 3 pcs.
B40CNS01	810x540x225	22.90		







Floor drain connector B41DDS26

Flexible siphon

H51HAS01

Siphon with 90° elbow H51HAS02

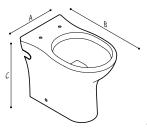
External siphon with ring nut H51HAS03

Chrome-plated ABS siphon

H51HAS07







ROSSARI_ FLOOR-MOUNTED TOILET

Material Sanitary porcelain (Vitreous-china)

Colours / Finishes

WB

Code	AxBxC [mm]	Weight no.[kg]	€ x 1pc.	€ x 3 pcs.
B42CBC01	365x585x500	27.40		
B42CBC02	370x590x470	26.10		
B42CBC03	363x590x450	24.90		

Floor drain connector



H52HCS01



 90° floor drain connector

H52HCS12



Seat and seat cover with front opening, thermosetting material

B41DE040



Seat and seat cover with front opening, thermosetting material Soft-close B41DE041



Seat with seat cover, thermosetting material

B41DEC40

Seat with seat cover, thermosetting material with Soft-close **B41DEC41**



Wall drain connector, 235 mm H52HCS02



Wall drain connector, 400 mm H52HCS03



Wall drain connector

H52HCS13







ROSSARI_ FLOOR-MOUNTED TOILET WITH FRONT OPENING

Material	Sanitary porcelain (Vitreous-china)
Colours / Finishes	WB

Code	AxBxC [mm]	Weight no.[kg]	€ x 1pc.	€ x 3 pcs.
B42CB001	365x563x500	26.1		





H52HCS01

H52HCS12

90° floor drain connector

Seat and seat cover with front opening, thermosetting material

B41DE040

Seat and seat cover with front opening, thermosetting material Soft-close B41DE041

Wall drain connector, 235 mm H52HCS02

Wall drain connector, 400 mm H52HCS03



Wall drain connector

H52HCS13

(€





ROSSARI_FLOOR-MOUNTED TOILET-BIDET WITH FRONT OPENING

The tank that can be combined with this item is described on pages 143/144.

Material Sanitary porcelain (Vitreous-china) Colours / Finishes

Code AxBxC [mm] Weight no.[kg] € x 1pc. € x 3 pcs B42CG001 365x568x500

Seat and seat cover with front opening, thermosetting material



Seat and seat cover with front opening, thermoset-ting material Soft-close B41DE041

Wall drain connector, 235 mm H52HCS02

Wall drain connector. 400 mm

H52HCS03

H52HCS01

Floor drain connector

Wall drain connector

H52HCS13 Y90SES61

© Ponte Giulio - Price list 20/2020

B41DE040







ROSSARI_ FLOOR-MOUNTED TOILET-BIDET

The tank that can be combined with this item is described on pages 143/144.

Material	Sanitary porcelain (Vitreous-china)
Colours / Finishes	WB

Code	AxBxC [mm]	Weight no.[kg]	€ x 1pc.	€ x 3 pcs.
B42CGC01	365x590x500	24.3		





B41DEC40



Seat with seat cover, thermosetting



Seat and seat cover with front opening, thermosetting material

B41DE040

Seat and seat cover with front opening, thermosetting material

Wall drain connector, 235 mm

H52HCS02

Soft-close B41DE041



Wall drain connector, 400 mm

H52HCS03



Floor drain connector

H52HCS01



90° floor drain connector

H52HCS12



Wall drain connector

H52HCS13

(€







Material Sanitary porcelain (Vitreous-china)

WB Colours / Finishes

Code	AxBxC [mm]	Weight no.[kg]	€ x 1pc.	€ x 3 p
B42CICO1	370x590x500	25.50		
B42CICO2	370x590x470	24.00		
B42CICO3	370x590x450	22.50		

More information on www.pontegiulio.com Safety design 125





ROSSARI_FLOOR MOUNTED MONOBLOC WC WITH FRONT OPENING. FLOOR DRAIN

Floor mounted monobloc WC with front opening. Floor drain

Material	Sanitary porcelain (Vitreous-china)
Colours / Finishes	WB

Code	AxBxC [mm]	Part	Height [mm]	Weight no.[kg]	€ x 1pc.	€ x 3 pcs.
B40CD054	380x755x925	Toilet assembly	400	40		



Seat and seat cover with front opening, thermosetting material B41DE004



Seat and seat cover with front opening, thermosetting material Soft-close B41DE003



Pneumatic flush battery without button **H52HES01**



Float

H52HLS07







ROSSARI_FLOOR MOUNTED MONOBLOC WC WITH FRONT **OPENING. WALL DRAIN**

Floor mounted monobloc WC with front opening. Wall drain

Material	Sanitary porcelain (Vitreous-china)
Colours / Finishes	WB

Code	AxBxC [mm]	Part	Height [mm]	Weight no.[kg]	€ x 1pc.	€ x 3 pcs.
B40CD055	380x755x925	Assembly	400	40		

Seat and seat cover with front opening, thermosetting material **B41DE004**



Seat and seat cover with front opening, thermosetting material Soft-close B41DE003



Pneumatic flush battery without button H52HES01



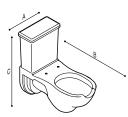
Float

H52HLS07

Safety design 127 More information on www.pontegiulio.com







ROSSARI WALL-MOUNTED MONOBLOC TOILET, WITH FRONT **OPENING, DUAL MODEL_** If the pneumatic control with free position is used, request the items: H52HES01, H52HLS04 and choose the buttons on pages 144/146. For flush on the tank, request the items: H52HES05 and H52HLS04

Material	Sanitary porcelain (Vitreous-china)
Colours / Finishes	WB

Code	AxBxC [mm]	Part	Weight no.[kg]	€ x 1pc.	€ x 3 pcs.
B42CC051	395x790x840	Toilet assembly	38.00		
B42CS051	395x790x820	Toilet-bidet assembly	37.00		
B42CC001	380x790x435	Toilet body	26.1		
B42CS001	380x790x435	Toilet-bidet body	25		
B42CRS02	390x190x400	Tank (1)	12		



Seat and seat cover with front opening, thermosetting material B41DE040



Seat and seat cover with front opening, thermosetting material Soft-close B41DE041



Fixing bracket

B41DDS02



Frame for plasterboard walls

B41DDS17



Float

H52HLS07



Wall drain connector, 235 mm H52HCS02



Pneumatic flush battery without button H52HES01



Flush battery with button (2) H52HES05

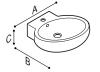
Notes

- (1) Water inlet at bottom.
- (2) This battery is recommended when there is no remote control







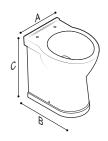


Material	Sanitary porcelain (Vitreous-china)
Colours / Finishes	WB

Code	AxBxC [mm]	€ x 1pc.	€ x 3 pcs.
B43CMS02	545x485x200		







SPACE-SAVING_ FLOOR-MOUNTED TOILET

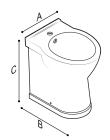
Material	Sanitary porcelain (Vitreous-china)
Colours / Finishes	WB

Code	AxBxC [mm]	€ x 1pc.	€ x 3 pcs.
B43CBS01	373x480x415		



< €





SPACE-SAVING_ FLOOR-MOUNTED BIDET

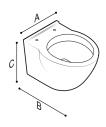
Material Sanitary porcelain (Vitreous-china) Colours / Finishes

Code	AxBxC [mm]	€ x 1pc.	€ x 3 pcs.
B43CISO1	385x485x415		

Safety design 129 More information on www.pontegiulio.com







SPACE-SAVING_WALL-MOUNTED TOILET

Includes fixing kit

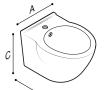
Material	Sanitary porcelain (Vitreous-china)
Colours / Finishes	WB

Code	AxBxC [mm]	€ x 1pc.	€ x 3 pcs.
B43CAS01	370x505x365		



< €





SPACE-SAVING_WALL-MOUNTED BIDET

Includes fixing kit

 Material
 Sanitary porcelain (Vitreous-china)

 Colours / Finishes
 WB

Code	AxBxC [mm]	€ x 1pc.	€ x 3 pcs.
B43CHS01	385x505x285		



Y90SES61





SPACE-SAVING_ FLOOR-MOUNTED MONOBLOC TOILET

Material Sanitary porcelain (Vitreous-china) WB Colours / Finishes

Code	AxBxC [mm]	Part	€ x 1pc.	€ x 3 pcs.
B43CDS51	375x660x855	assembly		
B43CDS01	375x660x415	toilet		
B43CRS01	345x175x440	tank		



Seat with seat cover, thermosetting material B41DEC45



Wall drain connector 235 mm H52HCS02



Wall drain connector 400 mm H52HCS03



Floor drain connector



Wall drain connector

H52HCS13

 90° floor drain connector H52HCS12



Float H52HLS07



Pneumatic flush battery without button H52HES01

H52HCS01



Flush battery with button (1) H52HES05

Notes

(€

(1) This battery is recommended when there is no remote control.

SPACE-SAVING_ FLOOR MOUNTED TOILET





Material Sanitary porcelain (Vitreous-china)

Colours / Finishes

/	

Weight no.[kg]

26.00

€ x 1pc. € x 3 pcs.

Seat with seat cover, thermosetting material B41DEC45



Floor drain connector H52HCS01

Code

B43CBC03



AxBxC [mm]

380x480x500

90° floor drain connector H52HCS12



Wall drain connector

H52HCS13



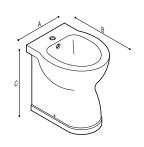
H52HCS03

Wall drain connector 235 mm H52HCS02

Safety design 131 More information on www.pontegiulio.com







SPACE-SAVING_ FLOOR MOUNTED BIDET

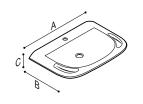
Material	Sanitary porcelain (Vitreous-china)
Colours / Finishes	WB

Code	AxBxC [mm]	Weight no.[kg]	€ x 1pc.	€ x 3 pcs.
B43CICO3	380x480x500	22.00		

(€

SPACE-SAVING_ WASHBASIN WITH FACILITATED GRIP





Material	Composite mineral
Colours / Finishes	WB
Colours / Finishes	VVB

B48CMS01	604x550x102	12		
Code	AxBxC [mm]	Weight no.[kg]	€ x 1pc.	€ x 3 pcs.







Y90SES61

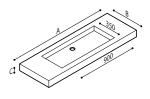
€ x 1pc. € x 3 pcs.











AxBxC [mm]

Code

NOVANTAGRADI CONSOLE SINK

This item does not feature mounting brackets. They must be requested separately. For other colours or specific customisations, contact the Ponte Giulio technical department.

Material	Acrylic stone, Stainless steel
Colours / Finishes	W3

	Printed steel	Frontlow or "nuch o	opon" wachbacin drain	
B46CNM25	1800x500x120	42.00		
B46CNM24	1500x500x120	38.00		
		5 . 5,	•	



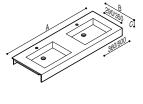
Weight no.[kg]











NOVANTAGRADI WASHBASIN TOP WITH **DOUBLE RECTANGULAR WASHBOWL**

This item does not feature mounting brackets. They must be requested separately. For other colours or specific customisations, contact the Ponte Giulio technical department.

Material	Acrylic stone
Colours / Finishes	W3

Code	AxBxC [mm]	Weight no.[kg]	€ x 1pc.	€ x 3 pcs.
B46TLM48	1500x500x120	32.60		

















Chrome-plated ABS siphon H51HAS07





€ x 1pc. € x 3 pcs. CHROME-PLATED ABS H52HAS24 Acrylic stone H52HAM16

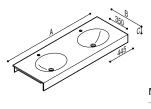
Free-flow or "push open" washbasin drain

More information on www.pontegiulio.com









FORM_WASHBASIN TOP WITH DOUBLE OVAL WASHBOWL

This item does not feature mounting brackets. They must be requested separately. For other colours or specific customisations, contact the Ponte Giulio technical department.

Material	Acrylic stone	
Colours / Finishes	W3	
Colodis/Tillishes		

	Code B46TLM61	AxBxC [mm]		Weigl 30.00	ht no.[kg]		€ x 1pc.	€x	3 pcs.
7	Right side to be glued		Left side to be glued	Ço	Overflow assembly H51HAS06		Painted mountin	ıg bracl	ket
		-	Chrome-plated ABS siphon H51HAS07	•	Free-flow or "push of Cover	ppen" washbasin d Code		1рс.	€ x 3 pcs.





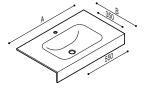
CHROME-PLATED ABS H52HAS24

Acrylic stone H52HAM16









FORM WASHBASIN TOP

This item does not feature mounting brackets. They must be requested separately. For other colours or specific customisations, contact the Ponte Giulio technical department.

Material	Acrylic stone
Colours / Finishes	W3

	"Backsplash" panel	"Backsplash" panel	Right side to be glued	Left side to be glued	"Backsplash" panel
p.450		B46TLM92	1200x550x120	26.00	
A 28		B46TLM90 B46TLM91	900x550x120 1000x550x120	21.30	
		Code	AxBxC [mm]	Weight no.[kg]	€ X 1 pc. € X 3 pcs.





"Backsplash" panel for washbasin top, to be glued Y46TLM23



Y46TLR01



Left side to be glued



"Backsplash" panel for washbasin top, glued **Y46TLM24**

Free-flow or "push open" washbasin drain







H51HAS06

Overflow assembly



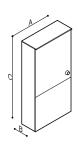
Painted steel mounting bracket B41DCS13



Chrome-plated ABS siphon

More information on www.pontegiulio.com Safety design 135





300_ WC SANITARY MODULE, MODEL 350

WC sanitary module, to be completed with the items indicated among the accessories

Material	HPL
Colours / Finishes	W8

Code	AxBxC [mm]	€ x 1pc.	€ x 3 pcs.
B41EASO5	615x235x1205		



Toilet with front opening, wall-mounted B40CA002



Lacquered wood seat with front opening

B41DE021



Fitting for 400 mm wall flush

H52HCS03



ABS tank

H52HJS03



Thermostatic mixer with lever control

H50GDS05



Shower, flexible hose and support

H51GHS01



Metal shower, flexible hose and hook

H51GHS15



Pneumatic button

H52HGS13





300_ TOILET SANITARY MODULE, WITH ELECTRONIC FLUSH **CONTROL, MODEL 362**

WC sanitary module, to be completed with the items indicated among the accessories

Material HPL W8 Colours / Finishes

Code	AxBxC [mm]	Weight no.[kg]	€ x 1pc.	€ x 3 pcs.
B41EAS10	600x240x1200	14		-



Toilet with front opening, wall-mounted B40CA002



Fixing bracket B41DDS03



Lacquered wood seat



B41DE021



wall flush H52HCS03

Fitting for 400 mm



Electronic tank

H51HHE02



Thermostatic mixer with lever control H50GDS05



Shower, flexible hose and support H51GHS01



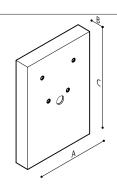
Metal shower, flexible hose and hook H51GHS15

Y90SES61

© Ponte Giulio - Price list 20/2020

Self-bearing structure for washbasin B41DDS26





STANDARD_ WASHBASIN SANITARY MODULE

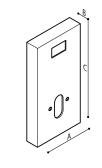
Material Cellulose fibre and plaster Colours / Finishes

Code	AxBxC [mm]	€ x 1pc.	€ x 3 pcs.
R39PLS32	800x130/190x900		









STANDARD_ TOILET SANITARY MODULE

Material Cellulose fibre and plaster Colours / Finishes

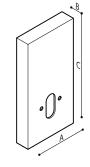
Code	AxBxC [mm]	€ x 1pc.	€ x 3 pcs.
R39PVS21	600x180x1200		











STANDARD_ BIDET SANITARY MODULE

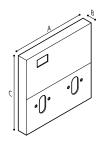
Material Cellulose fibre and plaster Colours / Finishes

Cod	de	AxBxC [mm]	€ x 1pc.	€ x 3 pcs.
R39	PCS01	600x130/180x1200		









STANDARD_ TOILET/BIDET SANITARY MODULE

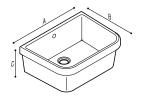
Material Cellulose fibre and plaster
Colours / Finishes

Code R39PZS11	AxBxC [mm] 1200x180x1200	€ x 1pc. € x 3 pcs	
	Self-bearing structure for bidet	Self-bearing structure for toilet	Control plate for flush
	B41DDS24	B41DDS22	H52HGS08



(€

STANDARD_ CLINICAL WASHBASIN



 Material
 Sanitary porcelain (Fire-clay)

 Colours / Finishes
 WB

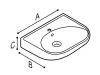
Code	AxBxC [mm]	Weight no.[kg]	€ x 1pc. € x 3 pcs
B41C0S03	610x445x235	9	-

Shelves for channel-type washbasin B41DCS23





STANDARD_ WASHBASIN



Material	Sanitary porcelain (Fire-clay)
Colours / Finishes	WB
Colours / Hillishes	

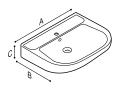
Code	AxBxC [mm]	Weight no.[kg]	€ x 1pc. € x 3 pcs.
B41C0S05	420x270x170	9	

Fixing dowels kit





STANDARD_ WASHBASIN



Material	Sanitary porcelain (Fire-clay)
Colours / Finishes	WB

Code	AxBxC [mm]	Weight no.[kg]	€ x 1pc.	€ x 3 pcs.
B41COS06	505x395x180	9		

Fixing dowels kit

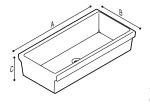


Y90SES42





STANDARD_ CHANNEL-TYPE WASHBASIN



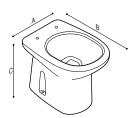
Material	Sanitary porcelain (Fire-clay)
Colours / Finishes	WB
Colours / Tillistics	

Code	AxBxC [mm]	Weight no.[kg]	€ x 1pc.	€ x 3 pcs.
B41COS01	900x450x200	28		-
B41C0S02	1200x450x200	37		-

Shelves for channel-type washbasin B41DCS23







STANDARD_ FLOOR-MOUNTED TOILET-BIDET

For the tanks that can be combined with this item, see page xx. For item availability, request order confirmation

Material Sanitary porcelain (Fire-clay) Colours / Finishes

Code	AxBxC [mm]	Flush	Weight no.[kg]	€ x 1pc.	€ x 3 pcs.
B41CGS03	370x565x400	Floor	18.50		
B41CGS04	370x610x400	Wall	18.50		

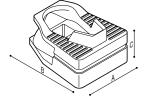


Seat with seat cover, made of lacquered wood B41DECO4

(€



STANDARD_SQUAT TOILET



Material	Sanitary porcelain (Fire-clay)
Colours / Finishes	WB

Code	AxBxC [mm]	Weight no.[kg]	€ x 1pc.	€ x 3 pcs.
B41CQS01	345x295x450	30		

(€



STANDARD_RECESSED SQUAT TOILET



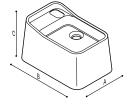
Material Sanitary porcelain (Fire-clay) Colours / Finishes

Code	AxBxC [mm]	Weight no.[kg]	€ x 1pc.	€ x 3 pcs.
B41CQS02	515x600x205	14		

< €



STANDARD_FOOT BATH



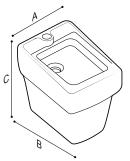
Material Sanitary porcelain (Fire-clay)

Colours / Finishes

Code	AxBxC [mm]	Weight no.[kg]	€ x 1pc.	€ x 3 pcs.
B44CQS02	405x617x305	17		







STANDARD_DISPOSAL UNIT

Material Sanitary porcelain (Fire-clay) Colours / Finishes

Code	AxBxC [mm]	Weight no.[kg]	€ x 1pc.	€ x 3 pcs.
B41CQC01	435x500x510	23		



Grid for cleaner sink

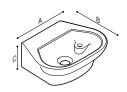
H51GKS01

Flow meter with external button H51GCS04

(€

STANDARD_DRINKING FOUNTAIN





Material	Sanitary porcelain (Fire-clay)
Colours / Finishes	WB

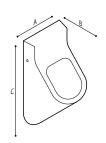
Code	AxBxC [mm]	Weight no.[kg]	€ x 1pc.	€ x 3 pcs.
B44CQS12	410x320x140	7.22		



Tap with instantaneous closing button H51GCS12







STANDARD_URINAL

Please note that this item requires a built-in tap.

Material Sanitary porcelain (Fire-clay)

Colours / Finishes

Code	AxBxC [mm]	Weight no.[kg]	€ x 1pc.	€ x 3 pcs.
B41CQS05	300x300x665	13		



(1) The installation of the item requires purchasing code H51HAS15



Installation kit for urinal H51HAS15



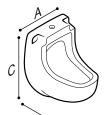
Installation kit for electronic tap Y51GIS01



Touch-free built-in electonic tap (1) H51GAE09







STANDARD_URINAL

Material	Sanitary porcelain (Fire-clay)
Colours / Finishes	WB

Code	AxBxC [mm]	Weight no.[kg]	€ x 1pc. € x 3 pcs.
B41CQS03	330x375x430		
		External electronic tap for touch-free urinal	Tap with button
		H51GAE07	H51GCS03







STANDARD_ ACRYLIC STONE PARTITION FOR URINAL

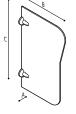
Material Acrylic stone, Aluminium, Polyamide Colours / Finishes

Code	AxBxC [mm]	Weight no.[kg]	€ x 1pc. € x 3 pcs.
B41EEM03	72x500x800	8.0	
B41EEM04	72x500x1200	12.5	

4.5



STANDARD_ HPL PARTITION FOR URINAL

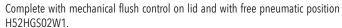


Material Acrylic stone, Aluminium, Polyamide Colours / Finishes

Code	AxBxC [mm]	Weight no.[kg]	€ x 1pc.	€ x 3 pcs.
B41EES03	72x500x800	6.10		
B41EES04	72x500x1200			







H52HGS02W1.

Material ABS

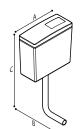
Colours / Finishes

Code	AxBxC [mm]	Weight no.[kg]	€ x 1pc.	€ x 3 pcs.
H52HJS02	440x285x753	3.82		

STANDARD_EXTERNAL TANK WITH BUTTON

(€





STANDARD_COMPLETE EXTERNAL TANK

To be completed with flush buttons page 144/145.

Material ABS

Colours / Finishes

Code	AxBxC [mm]	Weight no.[kg]	€ x 1pc.	€ x 3 pcs.
H52HJS03	440x285x753	3.82		

(€





Complete with blind plate and pneumatic control to be built-in in free position $\mbox{\sc H52HGS02W1}.$

Material

Polypropylene, ABS

Colours / Finishes

Code	AxBxC [mm]	Weight no.[kg]	€ x 1pc.	€ x 3 pcs.
H52HHS01	485x80x530	3.70		

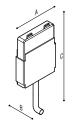
More information on www.pontegiulio.com

Safety design 143









Material Polypropylene, ABS

Colours / Finishes

Code	AxBxC [mm]	Weight no.[kg]	€ x 1pc.	€ x 3 pcs.
H52HHS02	419x125x938	3.70		



Dual control drain plate

Connection sleeve

H52HCS04



STANDARD_ EXTERNAL FLOOR/WALL FLUSH BUTTON

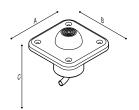


Material Stainless steel Colours / Finishes

Code	AxBxC [mm]	Weight no.[kg]	€ x 1pc. € x 3 pcs.
H52HGS11	110x86x176	0.20	

STANDARD RECESSED FLOOR FLUSH BUTTON





Material Stainless steel Colours / Finishes

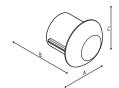
Code	AxBxC [mm]	Weight no.[kg]	€ x 1pc. € x 3 pcs.
H52HGS12	120x120x98	0.15	

Y90SES61

© Ponte Giulio - Price list 20/2020

STANDARD_FREE POSITIONING, RECESSED FLUSH BUTTON FOR WALL INSTALLATION



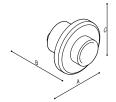


Material	ABS
Colours / Finishes	C1 W1

Code	AxBxC [mm]		Weight no.[kg]	€ x 1pc.	€ x 3 pcs.
H52HGS02W1	91x85x91	White finish	0.15		
H52HGS02C1	91x85x91	Chrome finish	0.15		

STANDARD_FREE POSITIONING, RECESSED, FACILITATED OPERATION FLUSH BUTTON FOR WALL INSTALLATION



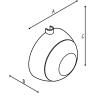


Material	ABS
Colours / Finishes	W1

Code	AxBxC [mm]	Weight no.[kg]	€ x 1pc. € x 3 pcs.
H52HGS06	100x115x100	0.15	

STANDARD_FREE POSITIONING, EXTERNAL FLUSH BUTTON FOR WALL INSTALLATION





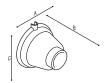
Material	ABS
Colours / Finishes	C1 W1

Code	AxBxC [mm]		Weight no.[kg]	€ x 1pc.	€ x 3 pcs.
H52HGS01W1	110x61x118	White finish	0.25		
H52HGS01C1	110x61x118	Chrome finish	0.25		

More information on www.pontegiulio.com Safety design 145

STANDARD_FREE POSITIONING, EXTERNAL, FACILITATED OPERATION FLUSH BUTTON FOR WALL INSTALLATION

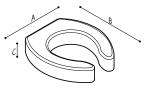




Material	ABS
Colours / Finishes	C1 W1

Code	AxBxC [mm]	Weight no.[kg]	€ x 1pc.	€ x 3 pcs.
H52HGS07	110x88x110	0.20		





STANDARD RAISED TOILET SEAT WITH FRONT OPENING

Can be installed on toilets featuring a distance between the seat fixing holes from 13.5 to 21 cm.



Colours / Finishes

Code	AxBxC [mm]	Weight no.[kg]	€ x 1pc.	€ x 3 pcs.
B41DE012	375x425x100	2.00		









Can be installed on toilets featuring a distance between the seat fixing holes from 13.5 to $21\,\mathrm{cm}$.



Material	Antibacterial ABS
----------	-------------------

Colours / Finishes

Code	AxBxC [mm]	Weight no.[kg]	€ x 1pc.	€ x 3 pcs.
B41DE024	375x443x128	3.00		





STANDARD_RAISED TOILET SEAT WITH FRONT OPENING

Can be installed on toilets featuring a distance between the seat fixing holes from 13.5 to 21 cm.





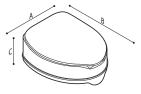
Colours / Finishes

Code	AxBxC [mm]	Weight no.[kg]	€ x 1pc.	€ x 3 pcs.
B41DE032	395/455x398x150	0.95		





STANDARD_RAISED TOILET SEAT WITH SEAT COVER, WITH **FRONT OPENING**



Material Polypropylene Colours / Finishes

Code	AxBxC [mm]	Weight no.[kg]	€ x 1pc.	€ x 3 pcs.
B41DE033	395/455x416x180	1.20		

Safety design 147 More information on www.pontegiulio.com



Shower Shower trays, enclosures and accessories

Depending on the context in which it is installed, the shower must meet specific requirements; in a professional environment, such as in hotels, the aspects that need to be considered are practicality, maintenance costs and functionality. In the context of assistance and care, in places like nursing homes or hospitals, the shower area must have other characteristics. Here at Ponte Giulio we are aware of all of this, therefore we have selected fibreglass, porcelain and acrylic stone shower bases. We has specifically designed high, low, acrylic or glass shower cubicles, but also shower curtain rods which allow for every possible configuration. Last but not least, we offer curtain arms to be attached to the wall or to be placed directly on a wall support.

More information on www.pontegiulio.com

SHOWER TRAYS

400 LINE



P.152 Level access shower tray



P.152
Level access shower tray with horizontal drain



P.153
Shower tray with removable corner



P.153
Fire clay shower tray

PRESTIGIO+ LINE



P.154
Fire clay shower tray

TUBOCOLOR LINE

SHOWER CURTAIN RODS AND SHOWER CURTAIN ARMS

.....

TUBOCOLOR LINE

P.157 Straight shower curtain rod



STAINLESS STEEL WITH

SATIN FINISH LINE

P.160 Straight shower curtain



POLISHED STAINLESS STEEL LINE

P.161
Straight shower curtain rod



P.164
Straight shower curtain rod



Folding splash guard bar



P.158 L-shaped shower curtain rod



P.160 L-shaped shower curtain rad



P.162 L-shaped shower curtain rod



P.165 L-shaped shower curtain rod



L-shaped folding splash guard arm



P.159
U-shaped shower curtain rod



P.161 U-shaped shower curtain rod



P.163 U-shaped shower curtain rod



P.166
U-shaped shower curtain rod



P.168
Removable splash guard arm

SHOWER CUBICLE

400 LINE

P.169
Shower enclosure for corner with three doors

STANDARD LINE



P.170 Shower enclosure for corner with liftable doors

SPACE-SAVING LINE



P.170
Shower enclosure for corner with accordion doors



P.171
U-shaped shower
enclosure with folding
doors

CARA LINE



P.172
Shower enclosure for 1905 ES61 corner with folding door © Ponte Giulio Price list 20/2020

SPACE-SAVING LINE

SLIM LINE



P.154 Fire clay shower tray with reduced dimension



P.155 Square resin-stone shower tray



P.155 Rectangular resin-stone shower tray



P.156 Semicircular resin-stone shower tray



P.156 Asymmetrical, semicircular resin-stone shower tray

URBAN PEOPLE LINE



P.168 Folding splash guard arm



P.169 Removable splash guard arm



P.172 Square shower enclosure for corner with folding doors

More information on www.pontegiulio.com



P.172 Split door

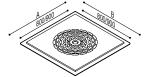


P.173 Folding door



P.173 Saloon door

(€



400 LEVEL ACCESS SHOWER TRAY, MODEL 420

The measurement indicated must be increased by about 10 cm for the perimeter

Material	Fibreglass
Colours / Finishes	WT

Code	AxBxC [mm]	Weight no.[kg]	€ x 1pc.	€ x 3 pcs.
B40CPS02	800x800x15	3		
B40CPS01	900x900x15	5		

Lowered siphon drain







400 LEVEL ACCESS SHOWER TRAY WITH HORIZONTAL DRAIN, **MODEL 430**

The measurement indicated must be increased by about 10 cm for the perimeter


Material	Fibreglass
Colours / Finishes	WT

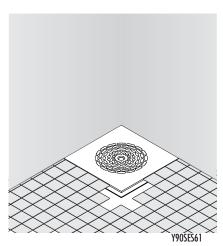
Code	AxBxC [mm]	Weight no.[kg]	€ x 1pc.	€ x 3 pcs.
B40CPS05	900x900x95	3		

Lowered siphon drain



The level access fibreglass shower tray B40CPS01/02, features to be installed flush with the floor, features a perimeter edge which extends for about 10 cm with respect to the actual base. This edge is useful for installation because, left under the finished floor plane, it ensures better anchoring and reduces the risk of infiltrations.





© Ponte Giulio - Price list 20/202



400_SHOWER TRAY WITH REMOVABLE CORNER, MODEL 440

The measurement indicated must be increased by about 10 cm for the perimeter flange





Material Fibreglass
Colours / Finishes

Code	AxBxC [mm]	Weight no.[kg]	€ x 1pc.	€ x 3 pcs.
B40CPS07	900x900x85	11		

Lowered siphon drain

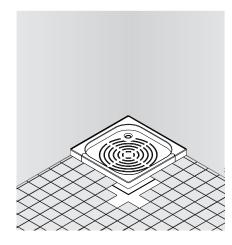





The level access fibreglass shower tray B40CPS07 - to be installed flush with the floor, features a perimeter edge which extends for about 10 cm with respect to the actual base.

This edge is useful for installation because, left under the finished floor plane, it ensures better anchoring and reduces the risk of infiltrations.

The feature that makes this product unique is the removable corner.



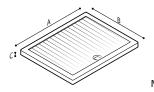




400 LEVEL ACCESS SHOWER TRAY, MODEL 400

For the shower cubicle, see pages 169-173 and 303-308 of this document.





Material	Sanitary porcelain (Fire-clay)
Colours / Finishes	WT

Code	AxBxC [mm]	Weight no.[kg]	€ x 1pc. € x 3 pcs.
B40CPS08	1000x800x63	39	

Drain

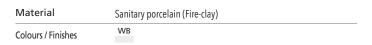


SHOWER TRAYS, ENCLOSURES AND ACCESSORIES



400_LEVEL ACCESS SHOWER TRAY, MODEL 400

For the shower cubicle, see pages 169-173 and 303-308 of this document.



Code	AxBxC [mm]	Weight no.[kg]	€ x 1pc.	€ x 3 pcs.
B42CPS03	800x800x65	29		
B42CPS02	900x900x65	36		

Drain

-

H52HAS12





SPACE-SAVING_SHOWER TRAY

For the shower cubicle, see page 170 of this document



Material	Sanitary porcelain (Fire-clay)
Colours / Finishes	WB

Code	AxBxC [mm]	Weight no.[kg]	€ x 1pc.	€ x 3 pcs.
B41CPS01	800x600x96	27		
B41CPS02	800x650x98	28		

Lowered siphon drain

-

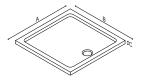
H52HAS03

Y90SES61









SLIM_SQUARE SHOWER TRAY

Tray made of a resin-bonded natural stone composite with a non-slip surface, complete with drain siphon with filter.

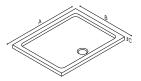
For the shower cubicle, see pages 169-173 and 303-308 of this document.

Material	Resin stone, Acrylic ABS			
Colours / Finishes	WB			

Code	AxBxC [mm]	€ x 1pc	. € x 3 pcs.
B48CPS01	800x800x40		
B48CPS02	900x900x40		
B48CPS03	1000x1000x40		







SLIM_RECTANGULAR SHOWER TRAY

Tray made of a resin-bonded natural stone composite with a non-slip surface, complete with drain siphon with filter.

For the shower cubicle, see pages 169-173 and 303-308 of this document.



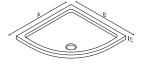
Material	Resin stone, Acrylic ABS
Colours / Finishes	WB

Code	AxBxC [mm]	€ x 1pc.	€ x 3 pcs.
B48CPS04	1000x800x40		
B48CPS05	1000x900x40		
B48CPS06	1100x800x40		
B48CPS07	1100x900x40		
B48CPS08	1200x700x40		
B48CPS09	1200x800x40		
B48CPS10	1200x900x40		
B48CPS11	1400x700x40		
B48CPS12	1400x800x40		
B48CPS13	1400x900x40		

More information on www.pontegiulio.com Safety design 155







SLIM SEMICIRCULAR SHOWER TRAY

Tray made of a resin-bonded natural stone composite with a non-slip surface, complete with drain siphon with filter.

For the shower cubicle, see pages 169-173 and 303-308 of this document.

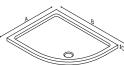


Material	Resin stone, Acrylic ABS
Colours / Finishes	WB

Code	AxBxC [mm]	€ х 1рс.	€ x 3 pcs.
B48CVS01	800x800x40		
B48CVS02	900x900x40		
B48CVS03	1000x1000x40		







SLIM_ASYMMETRICAL, SEMICIRCULAR SHOWER TRAY

Tray made of a resin-bonded natural stone composite with a non-slip surface, complete with drain siphon with filter.

For the shower cubicle, see pages 169-173 and 303-308 of this document.




Material	Resin stone, Acrylic ABS
Colours / Finishes	WB



Code	AxBxC [mm]		€ x 1pc.	€ x 3 pcs.
B48CVL01	1000x800x40	LH		
B48CVR01	1000x800x40	RH		
B48CVL02	1000x900x40	LH		
B48CVR02	1000x900x40	RH		
B48CVL03	1200x800x40	LH		
B48CVR03	1200x800x40	RH		
B48CVL04	1200x900x40	LH		
B48CVR04	1200x900x40	RH		



The slim shower tray is made of synthetic stone, a versatile and durable material, mainly composed of natural minerals mixed with acrylic resins. The surface is covered with a layer of acrylic ABS, with a polished finish and non-slip treatment, strong and easy to clean. The profile of the base has a total height of 40 millimetres, including drain hole









TUBOCOLOR_ STRAIGHT COATED ALUMINIUM SHOWER **CURTAIN ROD**

Please note that the length of the curtain must be greater than that of the chosen curtain rod.

Material	Polyamide, Aluminium									
Colours / Finishes	B1	В2	D1	D2	D4	G1	G2	I1	12	
	P4	R1	R7	W1	Y1	Y3				

Code	AxBxC [mm]	Weight no.[kg]	Rings	€ x 1pc.	€ x 3 pcs.
G01JRS01xx	08x08x008	1.16	10		
G01JRS02xx	900x80x80	1.30	10		
G01JRS03xx	1000x80x80	1.40	12		
G01JRS04xx	1100x80x80	1.47	12		
G01JRS05xx	1200x80x80	1.57	14		



Polyester shower curtain

Size	Code	1 pc [€]
1200x2000 mm	C53FFT02	
1800x2000 mm	C53FFT03	
2400x2000 mm	C53FFT04	










TUBOCOLOR_ L-SHAPED COATED ALUMINIUM SHOWER **CURTAIN ROD**

Please note that the length of the curtain must be greater than that of the chosen curtain rod.



Code	AxBxC [mm]	A1xB1 [mm]	Weight no.[kg]	Rings	€ x 1pc.	€ x 3 pcs.
G01JRS10xx	790x940x80	750x900	2.00	18		
G01JRS11xx	840x840x80	800x800	1.82	16		
G01JRS12xx	940x940x80	900x900	2.00	18		
G01JRS13xx	1040x1040x80	1000x1000	2.17	20		
G01JRS14xx	1240x1240x80	1200x1200	2.54	25		
G01JRS15xx	1540x1540x80	1500x1500	3.00	30		





Polyester shower curtain

1 pc [€] Size Code 1200x2000 mm C53FFT02 1800x2000 mm C53FFT03 2400x2000 mm C53FFT04



Ceiling support for curtain rod

Size	Code	1 pc [€]
400 mm	G01JTS10xx	
500 mm	G01JTS11xx	
600mm	G01JTS12xx	
1000mm	G01JTS13xx	





Y88SDS68



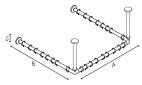
Joint with 180° articulated connection C91DFS01



Controlled release joint, 35 kg. Y88JNS17







TUBOCOLOR_ U-SHAPED COATED ALUMINIUM SHOWER CURTAIN ROD

Please note that the length of the curtain must be greater than that of the chosen curtain rod.

Material	Polyai	nide,	Alumin	ium							
Colours / Finishes	B1	В2	D1	D2	D4	G1	G2	I1	12	P4	
	R1	R7	W1	Y1	Y3						

Code	AxBxC [mm]	A1 [mm]	Weight no.[kg]	Rings	€ x 1pc.	€ x 3 pcs.
G01JRS20xx	08x008x088	800	2.90	20		
G01JRS25xx	980x650x80	900	2.77	25		
G01JRS21xx	980x900x80	900	3.20	30		
G01JRS22xx	1080x1000x80	1000	3.40	30		
G01JRS23xx	1280x1200x80	1200	3.83	35		
G01JRS24xx	1580x1500x80	1500	4.50	45		





Polyester shower curtain

Size	Code	1 pc [€]
1200x2000 mm	C53FFT02	
1800x2000 mm	C53FFT03	
2400x2000 mm	C53FFT04	



Size Code 1 pc [€] 400 mm G01JTS10xx 500 mm G01JTS11xx 600mm G01JTS12xx 1000mm G01JTS13xx

Joint for curtain rod



Y88SDS68



Joint with 180° articulated connection **C91DFS01**

Ceiling support for curtain rod



Controlled release joint, 35 kg. **Y88JNS17**







STAINLESS STEEL WITH SATIN FINISH_STRAIGHT SHOWER CURTAIN ROD, STAINLESS STEEL WITH SATIN FINISH

Please note that the length of the curtain must be greater than that of the chosen curtain rod.

Material	Stainless steel
Colours / Finishes	N1

Code	AxBxC [mm]	Weight no.[kg]	Rings	€ x 1pc.	€ x 3 pcs.
G55JRS01	800x79x79	1.23	10		
G55JRS02	900x79x79	1.33	10		
G55JRS03	1000x79x79	1.46	12		
G55JRS04	1100x79x79	1.57	12		
G55JRS05	1200x79x79	1.70	14		
G55JRS06	1300x79x79	1.82	15		-









STAINLESS STEEL WITH SATIN FINISH_ L-SHAPED SHOWER CURTAIN ROD, STAINLESS STEEL WITH SATIN FINISH

Polyester shower curtain

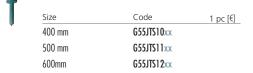
Please note that the length of the curtain must be greater than that of the chosen curtain rod.

Material	Stainless steel
Colours / Finishes	N1

Code	AxBxC [mm]	A1xB1 [mm]	Weight no.[kg]	Rings	€ x 1pc.	€ x 3 pcs.
G55JRS10	789x939x79	750x900	2.40	18		
G55JRS11	839x839x79	800x800	2.33	18		
G55JRS12	939x939x79	900x900	2.56	16		
G55JRS13	1039x1039x79	1000x1000	2.80	20		
G55JRS14	1239x1239x79	1200x1200	3.30	25		
G55JRS15	1539x1539x79	1500x1500	3.98	30		



Ceiling support for curtain rod



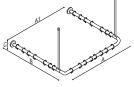


Size	Code		1 pc [€]
1200x2000 mm	C53FFT02		
1800x2000 mm	C53FFT03		
2400x2000 mm	C53FFT04	Y90SES61	

© Ponte Giulio - Price list 20/2020







STAINLESS STEEL WITH SATIN FINISH_ U-SHAPED SHOWER **CURTAIN ROD, STAINLESS STEEL WITH SATIN FINISH**

Please note that the length of the curtain must be greater than that of the chosen curtain rod.

Material	Stainless steel
Colours / Finishes	N1

Code	AxBxC [mm]	A1 [mm]	Weight no.[kg]	Rings	€ x 1pc.	€ x 3 pcs.
G55JRS25	650x978x650	900	3.11	20		
G55JRS20	800x878x800	800	3.38	25		
G55JRS21	900x978x900	900	3.76	30		
G55JRS22	1000x1078x1000	1000	4.10	30		
G55JRS23	1200x1278x1200	1200	4.77	35		
G55JRS24	1500x1578x1500	1500	5.85	45		



Ceiling support for curtain rod





Polyester shower curtain

Size	Code	1 pc [€]
1200x2000 mm	C53FFT02	
1800x2000 mm	C53FFT03	
2400x2000 mm	C53FFT04	







POLISHED STAINLESS STEEL_ STRAIGHT SHOWER CURTAIN **ROD, POLISHED STAINLESS STEEL**

Please note that the length of the curtain must be greater than that of the chosen curtain rod.

Material	Stainless steel
Colours / Finishes	N2

Code	AxBxC [mm]	Weight no.[kg]	Rings	€ x 1pc.	€ x 3 pcs.
G29JRS01	800x80x80	1.30	10		
G29JRS02	900x80x80	1.40	10		
G29JRS03	1000x80x80	1.50	12		
G29JRS04	1100x80x80	1.60	12		
G29JRS05	1200x80x80	1.75	14		
G291RS06	1300v80v80	1 90	15		





Size	Code	1 pc [€]
1200x2000 mm	C53FFT02	
1800x2000 mm	C53FFT03	
2400x2000 mm	C53FFT04	

Safety design 161 More information on www.pontegiulio.com







POLISHED STAINLESS STEEL_ L-SHAPED SHOWER CURTAIN **ROD, POLISHED STAINLESS STEEL**

Please note that the length of the curtain must be greater than that of the chosen curtain rod.

Material	Stainless steel
Colours / Finishes	N2



Code	AxBxC [mm]	A1xB1 [mm]	Weight no.[kg]	Rings	€ x 1pc.	€ x 3 pcs.
G29JRS10	790x940x80	750x900	2.50	18		
G29JRS11	840x840x80	800x800	2.45	16		
G29JRS12	940x940x80	900x900	2.60	18		
G29JRS13	1040x1040x80	1000x1000	2.90	20		
G29JRS14	1240x1240x80	1200x1200	3.40	25		
G29JRS15	1540x1540x80	1500x1500	4.10	30		



Ceiling support for curtain rod



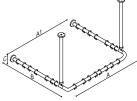


Polyester shower curtain

Size	Code	1 pc [€]
1200x2000 mm	C53FFT02	
1800x2000 mm	C53FFT03	
2400x2000 mm	C53FFT04	







POLISHED STAINLESS STEEL_ U-SHAPED SHOWER CURTAIN

ROD, POLISHED STAINLESS STEEL Please note that the length of the curtain must be greater than that of the chosen curtain rod.

Material	Stainless steel
Colours / Finishes	N2

Code	AxBxC [mm]	A1 [mm]	Weight no.[kg]	Rings	€ x 1pc.	€ x 3 pcs.
G29JRS25	980x650x80	900	3.30	20		
G29JRS20	08x008x088	800	3.50	25		
G29JRS21	980x900x80	900	3.90	30		
G29JRS22	1080x1000x80	1000	4.30	30		
G29JRS23	1280x1200x80	1200	5.10	35		
G29JRS24	1580x1500x80	1500	6.00	45		

Ceiling support for curtain rod



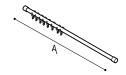


Polyester shower curtain

Size	Code	1 pc [€]
1200x2000 mm	C53FFT02	
1800x2000 mm	C53FFT03	
2400x2000 mm	C53FFT04	

More information on www.pontegiulio.com Safety design 163 





PRESTIGIO+_ STRAIGHT STAINLESS STEEL SHOWER CURTAIN **ROD Ø 26.9**

Please note that the length of the curtain must be greater than that of the chosen curtain rod.

Material	Stainl	ess ste	el								
Colours / Finishes	DC	D8	G4	PA	R6	T4	T6	Y5	W2	N1	N2

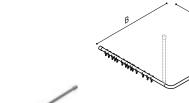
Code	AxBxC [mm]	Weight no.[kg]	Rings [pc.]	€ x 1pc.	€ x 3 pcs.
Epoxy-polyeste	er powder finish (DC, D8, C	64, PA, R6, T4, T6, Y5, W2			
G18UJS01xx	900x33.7x33.7		10		
G18UJS02xx	1000x33.7x33.7		12		
G18UJS03xx	1100x33.7x33.7		12		
G18UJS04xx	1200x33.7x33.7		14		
G18UJS05xx	1300x33.7x33.7		15		
G18UJS06xx	1400x33.7x33.7		16		
G18UJS07xx	1500x33.7x33.7		16		
G18UJS08xx	1600x33.7x33.7		17		
G18UJS09xx	1700x33.7x33.7		18		
G18UJS10xx	1800x33.7x33.7		20		
Satin finish (N	1)				
G18UJS01N1	900x33.7x33.7		10		
G18UJSO2N1	1000x33.7x33.7		12		
G18UJSO3N1	1100x33.7x33.7		12		
G18UJS04N1	1200x33.7x33.7		15		
G18UJS05N1	1300x33.7x33.7		17		
G18UJS06N1	1400x33.7x33.7		16		
G18UJS07N1	1500x33.7x33.7		16		
G18UJS08N1	1600x33.7x33.7		17		
G18UJS09N1	1700x33.7x33.7		18		
G18UJS10N1	1800x33.7x33.7		20		
Polished finish	(N2)				
G18UJS01N2	900x33.7x33.7		10		
G18UJS02N2	1000x33.7x33.7		12		
G18UJS03N2	1100x33.7x33.7		12		
G18UJS04N2	1200x33.7x33.7		15		
G18UJS05N2	1300x33.7x33.7		17		
G18UJS06N2	1400x33.7x33.7		16		
G18UJS07N2	1500x33.7x33.7		16		
G18UJS08N2	1600x33.7x33.7		17		
G18UJS09N2	1700x33.7x33.7		18		
G18UJS10N2	1800x33.7x33.7		20		



Polyester shower curtain

Size	Code	1 pc [€]
1200x2000 mm	C53FFT02	
1800x2000 mm	C53FFT03 Y90SES6	
2400x2000 mm	©5374104ulio - Price	list 20/2020






PRESTIGIO+_ L-SHAPED STAINLESS STEEL SHOWER CURTAIN **ROD Ø 26.9**

Please note that the length of the curtain must be greater than that of the chosen curtain rod.

Material	Stainl	ess ste	el								
	DC	D8	G4	PA	R6	T4	T6	Y5	W2	N1	
Colours / Finishes	N2										

Code	AxBxC [mm]		Weight no.[kg]	Rings [pc.]	€ x 1pc.	€ x 3 pcs.
Epoxy-polyester	powder finish (DC, I	D8, G4, PA, R6	5, T4, T6, Y5, W2)			
G18UJS11xx	900x900x33.7			18		
G18UJS12xx	1000x1000x33.7			22		
G18UJS13xx	1100x1100x33.7			26		
G18UJS14xx	1200x1200x33.7			30		
G18UJS15xx	1300x1300x33.7			34		
G18UJS16xx	1400x1400x33.7			38		
G18UJS17xx	1500x1500x33.7			38		
Satin finish (N1)						
G18UJS11N1	900x900x33.7			18		
G18UJS12N1	1000x1000x33.7			22		
G18UJS13N1	1100x1100x33.7			26		
G18UJS14N1	1200x1200x33.7			30		
G18UJS15N1	1300x1300x33.7			34		
G18UJS16N1	1400x1400x33.7			38		
G18UJS17N1	1500x1500x33.7			38		
Polished finish (N2)					
G18UJS11N2	900x900x33.7			18		
G18UJS12N2	1000x1000x33.7			22		
G18UJS13N2	1100x1100x33.7			26		
G18UJS14N2	1200x1200x33.7			30		
G18UJS15N2	1300x1300x33.7			34		
G18UJS16N2	1400x1400x33.7			38		
G18UJS17N2	1500x1500x33.7			38		

C -: :	support for		
t eilina	SHIDDOLL TO	. CHUMAIN	ror





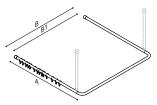
Polyester shower curtain

Size	Code	1 pc [€]
1200x2000 mm	C53FFT02	
1800x2000 mm	C53FFT03	
2400x2000 mm	C53FFT04	

More information on www.pontegiulio.com Safety design 165







PRESTIGIO+_ U-SHAPED STAINLESS STEEL SHOWER CURTAIN ROD Ø 26.9

Please note that the length of the curtain must be greater than that of the chosen curtain rod.

Material	Stainl	Stainless steel								
	DC	D8	G4	PA	R6	T4	T6	Y5	W2	N1
Colours / Finishes	N2									

Code	AxBxC [mm]	B1	Weight no.[kg]	Rings [pc.]	€ x 1pc.	€ x 3 pcs.
Epoxy-polyeste	r powder finish (DC	D8, G4, PA,	R6, T4, T6, Y5, W2)		
G18UJS22xx	1000x1000x33.7	966.3		30		
G18UJS23xx	1200x1200x33.7	1166.3		35		
G18UJS24xx	1500x1500x33.7	1466.3		45		
Satin finish (N1)					
G18UJS22N1	1000x1000x33.7	966.3		30		
G18UJS23N1	1200x1200x33.7	1166.3		35		
G18UJS24N1	1500x1500x33.7	1466.3		45		
Polished finish	(N2)					
G18UJS22N2	1000x1000x33.7	966.3		30		
G18UJS23N2	1200x1200x33.7	1166.3		35		
G18UJS24N2	1500x1500x33.7	1466.3		45		

Ceiling support for curtain rod

Size	Code	XX	N1	N2
400 mm	G18UTS01			
500 mm	G18UTS02			
600mm	G18UTS03			
1000mm	G18UTS04			

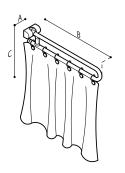


Polyester shower curtain

Size	Code	1 pc [€]
1200x2000 mm	C53FFT02	
1800x2000 mm	C53FFT03	
2400x2000 mm	C53FFT04	







TUBOCOLOR_ FOLDING SPLASH GUARD BAR

In accordance with standard UNI EN 12182

Material	Polyamide, Aluminium									
Colours / Finishes	B1	B2	D1	D2	D4	G1	G2	I1	12	P4
Colours / Finishes	R1	R7	W1	Y1	Y3					

Code	AxBxC [mm]	Weight no.[kg]	Rings [pc.]	€ x 1pc.	€ x 3 pcs.
G01JCS23xx	135x900x167	4.2			



SHOWER TRAYS, ENCLOSURES AND ACCESSORIES

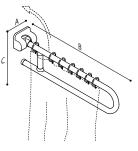






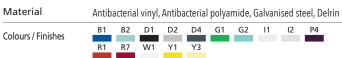






TUBOCOLOR_ FOLDING SPLASH GUARD BAR

In accordance with standard UNI EN 12182



Code	AxBxC [mm]	Capacity [kg]	Weight no.[kg]	Rings [pc.]	€ x 1pc.	€ x 3 pcs.
G40JCS23xx	135x900x202		4.2	6		

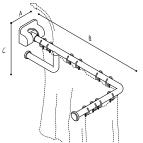




Polyester curtain 860x820 mm C53FFT01

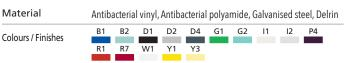






TUBOCOLOR_ L-SHAPED FOLDING SPLASH GUARD ARM

The arm can hold a vertical load equal to 40 kg.



RH	Code	AxBxC [mm]	Capacity [kg]	Weight no.[kg]	Rings [pc.]	€ x 1pc.	€ x 3 pcs.
&	G40JCR43xx	458x790x238	45	3.45	9		-
LH %	G40JCL43xx	458x790x238	45	3.45	9		-

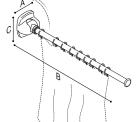












URBANPEOPLE FOLDING AND REMOVABLE SPLASH GUARD ARM

Splash guard arm can hold a vertical load equal to 30 kg.

Material	Antiba	acteria	l polya	mide,	Alumii	nium, [Delrin				
Colours / Finishes	В1	B2	D1	D2	D4	G1	G2	I1	12	P4	
	R1	R7	W1	Y1	Y3						

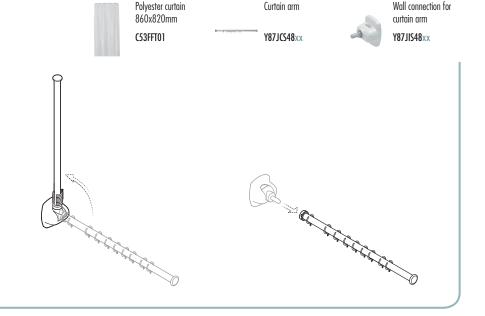
Code	AxBxC [mm]	Capacity [kg]	Weight no.[kg]	Rings [pc.]	€ x 1pc.	€ x 3 pcs.
G27JCS48xx	110x800x131	30	2.8	9		





Splash guard arm Wall connection for splash guard arm. The splash guard arm G27JCS48, offers the advantage of allowing for the arm itself to be removed; in this way, the arm can be used in different rooms of the same building.

The advantage of this feature is that the plate system can be installed in each shower area and the arm can be used only when necessary.

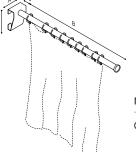












URBANPEOPLE_ REMOVABLE SPLASH GUARD ARM

Suitable fro grab bars with a depth of 83 mm.

Material Antibacterial vinyl, Antibacterial polyamide, Galvanised steel, Delrin D1 D4 G1 R1 R2 D2 G2 Colours / Finishes W1 Υ3 R7 Y1

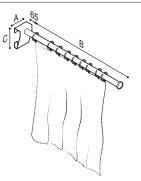
Code	AxBxC [mm]	Capacity [kg]	Weight no.[kg]	Rings [pc.]	€ x 1pc.	€ x 3 pcs.
G27JCS80xx	100x850x148		0.80	9		











TUBOCOLOR_REMOVABLE SPLASH GUARD ARM

Suitable for grab bars with a depth of 100 mm

Material	Antiba	cterial	vinyl,	Antiba	cterial	polyar	nide, (alvan	ised st	eel, Del	rin
Colours / Finishes	B1	B2	D1		D4		G2		12	P4	
	R1	R7	W1	Y1	Y3						

Code	AxBxC [mm]	Capacity [kg]	Weight no.[kg]	Rings [pc.]	€ x 1pc.	€ x 3 pcs.
G40JCS80xx	100x850x148		0.80	9		

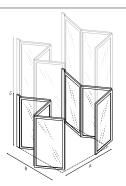












400_SHOWER ENCLOSURE FOR CORNER WITH THREE DOORS, **METHACRYLATE**

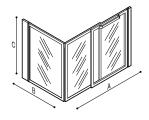
Material	Aluminium, Methacrylate
Colours / Finishes	W2

Code	AxBxC [mm]	Weight no.[kg]	€ x 1pc. € x 3 pcs.
C53FES01	680/720x680/720x1000	8.60	
C53FES02	720/760x720/760x1000	9.00	
C53FES03	760/800x760/800x1000	9.80	
C53FES07	840/880x840/880x1000	11.00	
C53FES04	880/920x880/920x1000	11.00	
C53FES08	700/800x960/1000x1000	21.00	
C53FBS01	680/720x680/720x1850	8.80	
C53FBS02	720/760x720/760x1850	16.50	
C53FBS03	760/800x760/800x1850	17.60	
C53FBS09	840/880x840/880x1850	19.80	
C53FBS04	880/920x880/920x1850	19.80	
C53FBS06	760/800x960/1000x1850	24.00	_









STANDARD SHOWER ENCLOSURE **FOR CORNER WITH LIFTABLE DOORS**

The shower enclosure HD3, equipped with pneumatic lifting, guarantees the extension of the long side by 400mm and of the short side by 30mm. Suitable $\,$ for installation on shower bases of the 400 line.

Material	Aluminium, Methacrylate
Colours / Finishes	Not applicable

RH	Code	AxBxC [mm]	Weight no.[kg]	€ x 1pc.	€ x 3 pcs.
	C53FBR03	777/1180x775/805x900	9.50		
LH ME	C53FBL03	777/1180x775/805x900	9.50		



Fixed wall panel 795/815x900mm C53FAS01



Fixed wall panel 895/915x900mm C53FAS02









SPACE-SAVING SHOWER ENCLOSURE FOR CORNER WITH **ACCORDION DOORS**

With profile to be combined with shower trays B40CPS01 and B40CPS02

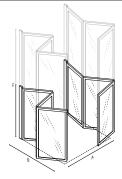
Material	White PVC
Colours / Finishes	Not applicable

Code	AxBxC [mm]	€ x 1pc.	€ x 3 pcs.
C53FHS01xx	800x600/650x1850		









SPACE-SAVING U-SHAPED **SHOWER ENCLOSURE** WITH **FOLDING DOORS**

The item features articulated hinges that allow the doors to be folded both inwards and outwards. The size of the central wall (A) cannot be adjusted.

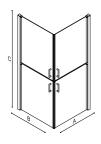
Material	Polyester, Aluminium
Colours / Finishes	W2

Code	AxBxC [mm]	€ x 1pc.	€ x 3 pcs.
C53FDS03	800x790/830x1000		•
C53FDS04	900x870/910x1000		
C53FDS09	770x750/790x1000		
C53FDS10	850x830/870x1000		
C53FDS01	800x790/830x1850		
C53FDS05	1000x790/830x1850		
C53FDS02	900x870/910x1850		
C53FDS06	770x750/790x1850		
C53FDS08	970x750/790x1850		
C53FDS07	850x830/870x1850		









CARA_SHOWER ENCLOSURE FOR CORNER WITH SPLIT DOORS

Panels with 8mm thick laminated glass.

An enclosure with 6 mm thick glass can be seen on page 304 of this document.

Material	Glass, Aluminium
Colours / Finishes	C1

Code	AxBxC [mm]	€ x 1	pc. € x 3 pcs.
C53FBS31	800x800x1950		
C53FBS32	900x900x1950		











CARA_SHOWER ENCLOSURE FOR CORNER WITH FOLDING **DOORS**

Panels with 8mm thick laminated glass.

An enclosure with 6 mm thick glass can be seen on page 304 of this document.

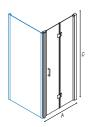
Material	Glass, Aluminium
Colours / Finishes	C1

Code	AxBxC [mm]	€ x 1pc.	€ x 3 pcs.
C53FBS34	900x900x1950		
C53FBS35	1000x1000x1950		







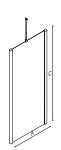


CARA_FOLDING DOOR

8 mm thick laminated glass.

Material	Glass, Aluminium
Colours / Finishes	C1

Code	AxC [mm]	€ x 1pc.	€ x 3 pcs.
C53FAS34	900x1950		



FIXED SCREEN

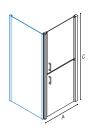
Code	AxC [mm]	€ x 1pc.	€ x 3 pcs.
C53FPS01	700x1950		
C53FPS02	800x1950		
C53FPS03	900x1950		
C53FPS04	1000x1950		
C53FPS05	1200x1950		

Y90SES61







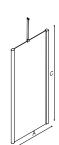


CARA_SPLIT DOOR

8 mm thick laminated glass.

Material	Glass, Aluminium
Colours / Finishes	C1

Code	AxC [mm]	€ x 1pc.	€ x 3 pcs.
C53FAS31	900x1950		



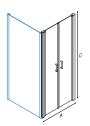
FIXED SCREEN

Code	AxC [mm]	€ x 1pc.	€ x 3 pcs.
C53FPS01	700x1950		
C53FPS02	800x1950		
C53FPS03	900x1950		
C53FPS04	1000x1950		
C53FPS05	1200x1950		





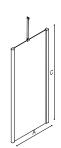




CARA_ SALOON DOOR 8 mm thick laminated glass.

Material	Glass, Aluminium
Colours / Finishes	C1

Code	AxC [mm]	€ x 1pc.	€ x 3 pcs.
C53FAS26	900x1950		



FIXED SCREEN

Code	AxC [mm]	€ x 1pc.	€ x 3 pcs.
C53FPS01	700x1950		
C53FPS02	800x1950		
C53FPS03	900x1950		
C53FPS04	1000x1950		
C53FPS05	1200x1950		



Mirrors and lighting

Without doubt, one of the elements that "completes" the bathroom is the mirror; this "adulating" and practical accessory, at the same time, finds its chosen environment in the bathroom. The choice probably seems simple but actually, from size to shape, it proves to be difficult, especially in the case in which there are special needs or even the obligation to meet the requirements of a regulation. Ponte Giulio deals with this as a specialist, offering mirrors with 5 mm thick safety glass, the indispensable minimum for a mirror to be used safely. Therefore the offer includes fixed and tilting mirrors, with or without lever, with or without frame.

More information on www.pontegiulio.com

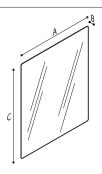
Safety design

175

MIRRORS AND LIGHTING







STANDARD_ MIRROR, WITH SAFETY GLASS

The mirror must be completed with the mirror holding elements.

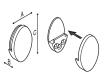
Material Glass
Colours / Finishes

Code	AxBxC [mm]	Weight no.[kg]	€ x 1pc.	€ x 3 pcs.
F41JPS35	445x5x595			
F41JPS36	695x5x745			









NYLON MIRROR CLIP KIT

The product is supplied in a pack of four pieces, useful to secure a mirror.

Material	Polya	mide									
Colours / Finishes	B1	B2	D1	D2	D4	G1	G2	I1	12	P4	
0.000.0771	R1	R7	W1	Y1	Y3						
mm]	Wei	ght n	o.[kg]					€ x 1p	oc.	€ x 3 p	cs.

Code	AxBxC [mm]	Weight no.[kg]	€ x 1pc.	€ x 3 pcs.
F17ATNO1xx	39x12x63	0.07		







PRESTIGIO+_MIRROR CLIP KIT

The product is supplied in a pack of four pieces, useful to secure a mirror.

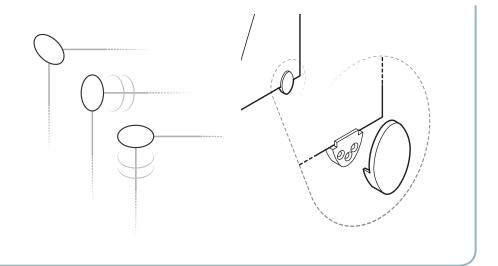
Material	Stainless steel, Aluminium, Delrin
Colours / Finishes	N1

Code	AxBxC [mm]	Weight no.[kg]	€ x 1pc. € x 3 pcs.
F41JKS01	Ø 38x10	0.20	

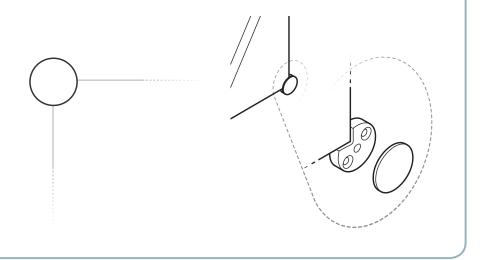
Y90SES61

© Ponte Giulio • Price list 20/2020

The mirror clip - F17ATN01 - made of polyamide-6, is designed to secure mirrors with a thickness between 3 and 6 millimetres. The item can be used horizontally, vertically or at a 45° angle, with respect to the edges of the mirror. It consists of two parts: one to secure it to the wall, using the screws supplied, available only in black; the other to hide the screw heads, available in the same colours as the handles and other accessories.



The mirror clip - F41JKS01 - is designed to secure mirrors with a thickness between 3 and 6 millimetres. It consists of three elements: a "delrin" disc, to keep the mirror about 3 mm away from the wall; an aluminium disc, to anchor the mirror to the wall using screws, a cover disc, used to block the mirror, made of AISI 304 stainless steel.

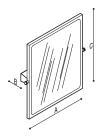


MIRRORS AND LIGHTING









PAINT_TILTING MIRROR, WITH SAFETY GLASS

The mirror is equipped with a metal structure that acts as a frame.

Material	Glass, Steel
Colours / Finishes	W7

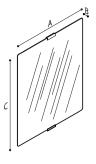
Code	AxBxC [mm]	Weight no.[kg]	€ x 1pc. € x 3 pcs.
F41JPS25	552x100x600	6.00	
		_	

lamp with LED strip Y91ASS08









STANDARD_ TILTING MIRROR, WITH SAFETY GLASS

Material	Glass, Stainless steel
Colours / Finishes	N2

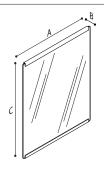
Code	AxBxC [mm]	Weight no.[kg]	€ x 1pc.	€ x 3 pcs.
F41JPS20	445x73x595	7		
F41JPS21	695x76x749	15		

lamp with LED strip Y91ASS08

Y90SES61







STANDARD_TILTING MIRROR, WITH SAFETY GLASS, WITH **UPPER AND LOWER EDGE**

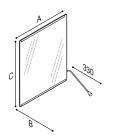
Material	Glass, Galvanised steel, Stainless steel						
Colours / Finishes	8	N2 PA	W2	T6			
Colouis/Illinsiics							

Code	AxBxC [mm]	Weight no.[kg]	€ x 1pc.	€ x 3 pcs.
F41JPS27	445x73x595	7		
F41JPS28	695x76x747	15		

lamp with LED strip Y91ASS08







STANDARD_TILTING MIRROR WITH SAFETY GLASS, **EQUIPPED WITH REVERSIBLE TILTING LEVER**

The tilt control lever is reversible for the right and left side. The mirror is supplied with the lever installed on the right side.

Material	Glass, Galvanised steel, Stainless steel						
Colours / Finishes	D8	N2	PA	W2	T6		

Code	AxBxC [mm]	Weight no.[kg]	€ x 1pc.	€ x 3 pcs.
F41JPS29	595x305x554	7		

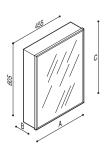
LED lamp ► Y91ASS08

More information on www.pontegiulio.com Safety design 179









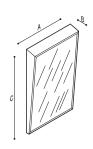
STAINLESS STEEL_ WALL UNIT WITH MIRROR DOOR

Material	Glass, Stainless steel with satin finish	
Colours / Finishes	N1	

Code	AxBxC [mm]	Weight no.[kg]	€ x 1pc.	€ x 3 pcs.
F70APS11	465x130x615	13		







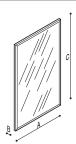
STANDARD_TILTED MIRROR WITH STAINLESS STEEL FRAME

Material	Stainless steel with satin finish, Glass
Colours / Finishes	N1

Code	AxBxC [mm]	Weight no.[kg]	€ x 1pc. €	x 3 pcs.
F70ATS01	457x100x760	8.00		
F70ATS02	457x100x910	9.50		







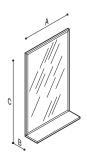
STANDARD_MIRROR WITH STAINLESS STEEL FRAME

Material	Stainless steel with satin finish, Glass
Colours / Finishes	N1

Code	AxBxC [mm]	Weight no.[kg]	€ x 1pc.	€ x 3 pcs.
F70ATS03	460x19x760	9.00		
F70ATS04	457x15x910	11.00		







STANDARD_MIRROR WITH STAINLESS STEEL FRAME, EQUIPPED WITH SHELF

Material	Stainless steel with satin finish, Glass
Colours / Finishes	N1

CI-	A. D. C []	\\/-:- -t []	£ v 1nc	£ v 2 ncc
Code	AxBxC [mm]	Weight no.[kg]	€ x 1pc.	€ x 3 pcs.
F70ATS05	457x130x775	8.00		
F70ATS06	457x130x925	9.50		







STANDARD_WALL UNIT EQUIPPED WITH TOWEL HOLDER, LIQUID SOAP DISPENSER AND MIRROR

Material	Stainless steel with satin finish, Glass
Colours / Finishes	N1

Code	AxBxC [mm]		Weight no.[kg]	€ x 1pc.	€ x 3 pcs.
F70ATS08	438x108x775	3	14.00		

63





STANDARD_MIRROR ENTIRELY MADE OF STAINLESS STEEL WITH REFLECTIVE SURFACE AND BUILT-IN FRAME

Material Stainless steel

Colours / Finishes N2

Code	AxBxC [mm]	Weight no.[kg]	€ x 1pc.	€ x 3 pcs.
F70ATS14	285x7x440			



Accessories Furnishings, containers

Each bathroom is integrated and customised with a few elements, sometimes essential, such as a mirror or a shelf; other times, more obvious, a towel holder or a clothes hook. Ponte Giulio offers items suitable for the most diverse contexts, from private to public, from hotels to hospitals, therefore with technical and aesthetic characteristics specific for particular uses, but in any case all of the products are designed to be suitable for a context that enhances safety, rationality and style.

More information on www.pontegiulio.com

Safety design

183

STORAGE COMPARTMENTS



P.187
Removable storage shelf



P.200 Soap grid



P.191 Shelf

SHELVES



P.187 Polyamide shelf



P.192 Folding shelf



P.199 Shelf complete with cup and soap dish



P.201 Glass shelf



P.186 Sponge holder

SOAP DISH



P.186 Nylon soap dish



P.186 Nylon cup holder



P.191 Soap dish

SOAP DISPENSER AND WASTE PAPER BIN



P.195 Towel dispenser



P.196 Towel dispenser with waste paper bin



P.197 Liquid soap dispenser



P.198 Waste paper bin



P.199 Waste paper bin with lid

SOAP DISPENSER



Liquid soap dispenser

TOWEL HOLDERS



P.203 Towel bar



Towel holding structure



P.204
Towel holding structure



P.204
Towel holding structure

Y90SES61

© Ponte Giulio • Price list 20/2020

TOILET BRUSH



P.191
Toilet brush with holder



P.195
Toilet brush with holder

TOILET ROLL HOLDER AND HOOKS



P.188 Single clothes hook



P.188

Double clothes hook



P.188
Long single clothes hook



P.189 Nylon toilet roll holder



P.189
Spare toilet roll holder



P.193 Stainless steel toilet roll holder



P.194
Toilet roll holder with spare roll



P.193 Shelf with toilet roll holder



P.194 Toilet rolldispenser



P.192 Spare toilet roll holder



P.193 Stainless steel toilet roll holder



P.190 Spare toilet roll holder



P.194 Dispenser with double housing



P.201 Stainless steel hooks



P.202 Vertical toilet roll holder



P.189
Toilet roll holder for installation on grab bars

FOOTREST

SIGNS / SYMBOLS



P.206 Footrest



P.207 Stainless steel sign

HAND DRYERS AND HAIR DRYERS



P.205
Forced air hand dryer



P.206 Wall-mounted hair dryer

More information on www.pontegiulio.com

Safety design

ACCESSORIES AND FURNISHINGS





NYLON_SOAP DISH





Material	Polyar	nide								
Colours / Finishes	B1	B2	D1	D2	D4	G1	G2	I1	12	
	P4	R1	R7	W1	Y1	Y3				

Code	AxBxC [mm]	Weight no.[kg]	€ x 1pc.	€ x 3 pcs.
F17AJN01xx	103x115x43	0.13		







NYLON_CUP HOLDER UNIT





Colours / Finishes B1 B2 D1 D2 D4 G1 G2 I1 I2										
	Colours / Einishos	B1	В2	D1	D2	D4	G1	G2	11	12
	colours / Fillisties	P4	R1	R7	W1	Y1	Y3			

Code	AxBxC [mm]	Weight no.[kg]	€ x 1pc. € x 3 pcs.
F17ALN01xx	103x115x86	0.20	







NYLON_SPONGE HOLDER



Material	Polyar	nide								
Colours / Finishes	B1	B2	D1	D2	D4	G1	G2	I1	12	
	P4	R1	R7	W1	Y1	Y3				

Code	AxBxC [mm]	Weight no.[kg]	€ x 1pc.	€ x 3 pcs.
F17AON01xx	150x150x38	0.15		





NYLON_SHELF



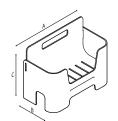


Material	Polyar	nide								
Colours / Finishes	B1	B2	D1	D2	D4	G1	G2	I1	12	
	P4	R1	R7	W1	Y1	Y3				

Code	AxBxC [mm]	Weight no.[kg]	€ x 1pc.	€ x 3 pcs.
F17ANNO1xx	600x128x67	0.78		





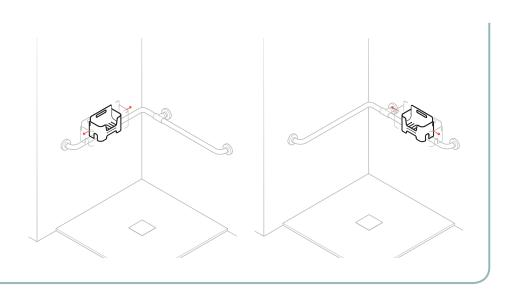


STANDARD_REMOVABLE STORAGE CONTAINER

Material	Polymethylmethacrylate (PMMA)
Colours / Finishes	N4

Code	AxBxC [mm]	Weight no.[kg]	€ x 1pc.	€ x 3 pcs.
F41ANS03	225x134x170	0.30		
F41ANS04	225x116x170	0.30		

The removable storage container - F41ANS03/04 - made of PMMA, can easily be placed on any horizontal grab bar. It is a personal accessory, particularly suitable to have at hand everything you need for washing, in a shower context, in common bathrooms.







NYLON_SINGLE CLOTHES HOOK





69x46x40

69x43x40

Code

F17AKN03xx

	Material	Polyamide									
	Colours / Finishes		В2	D1	D2	D4	G1	G2	I1	12	
		P4	R1	R7	W1	Y1	Y3				
AxBxC [n	AxBxC [mm] Weight no.[kg]						€:	к 1рс.	€ x 3 pcs.		





NYLON_DOUBLE CLOTHES HOOK

0.02





Code

F17AKN04xx

	Material	Polya	Polyamide								
	Colours / Finishes		В2	D1	D2	D4	G1	G2	I1	12	
			R1	R7	W1	Y1	Y3				
AxBxC [r	mm]	Wei	ght n	o.[kg]	€	х 1рс.	€ x 3	pcs.			







NYLON_LONG SINGLE CLOTHES HOOK

0.02



Material	Polyai	mide								
Colours / Finishes	В1	B2	D1	D2	D4	G1	G2	I1	12	
	P4	R1	R7	W1	Y1	Y3				

Code	AxBxC [mm]	Weight no.[kg]	€ x 1pc.	€ x 3 pcs.
F17AKN05xx	69x65x40	0.02		

12

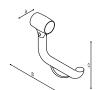
11











NYLON_TOILET ROLL HOLDER FOR GRAB BAR INSTALLATION Antibacterial product

Material Polyamide 11 D1 D2 G1 G2 Colours / Finishes Y3 R1 W1

Code	AxBxC [mm]	Weight no.[kg]	€ x 1pc.	€ x 3 pcs.
F17AGN03xx	37x175x155	0.10		










NYLON_TOILET ROLL HOLDER

Antibacterial product

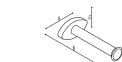




Code	AxBxC [mm]	Weight no.[kg]	€ x 1pc.	€ x 3 pcs.
F17AGN04xx	150x35x121	0.15		







NYLON_SPARE TOILET ROLL HOLDER





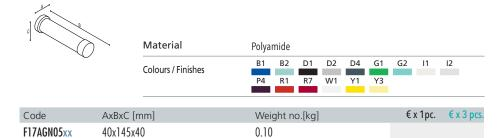
Code	AxBxC [mm]	Weight no.[kg]	€ x 1pc.	€ x 3 pcs.
F17AGN02xx	69x128x40	0.05		





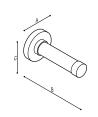
NYLON_SPARE TOILET ROLL HOLDER











TUBOCOLOR®_HORIZONTAL TOILET ROLL HOLDER SAFETY HANDLE

Material	Vinyl, Galvanised steel									
Colours / Finishes	B1	B2	D1	D2	D4	G1	G2	I1	12	
	P4	R1	R7	W1	Y1	Y3				


Code	AxBxC [mm]	Weight no.[kg]	€ х 1рс.	€ x 3 pcs.
G01JCS04xx	80x160x80	0.60		











Code	AxBxC [mm]		Weight no.[kg]	€ x 1pc.	€ x 3 pcs.
G01JCS02xx	80x134x238	198	0.70		



11 12

ACCESSORIES AND FURNISHINGS









NYLON_TOILET BRUSH WITH HOLDER

Product with toilet brush handle made of antibacterial material. For wall-mounting only.

Material	Chrome-plated brass, Polyamide									
Colours / Finishes	B1	B2	D1	D2	D4	G1	G2	I1	12	
	P4	R1	R7	W1	Y1	Y3				

Code	AxBxC [mm]	Weight no.[kg]	€ x 1pc.	€ x 3 pcs.
F17AHN01xx	105x115x490	0.45		



STAINLESS STEEL_SOAP DISH



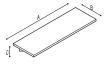


Material	Stainless steel
Colours / Finishes	N2

Code	AxBxC [mm]	Weight no.[kg]	€ x 1pc.	€ x 3 pcs.
F70AJS01	108x102x55	0.15		



STAINLESS STEEL_SHELF





Code	AxBxC [mm]	Weight no.[kg]	€ x 1pc.	€ x 3 pcs.
F70ANS01	610x200x96	2		

More information on www.pontegiulio.com Safety design 191



STAINLESS STEEL_FOLDING SHELF



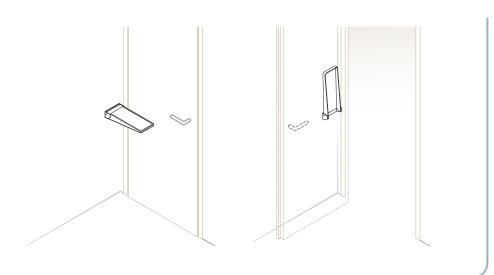


Material	Stainless steel
Colours / Finishes	N1

Code	AxBxC [mm]	Weight no.[kg]	€ x 1pc.	€ x 3 pcs.
F70ANS03	147x369x54			



The folding shelf - F70ANS03
- is particularly useful for its
practicality: it folds down to stop
the door and to be used as a
practical shelf for bags or objects
while the bathroom is being used.
Obviously, to exit the bathroom
the door has to be opened and,
to do this, it is necessary to lift the
shelf, so it is impossible to forget
what had been placed on it.







STAINLESS STEEL_SINGLE CLOTHES HOOK



Material	Stainless steel
Colours / Finishes	N2

Code	AxBxC [mm]	Weight no.[kg]	€ x 1pc.	€ x 3 pcs.
F70AKS03	50x49x50			

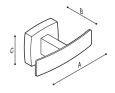
Y90SES61

© Ponte Giulio - Price list 20/2020



STAINLESS STEEL_DOUBLE CLOTHES HOOK





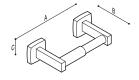
Material	Stainless steel
Colours / Finishes	N2

Code	AxBxC [mm]	Weight no.[kg]	€ x 1pc.	€ x 3 pcs.
F70AKS04	102x43x51			



STAINLESS STEEL_POLISHED STAINLESS STEEL TOILET ROLL HOLDER





Material	Stainless steel	
Colours / Finishes	N2	

Code	AxBxC [mm]	Weight no.[kg]	€ x 1pc. € x 3 pcs.
F70AGS01	207x104x53		

6.5

STAINLESS STEEL_SHELF WITH DOUBLE TOILET ROLL HOLDER





Material	Stainless steel
Colours / Finishes	N1

Code	AxBxC [mm]	Weight no.[kg]	€ x 1pc.	€ x 3 pcs.
F70AES02	207x104x53			

ACCESSORIES AND FURNISHINGS







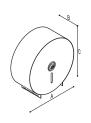
Rolls with 1800 sheets Ø 133 mm.



Code	AxBxC [mm]	Weight no.[kg]	€ x 1pc.	€ x 3 pcs.
F70AES01	153x170x335	2.20		

63





STAINLESS STEEL_TOILET ROLL DISPENSER

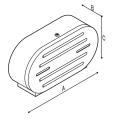
Rolls up to Ø 254 mm INSIDE 41/57mm.

Material	Stainless steel
Colours / Finishes	N1

Code	AxBxC [mm]	Weight no.[kg]	€ x 1pc.	€ x 3 pcs.
F70AES03	270x114x270			

23





STAINLESS STEEL_DISPENSER WITH DOUBLE HOUSING FOR TOILET ROLL

2 rolls up to Ø 229 mm INSIDE 57/76 mm.

Material	Stainless steel
Colours / Finishes	N1

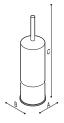
Code	AxBxC [mm]	Weight no.[kg]	€ x 1pc.	€ x 3 pcs.
F70AES04	512x149x290			

Y90SES61





STAINLESS STEEL_STAINLESS STEEL TOILET BRUSH HOLDER



Material	Stainless steel
Colours / Finishes	N1

Code	AxBxC [mm]	Weight no.[kg]	€ x 1pc.	€ x 3 pcs.
F70AHN01	94x94x400	3.80		

63





STAINLESS STEEL_TOWEL DISPENSER



Code	AxBxC [mm]	Capacity [pcs]	Weight no.[kg]	€ x 1pc.	€ x 3 pcs.
F70AAS05	280x105x370	400	2.20		

6.5



STAINLESS STEEL_TOWEL DISPENSER



Material	Stainless steel
Colours / Finishes	N1

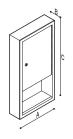
Code	AxBxC [mm]	Capacity [pcs]	Weight no.[kg]	€ x 1pc.	€ x 3 pcs.
F70AAS06	280x105x200	200	1.20		

ACCESSORIES AND FURNISHINGS







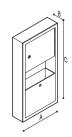


Material	Stainless steel
Colours / Finishes	N1

Code	AxBxC [mm]	Capacity [pcs]	Weight no.[kg]	€ x 1pc.	€ x 3 pcs.
F70AAS08	362x108x711	600	8.00		







STAINLESS STEEL_TOWEL DISPENSER AND WASTE PAPER BIN

Material	Stainless steel	
Colours / Finishes	N1	

Code	AxBxC [mm]	Capacity [pcs]	Weight no.[kg]	€ x 1pc.	€ x 3 pcs.
F70AAS10	362x108x711	350	8.00		-

63







Material	Stainless steel		
Colours / Finishes	N1		

Code	AxBxC [mm]	Weight no.[kg]	€ x 1pc.	€ x 3 pcs.
F70AAS13	438x241x508	3.80		





STAINLESS STEEL_LIQUID SOAP DISPENSER

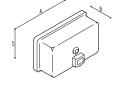


Code	AxBxC [mm]	Capacity [Lt]	Weight no.[kg]		€ x 1pc.	€ x 3 pcs.
F70ACS01	185x97x165	1.4	1.05	1.20		





STAINLESS STEEL_LIQUID SOAP DISPENSER



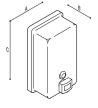
Material	Stainless steel
Colours / Finishes	N1

Code	AxBxC [mm]	Capacity [Lt]	Weight no.[kg]	€ x 1pc.	€ x 3 pcs.
F70ACS03	210x97x123	1.2	0.80		

63



STAINLESS STEEL_LIQUID SOAP DISPENSER



Material	Stainless steel		
Colours / Finishes	N1		

Code	AxBxC [mm]	Capacity [Lt]	Weight no.[kg]	€ x 1pc.	€ x 3 pcs.
F70ACS04	123x97x210	1.2	0.80		

ACCESSORIES AND FURNISHINGS







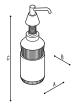


Code	AxBxC [mm]	Capacity [Lt]	Weight no.[kg]		€ x 1pc.	€ x 3 pcs.
F41ACS03	117x116x206	1.10		1.10		





STAINLESS STEEL_LIQUID SOAP DISPENSER



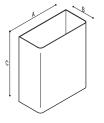
Material	Stainless steel	
Colours / Finishes	N2	

Code	AxBxC [mm]	Capacity [Lt]	Weight no.[kg]		€ x 1pc.	€ x 3 pcs.
F70ACS02	86x120x301	1.00	0.40	1.00		-





STAINLESS STEEL_WASTE PAPER BIN

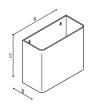


Material	Stainless steel
Colours / Finishes	N1

Code	AxBxC [mm]	Capacity	Weight no.[kg]	€ x 1pc.	€ x 3 pcs.
F70AFS01	356x150x457	24.80	3.35		-
F70AFS02	390x205x580	45.40	5.30		-







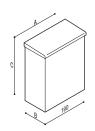
STAINLESS STEEL_ WASTE PAPER BIN FOR WALL **INSTALLATION**



Code	AxBxC [mm]	Capacity	Weight no.[kg]	€ x 1pc.	€ x 3 pcs.
F70AFS04	275x120x229	7.60	3.00		

4.5





STAINLESS STEEL_WASTE PAPER BIN FOR WALL **INSTALLATION, WITH LID**

Material	Stainless steel	
Colours / Finishes	N1	

Code	AxBxC [mm]	Capacity	Weight no.[kg]	€ x 1pc.	€ x 3 pcs.
F70AFS06	200x102x246	4.50	3.50		

6.5





The item can also be supplied with a single hole (right or left) or without holes. Request price.



Material	Plexi	Jlass, V	inyl, G	alvani	sed ste	el					
Colours / Finishes	B1	B2	D1	D2	D4	G1	G2	I1	12	P4	
	R1	R7	W1	Y1	Y3						

Code	AxBxC [mm]	A1	Weight no.[kg]	€ x 1pc. € x 3 pcs.
G01JQS37xx	645x180x118	578	1.80	

Kit of 3 screws with fixing dowels

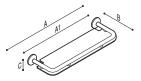
Y90SES61





STANDARD_GLASS SHELF





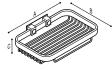
Material	Antiba	acteria	l vinyl,	Antiba	acterial	polya	mide, (Glass		
Colours / Finishes	B1	B2	D1	D2	D4	G1	G2	I1	12	P4
	R1	R7	W1	Y1	Y3					

Code	AxBxC [mm]	A1	Weight no.[kg]	€ x 1pc.	€ x 3 pcs.
G27JQS01xx	792x185x72	720			





STANDARD_RECTANGULAR SPONGE GRID





Material	Stainless steel
Colours / Finishes	N2

Code	AxBxC [mm]	Weight no.[kg]	€ x 1pc.	€ x 3 pcs.
F47A0S01	203x135x44	0.50		



Pair of fastening elements for light walls

Y96SES69

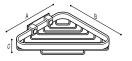






STANDARD_SPONGE GRID FOR CORNER





Material	Stainless steel	
Colours / Finishes	N2	
mm]	Weight no.[kg]	€ x 1pc. € x 3 pcs.

	BxC [mm]	Weight no.[kg]	€ x ipc.	€ x 3 pcs.
F47A0S02 145	5x145x35	0.50		

Pair of fastening elements for light walls **Y90SES61**

ACCESSORIES AND FURNISHINGS



PRESTIGIO + _GLASS SHELF





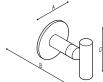
Material	Stainless steel, Glass
Colours / Finishes	N1 N2

Code	AxBxC [mm]	Weight no.[kg]	€ x 1pc.	€ x 3 pcs.
F41ANS05xx	680x169x32	1.70		

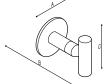
Kit of 3 screws with fixing dowels Y90SES61







SINGLE CLOTHES HOOK



Material	Stainless steel
Colours / Finishes	N2

Code	AxBxC [mm]	Weight no.[kg]	€ x 1pc. € x 3 pcs.
F47AKS01	41x57x41	0.13	



Pair of fastening elements for light walls

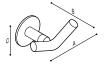
Y96SES69







DOUBLE CLOTHES HOOK



Material	Stainless steel
Colours / Finishes	N2

Code	AxBxC [mm]	Weight no.[kg]	€ x 1pc.	€ x 3 pcs.
F47AKS02	77x53x42	0.19		-

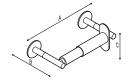


Pair of fastening elements for light walls

Y96SES69

TOILET ROLL HOLDER





Material	Stainless steel, ABS
Colours / Finishes	N2

Code	AxBxC [mm]	Weight no.[kg]	€ x 1pc.	€ x 3 pcs.
F47AGS03	191x114x51	0.25		

>

Pair of fastening elements for light walls

Y96SES69





VERTICAL TOILET ROLL HOLDER

Material



Code

F47AGS02

	Colours / Finishes	N2		
AxBxC [mm]	Weight no.[kg]	€ x 1pc.	€ x 3 pcs.
42x77x1	52	0.19		

Stainless steel



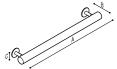
Pair of fastening elements for light walls

Y96SES69

Y90SES61



SAFETY GRAB BAR, TOWEL HOLDER





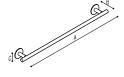
Material	Stainless steel
Colours / Finishes	N2

Code	AxBxC [mm]	Weight no.[kg]	Load [kg]	€ x 1pc.	€ x 3 pcs.
G99UAS03	457x70x51	0.60			
G99UAS04	610x70x51	0.80			
G99UAS06	914x70x51	1.10			

Kit of 3 screws with fixing dowels Y90SES61



TOWEL BAR





Material	Stainless steel
Colours / Finishes	N2

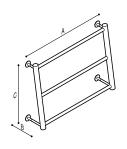
Code	AxBxC [mm]	A1xB1xC1 [mm]	Weight no.[kg]	Load [kg]	€ x 1pc.	€ x 3 pcs.
F47AMS01	457x76x41					
F47AMS02	610x76x41					











Code

F47APS05

TOWEL HOLDING STRUCTURE

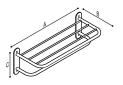
	Material	Stainless steel			
	Colours / Finishes	N2			
AxBx	C [mm]	Weight no.[kg]	Load [kg]	€ x 1pc.	€ x 3 pcs
651x152x457		2.10			•

Kit of 3 screws with fixing dowels Y90SES61





TOWEL HOLDING STRUCTURE



Code

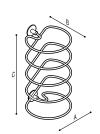
F47APS04

	Material	Stainless steel			
	Colours / Finishes	N1 N2			
AxBxC [ı	mm]	Weight no.[kg]	Load [kg]	€ x 1pc.	€ x 3 pcs.
664x254	x213	1.40		•	









Code

F47APS03

SPIRAL TOWEL HOLDER

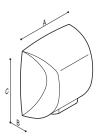
	Material	Stainless steel			
	Colours / Finishes	N2			
AxBx	C [mm]	Weight no.[kg]	Load [kg]	€ x 1pc.	€ x 3 pcs.
161x162x322		0.30		·	

Kit of 3 screws with fixing dowels Y90SES61









STAINLESS STEEL_ FORCED AIR HAND DRYER, PHOTOCELL **OPERATION, WALL INSTALLATION**

Material	Stainless steel	
Colours / Finishes	N1 C1 W2	

Code	AxBxC [mm]	Duration of flow [s]	Weight no.[kg]	Power [W]	€ x 1pc.	€ x 3 pcs.
F41AQS01W2	272x164x320	29"	2.10	2750		
F41AQS01C1	272x164x320	29"	2.10	2750		
F41AQS01N1	272x164x320	29"	2.10	2750		











STAINLESS STEEL_ FORCED AIR HAND DRYER, PHOTOCELL **OPERATION, WALL INSTALLATION**

Material	Stainless steel
Colours / Finishes	N1 C1 W2

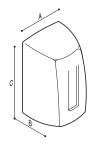
Code	AxBxC [mm]	Duration of flow [s]	Weight no.[kg]	Power [W]	€ x 1pc.	€ x 3 pcs.
F41AQS02W2	260x150x302	40"	1.15	1640		
F41AQS02C1	260x150x302	40"	1.15	1640		
F41AQS02N1	260x150x302	40"	1.15	1640		











STANDARD_ FORCED AIR HAND DRYER, PHOTOCELL **OPERATION, WALL INSTALLATION**

Material	ABS
Colours / Finishes	W1

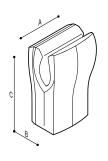
Code	AxBxC [mm]	Duration of flow [s]	Weight no.[kg]	Power [W]	€ x 1pc.	€ x 3 pcs.
F41AQS03	147x138x258	45"	4.25	1100		











STANDARD_ FORCED AIR HAND DRYER, PHOTOCELL OPERATION, **WALL INSTALLATION**

The device can work with both cold and hot air, in this case with a 400 W absorption. This function can be set by the user by means of a micro-switch

Material	ABS		
Colours / Finishes			

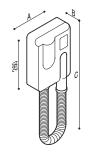
Code	AxBxC [mm]	Duration of flow [s]	Weight no.[kg]	Power [W]	€ x 1pc.	€ x 3 pcs.
F41AQS06	320x226x656	10/15"	8.3	2000		











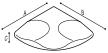
STANDARD_ WALL-MOUNTED HAIR DRYER

Material ABS Colours / Finishes

Code	AxBxC [mm]	Duration of flow [s]	Weight no.[kg]	Power [W]	€ x 1pc.	€ x 3 pcs.
F41ARS01	185x95x570		2	1000		



STANDARD_ FOOTREST FOR CORNER



	Mate	erial	Stainless steel			
	Colou	rs / Finishes	N2			
Code	AxBxC [mm]	A1xB1xC1 [mm]	Weight no.[kg]	Load [kg]	€ x 1pc.	€ x 3 pcs.
F47A0S03	125x125x34		0.25			













Material	Aluminium
Colours / Finishes	W1

Code	AxBxC [mm] A1xB1xC1 [mm]	Weight no.[kg]	Load [kg]	€ x 1pc.	€ x 3 pcs.
N41KSS01	130X130				









Material	Aluminium
Colours / Finishes	W1

Code	AxBxC [mm]	A1xB1xC1 [mm]	Weight no.[kg]	Load [kg]	€ x 1pc.	€ x 3 pcs.
N41KSS02	130x130					





STANDARD_ CHANGING TABLE SIGN



Material	Aluminium
Colours / Finishes	W1

Code	AxBxC [mm]	A1xB1xC1 [mm]	Weight no.[kg]	Load [kg]	€ x 1pc.	€ x 3 pcs.
N41KSSO4	130x130					









Material	Aluminium
Colours / Finishes	W1

Code	AxBxC [mm]	A1xB1xC1 [mm]	Weight no.[kg]	Load [kg]	€ x 1pc.	€ x 3 pcs.
N41KSS03	130x130					





STANDARD_ MIXED TOILET SIGN



Material	Aluminium
Colours / Finishes	W1

Code	AxBxC [mm]	A1xB1xC1 [mm]	Weight no.[kg]	Load [kg]	€ x 1pc.	€ x 3 pcs.
N41KSS05	130x130				·	·





Bathtubs Aid systems for hygiene

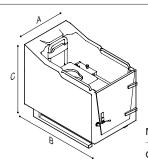
Hygiene is the basis of a balanced state of health, to feel good with ourselves and around others, because, in addition to hygiene, water guarantees lightness in movement, psycho-physical well-being, muscle relaxation, the alleviation of painful conditions and better peripheral circulation. Ponte Giulio's offer includes: liftable and fixed bathtubs, watertight or simple showers, shower stretchers and patient lifts to move them correctly from the bed. Chair and stretcher lifts complete the offer related to washing in the bathtub. Useful objects for the protection of the state of health of the operations and essential for moving and positioning the patients. For extreme cases, shower stretchers and shower panels for disinfection, where it is not possible to use items with it built-it.

More information on www.pontegiulio.com Safety design 🗷 211










700_WATERTIGHT BATHTUB, EQUIPPED WITH CHAIR WITH **BACKREST AND SUPPORT HANDLES MADE OF STAINLESS STEEL WITH SATIN FINISH**

The bathtub should be completed with the shower panel

Material	Fibreglass, Steel	
Colours / Finishes	WT	

Code	AxBxC [mm]	Weight no.[kg]	Model	€ x 1pc.	€ x 3 pcs.
M74MDS03	780x1350x1055	135	700		









700_WATERTIGHT BATHTUB, INTEGRATED WITH TOILET, **EQUIPPED WITH CHAIR WITH BACKREST AND SUPPORT** HANDLES MADE OF STAINLESS STEEL WITH SATIN FINISH

The bathtub should be completed with the shower panel

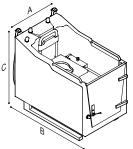
Fibranlace Steel

B A	Widterial	Tiblegiass, steel			
	Colours / Finishes	WT			
Code	AxBxC [mm]	Weight no.[kg]	Model	€ х 1рс.	€ x 3 pcs.
M74MDS05	780x1350x1055	135	701		









Code M74MDS02

700 WATERTIGHT BATHTUB, WITH BUILT-IN CONTROL PANEL, **EQUIPPED WITH BACKREST AND SUPPORT HANDLES MADE OF STAINLESS STEEL WITH SATIN FINISH**

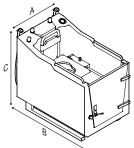
A	Material	Fibreglass, Steel			
*	Colours / Finishes	WT			
AxBxC [mm]	Weight no.[kg]	Model	€ x 1pc.	€ x 3 pcs.
780x142	9x1157	135	709		











700_WATERTIGHT BATHTUB, WITH BUILT-IN CONTROL PANEL, EQUIPPED WITH TOILET, BACKREST AND SUPPORT HANDLES MADE OF STAINLESS STEEL WITH SATIN FINISH

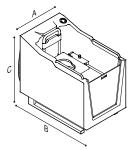
Material Fibreglass, Steel WT Colours / Finishes Code AxBxC [mm] Weight no.[kg] Model € x 1pc. € x 3 pcs. M74MDS04 780x1429x1157 135 710











Material

800_SHOWER CUBICLE, EQUIPPED WITH TOILET, BACKREST AND SUPPORT HANDLES MADE OF STAINLESS STEEL WITH **SATIN FINISH**

Shower cubicle with toilet and relative tank with pneumatic control on the tank body, equipped with sliding and tilting chair, complete with forex splashguard. The bathtub should be completed with the shower panel

. \ \					
Ì	Colours / Finishes	WT			
Code	AxBxC [mm]	Weight no.[kg]	Model	€ x 1pc.	€ x 3 pcs.
M74MCS01	780x1250x1055	135	801		

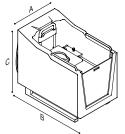
Fibreglass, Steel











800_SHOWER CUBICLE, EQUIPPED WITH BACKREST AND SUPPORT HANDLES MADE OF STAINLESS STEEL WITH **SATIN FINISH**

Shower cubicle with sliding and tilting chair, complete with forex splashguard.

R	/	Material	Fibreglass, Steel			
, 🔌		Colours / Finishes	WT			
Code	AxBxC [mm]	Weight no.[kg]	Model	€ x 1pc.	€ x 3 pcs.
M74MCS02	780x125	0x1055	135	802		

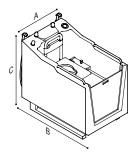












Code

M74MCS03

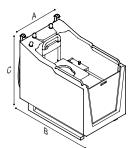
800_SHOWER CUBICLE WITH CONTROLS, INTEGRATED WITH TOILET, EQUIPPED WITH CHAIR WITH BACKREST AND SUPPORT HANDLES MADE OF STAINLESS STEEL WITH SATIN **FINISH**

	Material	Fibreglass, Steel			
	Colours / Finishes	WT			
AxBxC	[mm]	Weight no.[kg]	Model	€ v 1nc	€ x 3 pcs.
AXDXC	[IIIIII]	weight no.[kg]	Model	ex ipc.	e x 5 pcs.
780x13	63x1157	135	804		









800_SHOWER CUBICLE WITH CONTROL PANEL, EQUIPPED WITH BACKREST AND SUPPORT HANDLES MADE OF STAINLESS STEEL WITH SATIN FINISH

B		Material	Fibreglass, Steel			
	*	Colours / Finishes	WT			
Code	AxBxC [mm]	Weight no.[kg]	Model	€ x 1pc.	€ x 3 pcs.
M74MCS04	780x136	3x1157	135	805		-





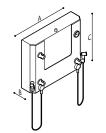
1000 SHOWER PANEL WITH SHOWER HEADS FOR WASHING AND DISINFECTING, EQUIPPED WITH FILLING UNIT



Material	Fibreglass
Colours / Finishes	WT

Code	AxBxC [mm]	Weight no.[kg]	Model	€ x 1pc.	€ x 3 pcs.
M74MHS02	650x190x500	9	1006		-





1000 SHOWER PANEL WITH SPECIFIC SHOWER HEADS FOR **DISINFECTION AND WASHING**

Material	Fibreglass	
Colours / Finishes	WT	
COIOGIS / I IIIISIICS		

Code	AxBxC [mm]	Weight no.[kg]	Model	€ x 1pc.	€ x 3 pcs.
M74MHS01	650x190x500	9	1003		







8000_SHOWER STRETCHER, WITH VARIABLE HEIGHT AND **INCLINATION, WITH HYDRAULIC MOVEMENT**

Maximum capacity 160 kg. Stroke in height of the top 350mm.





Material Steel, PVC

Colours / Finishes

Code	AxBxC [mm]	Weight no.[kg]	Model	€ x 1pc.	€ x 3 pcs.
M75NAH02	1269x580x773x1032		8800		











8000_SHOWER STRETCHER, WITH VARIABLE HEIGHT AND **INCLINATION, WITH HYDRAULIC MOVEMENT**

Maximum capacity 185 kg. Stroke in height of the top 480mm





Code	AxBxC [mm]	Weight no.[kg]	Model	€ x 1pc.	€ x 3 pcs.
M75NAE02	2206x768x640/950	103	8700		





Spare battery M75NFE03













8000_SHOWER STRETCHER, WITH VARIABLE HEIGHT AND **INCLINATION, WITH ELECTRIC MOVEMENT**

Maximum capacity 185 kg. Stroke in height of the top 480 mm.

М	ate	rial	

Steel, PVC

Colours / Finishes

Code	AxBxC [mm]	Weight no.[kg]	Model	€ x 1pc.	€ x 3 pcs.
M75NAE01	2160x780x1135	130	8600		





Spare battery M75NFE01



Wall battery charger

M75NFE02

M74MHS01

Shower panel







2004_LIFTABLE BATHTUB WITH CONTROL PANEL



Material	Fibreglass, Steel
Colours / Finishes	WT
Colours / Fillishes	

Code		AxBxC [mm]	Weight no.[kg]	Model	€ x 1pc.	€ x 3 pcs.
M74N	ABEO3	885x2021x1132/1712	130	2400		







2004_ LIFTABLE BATHTUB WITH CONTROL PANEL AND **HYDROMASSAGE FUNCTION**

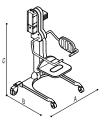
Material	Fibreglass, Steel
Colours / Finishes	WT

Code	AxBxC [mm]	Weight no.[kg]	Model	€ x 1pc.	€ x 3 pcs.
M74MBE04	885x2021x1132/1712	190	HMB		









8000 ELECTRIC CHAIR LIFT

The item is supplied complete with backrest, seat, pair of folding armrests with handle, for lateral containment. Maximum capacity 185 kg. Stroke in height of the top 600 mm.

The state of the s	1	Material	Steel, ABS			
		Colours / Finishes	WT			
Code	AxBxC [r	nm]	Weight no.[kg]	Model	€ х 1рс.	€ x 3 pcs.
M75NCE01	670x1010	0x1450/2050	79	8300		









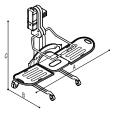
Code

M75NCE02

8000_ELECTRIC STRETCHER LIFT

The item is supplied complete with a pair of folding armrests for lateral containment. Maximum capacity 185 kg. Stroke in height of the top 600 mm.






	Material	Steel, ABS			
	Colours / Finishes	WT			
AxBxC [r	nm]	Weight no.[kg]	Model	€ x 1pc.	€ x 3 pcs.
1900/11	70x760x1450/2050	79	8400		







M75NFE02

More information on www.pontegiulio.com Safety design 217



TAPS AND FITTINGS

Functionality, reliability, hygiene and cost-efficiency are the most important characteristics of the collection of taps and fittings offered by Ponte Giulio. The offer includes: traditional taps with lever or pedal-operated, mechanical, thermostatic and electronic mixers, flush controls for urinals and toilets. A solution for different needs of use and scope, which all have in common the attention to saving water and energy.

More information on www.pontegiulio.com

Safety design 219

STANDARD_ SWAN NECK TAP WITH ELBOW LEVER

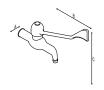




Code	AxBxC [mm]	Weight no.[kg]	€ x 1pc.	€ x 3 pcs.
H51GBS06	45x200x148	0.65		

STANDARD_ PROLONGED TAP WITH ELBOW LEVER





Material	Brass
Colours / Finishes	C1

Code	AxBxC [mm]	Weight no.[kg]	€ x 1pc.	€ x 3 pcs.
H51GAS03	55x205x145	0.50		

STANDARD_ COLUMN TAP WITH ELBOW LEVER





Material	Brass
Colours / Finishes	C1

Code	AxBxC [mm]	Weight no.[kg]	€ x 1pc.	€ x 3 pcs.
H51GAS04	48x215x307	0.90		

STANDARD_ TIMED MIXER





Material	Brass
Colours / Finishes	C1

Code	AxBxC [mm]	Duration of flow [s]	Weight no.[kg]	€ x 1pc.	€ x 3 pcs.
H51GCS13	48x160x97	15, not adjustable	0.65		

STANDARD_ TIMED SWAN NECK TAP





Material	Brass
Colours / Finishes	C1

Code	AxBxC [mm]	Duration of flow [s]	Weight no.[kg]	€ x 1pc.	€ x 3 pcs.
H51GCS02	48x160x97	15, not adjustable	0.65		

STANDARD_TAP FOR WALL-MOUNTING, TIMED





Material	Brass
Colours / Finishes	C1

Code	AxBxC [mm]	Duration of flow [s]	Weight no.[kg]	€ x 1pc.	€ x 3 pcs.
H51GCS05	34x147x77	15, not adjustable	0.4		

Safety design 221 More information on www.pontegiulio.com



STANDARD_PEDAL-OPERATED TAP FOR WALL-MOUNTING

To be completed with installation kit to be requested separately.



Material	Brass	
Colours / Finishes	C1	

Code	AxBxC [mm]	Weight no.[kg]	€ x 1pc.	€ x 3 pcs.
H51GFS06	64x275x200	0.9		

Installation kit



STANDARD_ PEDAL-OPERATED TAP FOR FLOOR-MOUNTING

To be completed with installation kit to be requested separately



Material	Brass	
Colours / Finishes	C1	

Code	AxBxC [mm]	Weight no.[kg]	€ x 1pc.	€ x 3 pcs.
H51GFS02	64x245x75	0.9		

Installation kit





STANDARD_TAP WITH BUTTON BUILT-INTO THE FLOOR, TIMED

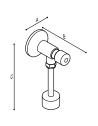


Material	Brass
Colours / Finishes	C1

Code	AxBxC [mm]	Duration of flow [s]	Weight no.[kg]	€ x 1pc.	€ x 3 pcs.
H51GFS01	115x115x62	15, not adjustable	0.7		





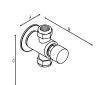


STANDARD_WALL-MOUNTED TAP WITH BUTTON, TIMED, FOR **URINAL**

Material	Brass
Colours / Finishes	C1

Code	AxBxC [mm]	Duration of flow [s]	Weight no.[kg]	€ х 1рс.	€ x 3 pcs.
H51GCS03	32x97x271	8, not adjustable	1.1		





STANDARD_WALL-MOUNTED TAP WITH EXTERNAL BUTTON, **TIMED, FOR SHOWER**

Material	Brass
Colours / Finishes	C1

Code	AxBxC [mm]	Duration of flow [s]	Weight no.[kg]	€ x 1pc.	€ x 3 pcs.
H51GCS06	55x88x71	15, not adjustable	0.6		





STANDARD_BUILT-IN WALL-MOUNTED TAP WITH BUTTON, **TIMED, FOR SHOWER**

Material	Brass
Colours / Finishes	C1

Code	AxBxC [mm]	Duration of flow [s]	Weight no.[kg]	€ x 1pc.	€ x 3 pcs.
H51GCS07	125x87x125	15, not adjustable	0.6		

More information on www.pontegiulio.com Safety design 223



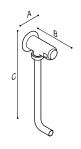
STANDARD BUILT-IN SINGLE-CONTROL MIXER FOR SHOWER, **EQUIPPED WITH ERGONOMIC LEVER**



Material	Brass
Colours / Finishes	C1

Code	AxBxC [mm]	Weight no.[kg]	€ x 1pc.	€ x 3 pcs.
H50GBS18	120x123x190	0.9		





STANDARD_FLOW METER WITH EXTERNAL BUTTON

Material	Brass
Colours / Finishes	C1

Code	AxBxC [mm]	Duration of flow [s]	Weight no.[kg]	€ x 1pc.	€ x 3 pcs.
H51GCS14	62x270x340/740	8, not adjustable	0.6		





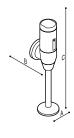
ELECTRONIC_ELECTRIC TAP M21 TOUCHLESS,

Tap with infrared sensor, adjustable hygienic rinse 12, 2h, 48 hours, 6V lithium battery which lasts up to 4 years.

Material	Brass
Colours / Finishes	C1

Code	AxBxC [mm]	Weight no.[kg]	€ x 1pc.	€ x 3 pcs.
H51GAE10	64x123x162	0.80		





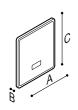
ELECTRONIC_EXTERNAL ELECTRONIC TAP FOR URINAL, TOUCH-FREE

External electronic tap for urinal U60, touch-free, with dynamic sensor, with photovoltaic cell and 6V lithium battery which lasts up to 6 years, solenoid valve, hygienic rinse 24 hours.

Material	Brass
Colours / Finishes	C1

Code	AxBxC [mm]	Weight no.[kg]	€ x 1pc.	€ x 3 pcs.
H51GAE07	53x77x360	1.1		





ELECTRONIC_BUILT-IN ELECTRONIC TAP FOR URINAL, CONTACT-FREE ACTIVATION

Built-in electronic tap with front plate made of stainless steel with satin finish, double infrared sensor, 6V lithium battery which lasts up to 4 years, solenoid valve, hygienic rinse 24/48 hours.

Material	Brass
Colours / Finishes	C1

Code	AxBxC [mm]	Weight no.[kg]	€ x 1pc. € x 3 pcs.
H51GAE09	120x28x140	0.6	



Installation kit for electronic tap (1)
Y51GISO1





STANDARD_SHOWER WITH TIMED SIPHON, WITH CHAIN OPERATION

Material	Brass	
Colours / Finishes	C1	

Code	AxBxC [mm]	Duration of flow [s]	Weight no.[kg]	€ x 1pc.	€ x 3 pcs.
H51GCS08	178x70x216	25, not adjustable	1.1		

More information on www.pontegiulio.com

Safety design 225





STANDARD_ SINGLE-PEDAL MIXER FOR FLOOR-MOUNTING

To be completed with installation kit to be requested separately. NOTE: by pressing the pedal progressively, you can obtain cold water, mixed water or hot water, respectively.

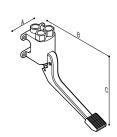
Material	Brass
Colours / Finishes	C1

Code	AxBxC [mm]	Weight no.[kg]	€ x 1pc.	€ x 3 pcs.
H51GFS04	86x245x75	0.9		

Installation kit







STANDARD SINGLE-PEDAL MIXER FOR WALL-MOUNTING

To be completed with installation kit to be requested separately. NOTE: by pressing the pedal progressively, you can obtain cold water, mixed water or hot water, respectively.

Material	Brass
Colours / Finishes	C1

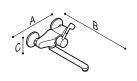
Code	AxBxC [mm]	Weight no.[kg]	€ x 1pc.	€ x 3 pcs.
H51GFS08	86x275x200	0.9		

Installation kit



ERGONOMIC WALL-MOUNTED SINGLE-CONTROL MIXER FOR WASHBASIN EQUIPPED WITH ERGONOMIC LEVER




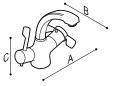


Material	Brass		
Colours / Finishes	C1		

Code	AxBxC [mm]	Weight no.[kg]	€ x 1pc. € x 3 pcs.
H51GBS05	220x200x215	0.80	



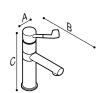




Material	Brass
Colours / Finishes	C1

Code	AxBxC [mm]	Weight no.[kg]	€ x 1pc.	€ x 3 pcs.
H50GDS11	183x173x225	0.80		





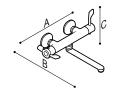
ERGONOMIC_SINGLE-CONTROL MIXER FOR WASHBASIN WITH SWIVEL SPOUT, EQUIPPED WITH ERGONOMIC LEVER

Material	Brass
Colours / Finishes	C1

Code	AxBxC [mm]	Weight no.[kg]	€ x 1pc.	€ x 3 pcs.
H50GBS27	42x152x280	0.80		







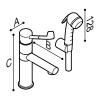
ERGONOMIC_WALL-MOUNTED THERMOSTATIC MIXER FOR **WASHBASIN, EQUIPPED WITH ERGONOMIC LEVERS**

Material	Brass	
Colours / Finishes	C1	

Code	AxBxC [mm]	Weight no.[kg]	€ x 1pc. € x 3 pcs.
H50GDS12	64x123x162	0.80	

More information on www.pontegiulio.com Safety design 227





Material	Brass
Colours / Finishes	C1

Code	AxBxC [mm]	Weight no.[kg]	€ x 1pc. € x 3 pcs.
H50GBS28	64x123x162	0.80	

Free passage or "push open" washbasin drain H52HAS24



The single-control mixer H50GBS38 has a high stem so that there is more space between the washbowl and the spout. It is equipped with a control for dispensing water from an external shower.







ERGONOMIC MIXER FOR WASHBASIN WITH REMOVABLE SHOWER



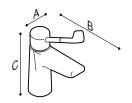
Material	Brass	
Colours / Finishes	C1	

Code	AxBxC [mm]	Weight no.[kg]	€ x 1pc. € x 3 pcs.
H50GBS29	64x123x162	0.80	



ERGONOMIC_MIXER FOR WASHBASIN, EQUIPPED WITH **ERGONOMIC LEVER**



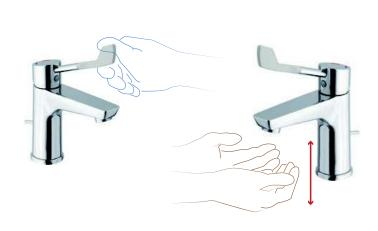


Material	Brass
Colours / Finishes	C1

Code	AxBxC [mm]	Weight no.[kg]	€ x 1pc.	€ x 3 pcs.
H50GBS14	64x123x162	0.80		

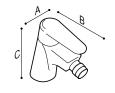
Free passage or "push open" washbasin drain H52HAS24

The single-control mixer H50GBS14 has a high stem so that there is more space between the washbowl and the spout. The presence of an ergonomic lever on the water opening control knob, significantly facilitates rotation even for people with motor or sensory deficits.



STANDARD_BIDET MIXER





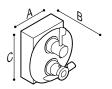
Material	Brass
Colours / Finishes	C1

Code	AxBxC [mm]	Weight no.[kg]	€ x 1pc. € x 3 pcs.
R39RUS26	64x123x162	0.80	

Free passage or "push open" washbasin drain H52HAS24



ERGONOMIC BUILT-IN THERMOSTATIC MIXER, EQUIPPED WITH ERGONOMIC LEVERS



Material	Brass
Colours / Finishes	C1

Code	AxBxC [mm]	Weight no.[kg]	€ x 1pc.	€ x 3 pcs.
H50GDS07	64x123x162	0.80		





ELECTRONIC_ TOUCH-FREE ELECTRONIC MIXER

Electronic mixer A10 basic touch-free, with double infrared sensor, solenoid valve, vandal-proof temperature adjustment, adjustable anti-burn protection, flexible intake hoses resistant to high pressure, adjustable hygienic rinse 12 or 24 hours, 6V lithium battery which lasts up to 4 years.

Material	Brass
Colours / Finishes	C1

Code	AxBxC [mm]	Weight no.[kg]	€ x 1pc.	€ x 3 pcs.
H51GBE02	60x203x186	0.9		







ELECTRONIC_TOUCH-FREE ELECTRONIC MIXER WITH PHOTOVOLTAIC CELL

Electronic mixer L10 comfort touch-free, with infrared sensor, solenoid valve, vandal-proof temperature adjustment, adjustable anti-burn protection, adjustable hygienic rinse 12 or 24 hours, flexible intake hoses resistant to high pressure, 6V lithium battery which lasts up to 4 years, complete with automatic drain.

Material	Brass	
Colours / Finishes	C1	

Code	AxBxC [mm]	Weight no.[kg]	€ x 1pc. € x 3 pcs.
H51GBE14	53x140x133		







ELECTRONIC TOUCH-FREE ELECTRONIC MIXER

Electronic mixer L10 comfort touch-free, with photovoltaic cell and 6V lithium battery which lasts up to 6 years, infrared sensor, solenoid valve, vandal-proof temperature adjustment, adjustable anti-burn protection, adjustable hygienic rinse 12 or 24 hours, flexible intake hoses resistant to high pressure, complete with automatic drain.

Material	Brass
Colours / Finishes	C1 ■■

Code	AxBxC [mm]	Weight no.[kg]	€ x 1pc.	€ x 3 pcs.
H51GBE15	53x140x133			







ELECTRONIC BASIC TOUCH-FREE ELECTRONIC MIXER

Electronic mixer M10 basic touch-free, with double infrared sensor, solenoid valve, temperature adjustment, adjustable anti-burn protection, adjustable hygienic rinse 12 or 24 hours, flexible intake hoses resistant to high pressure, 6V lithium battery which lasts up to 4 years.

Material	Brass
Colours / Finishes	C1

Code	AxBxC [mm]	Weight no.[kg]	€ x 1pc. € x 3 pcs.
H51GBE05	57x140x127		







ELECTRONIC TOUCH-FREE ELECTRONIC MIXER

Electronic mixer M10 basic touch-free, with double infrared sensor, solenoid valve, temperature adjustment, adjustable anti-burn protection, adjustable hygienic rinse 12 or 24 hours, flexible intake hoses resistant to high pressure, 230/6V mains power transformer.

Material	Brass	
Colours / Finishes	C1	

Code	AxBxC [mm]	Weight no.[kg]	€ x 1pc. € x 3 pcs.
H51GBE06	57x140x127		

Free passage or "push open" washbasin drain H52HAS24

More information on www.pontegiulio.com Safety design 🗸 231





ELECTRONIC_TOUCH-FREE ELECTRONIC MIXER

Electronic mixer GM10 public touch-free, with double infrared sensor, solenoid valve, temperature adjustment, adjustable anti-burn protection, adjustable hygienic rinse 12 or 24 hours, flexible intake hoses resistant to high pressure, 6V lithium battery which lasts up to 4 years.

Material	Brass	
Colours / Finishes	C1	

Code	AxBxC [mm]	Weight no.[kg]	€ x 1pc.	€ x 3 pcs.
H51GBE11	57x164x178	1.5		







ELECTRONIC TOUCH-FREE ELECTRONIC MIXER

Electronic mixer GM10 public touch-free, with double infrared sensor, solenoid valve, temperature adjustment, adjustable anti-burn protection, adjustable hygienic rinse 12 or 24 hours, flexible intake hoses resistant to high pressure, 230/6V mains power transformer.

Material	Brass
Colours / Finishes	C1

Code	AxBxC [mm]	Weight no.[kg]	€ x 1pc.	€ x 3 pcs.
H51GBE12	57x164x178			







ELECTRONIC ELECTRONIC MIXER WITH INFRARED SENSOR, TEMPERATURE ADJUSTMENT AND COLOURED LED INDICATORS

Electronic mixer with infrared sensor, temperature adjustment with coloured lighting, water jet lighting, welcome function with white lights, display with temperature and pressure indication, solenoid valve, flexible intake hoses resistant to high pressure, 230/6V mains supply.

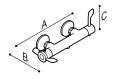
Material	Brass
Colours / Finishes	C1

Code	AxBxC [mm]	Weight no.[kg]	€ x 1pc.	€ x 3 pcs.
H51GBE10	189x202x163			-



ERGONOMIC_EXTERNAL THERMOSTATIC MIXER FOR SHOWER EQUIPPED WITH ERGONOMIC LEVER, FOR FACILITATED USE





Material	Brass
Colours / Finishes	C1 ■■

Code	AxBxC [mm]	Weight no.[kg]	€ x 1pc.	€ x 3 pcs.
H50GDS05	64x123x162	0.80		



ABS shower head with button equipped with flexible hose and support H51GHS01



Metal shower head with button equipped with flexible hose and hook H51GHS15



Ergonomic 3-jet shower head with flexible hose H51GHS54



The single-control mixer H50GDS05 is equipped with internal channelling that keeps the external body cool and does not burn on contact. The presence of ergonomic levers on the water opening control knob and of temperature adjustment, significantly facilitates rotation even for people with motor or sensory deficits.







ERGONOMIC_EXTERNAL MIXER FOR SHOWER, EQUIPPED WITH ERGONOMIC LEVER





Material	Brass	
Colours / Finishes	C1	

Code	AxBxC [mm]	Weight no.[kg]	€ x 1pc. € x 3 pcs.
H50GBS23	64x123x162	0.80	



ABS shower head with button equipped with flexible hose and support H51GHS01



Metal shower head with button equipped with flexible hose and hook H51GHS15



Ergonomic 3-jet shower head with flexible hose H51GHS54





ERGONOMIC_WALL-MOUNTED TIMED THERMOSTATIC MIXER WITH LEVER CONTROL

Equipped with timed tap with stop adjustable between 10 and 15 seconds

Material	Brass
Colours / Finishes	C1

Code	AxBxC [mm]	Weight no.[kg]	€ x 1pc.	€ x 3 pcs.
H51GDS07	269x310x67	1.9		



ABS shower head with button equipped with flexible hose and support H51GHS01

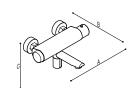


Metal shower head with button equipped with flexible hose and hook H51GHS15



Ergonomic 3-jet shower head with flexible hose H51GHS54





ELECTRONICTOUCH-FREE ELECTRONIC THERMOSTATIC MIXER FOR WASHBASIN

Electronic thermostatic mixer equipped with double infrared sensor, solenoid valve, temperature adjustment with anti-burn thermostatic cartridge, hygienic rinse 24 hours, 6V lithium battery which lasts up to 4 years.

Material	Brass
Colours / Finishes	C1

Code	AxBxC [mm]	Weight no.[kg]	€ x 1pc. € x 3 pcs.
H51GDE01	260x220x134		

STANDARD_FIXED SPOUT FOR WASHBASIN



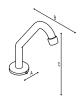


Material	Brass
Colours / Finishes	C1

Code	AxBxC [mm]	Weight no.[kg]	€ x 1pc.	€ x 3 pcs.
H51GGS02	54x150x110	0.70		

STANDARD_SWIVEL SPOUT FOR WASHBASIN





H51GGS03

	Material	Brass	
	Colours / Finishes	C1	
50x150x	190	0.30	

STANDARD_WALL-MOUNTED FIXED SPOUT





H51GGS07

	Material	Brass	
	Colours / Finishes	C1	
70x175x7	70	0.50	





ELECTRONIC_TOUCH-FREE ELECTRONIC SPOUT

Electronic mixer G10 comfort touch-free, with mixing, double infrared sensor, solenoid valve, vandal-proof temperature adjustment, adjustable anti-burn protection, adjustable hygienic rinse 12 or 24 hours, flexible intake hoses resistant to high pressure, 6V lithium battery which lasts up to 4 years, complete with automatic drain.

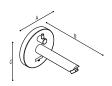
Material	Brass
Colours / Finishes	C1

Code	AxBxC [mm]	Weight no.[kg]	€ x 1pc.	€ x 3 pcs.
H51GBE07	57x185x255			

More information on www.pontegiulio.com

Safety design 235





ELECTRONIC_TOUCH-FREE BUILT-IN ELECTRONIC SPOUT

Electronic spout WV10 basic touch-free, to be built into wall, double infrared sensor, solenoid valve, temperature adjustment, adjustable anti-burn protection, adjustable hygienic rinse 12 or 24 hours, 6V lithium battery which lasts up to 4

	Colours / Finishes	C1		
Code	AxBxC [mm]	Weight no.[kg]	€ x 1pc.	€ x 3 pcs.
H51GBE08	130x160x130			

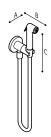
Brass





Installation kit for electronic tap Y51GIS02





STANDARD_HYDRO BRUSH

Material

Material	Brass		
Colours / Finishes	C1		

Code	AxBxC [mm]	Weight no.[kg]	€ x 1pc.	€ x 3 pcs.
H51GHS32	64x123x162	0.80		



WE OFFER MANY SOLUTIONS TO REDEVELOP THE BATHROOM **ACCORDING TO** YOUR STYLE, SAFETY AND SAVINGS REQUIREMENTS. WE PRODUCE IN A SUSTAINABLE WAY TO LIVE BETTER.

Life Caring design

AIDS Grab bars and supports

	Prestigio +	P. 246					
	Solo	P. 254					
p——	■ Hug	P. 262					
	Family	P. 264					
SEATS Shower chairs, stools and benches							

Chairs, stools and benches

Folding seats

P. 269

P. 270

BATHROOM FIXTURES Toilets, bidets, washbasins, tanks and sanitary modules

0	Rossari	P. 277
	470	P. 279
	Acca50F	P. 281
	Hug	P. 283
	Family	P. 286
	Cloud	P. 287
	-	P. 292

SHOWER Shower bases, cubicles and accessories

MIRRORS Mirrors and lighting





P. 325

P. 303 Shower cubicle

TAPS AND FITTINGS Spouts, taps, mixers







P. 329

BATHTUBS Aid systems for hygiene



P. 318

P. 310

More information on www.pontegiulio.com Life Caring design 243



Aids Grab bars and supports

Being "bathroom safety experts", we wanted to interpret the concept of caring for oneself and others by looking for solutions that would be not only durable and reliable but also pleasing to the eye and touch. We took the first step by taking care of the object that is usually used for safety in the bathroom, in private and public contexts: the grab bar.

More information on www.pontegiulio.com Life Caring design 245

PESTIGIO+


Prestigio+ is a line of aids developed mainly to meet adaptability, scalability and customisation requirements; the choice of adopting a simple "cylinder", instead of the classic flange system for wall fixing, and the shape with a cut end, determine its essential and minimalist features. "Prestigio+" aids are elegant, compact and sturdy, they meet the most stringent standards and are made using high quality raw materials. Available in the following versions: single straight, corner, for corner, with or without vertical support. The body of these aids, made of AISI304 stainless steel, guarantees a safe support for anyone using them; they are available with a polished or matte finish or with epoxy powder treatment. "Prestigio+" aids are mainly designed for use in hotel bathrooms, but their simplicity and elegance also make them suitable for private environments.



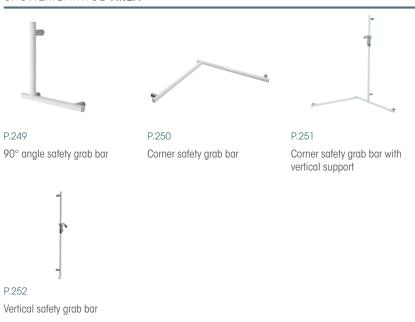
FIXING SYSTEM

The straight, corner grab bars and grab bars for corners feature a cylinder - ø 31 mm - for wall mounting. In this way, fixing is guaranteed with a single screw, with limited "damage" to the wall.

WASHBASIN AREA



SHOWER/BATHTUB AREA







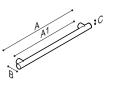








PRESTIGIO+ (HUG)_STRAIGHT SAFETY GRAB BAR



Material	Stain	tainless steel, ABS, Aluminium									
Colours / Finishes	D8	WE	P5			DM		N2		E2	E3
	E4	E5	E6	E7							

	Code	AxBxC [mm]	A1	Weight no.[kg]	Load [kg]	€ x 1pc.	€ x 3 pcs.
	Epoxy-polyester	powder finish and su	rface treatmen	ts: D8-WE-P5-R2-0	39-DM-N2		
*	G18UAS32xx	386x82x32	280	0.78	150		
*	G18UAS33xx	486x82x32	380	0.88	150		
*	G18UAS34xx	586x82x32	480	0.98	150		
*	G18UAS35xx	686x82x32	580	1.08	150		
*	G18UAS37xx	906x82x32	800	1.30	150		
	G18UAS38xx	1006x82x32	900	1.46	120		
	G18UAS39xx	1306x82x32	1200	1.95	120		
	Electro-chemical	treatments: C1 chrom	ne-plated				
*	G18UAS32xx	386x82x32	280	0.78	150		
*	G18UAS33xx	486x82x32	380	0.88	150		
*	G18UAS34xx	586x82x32	480	0.98	150		
*	G18UAS35xx	686x82x32	580	1.08	150		
*	G18UAS37xx	906x82x32	800	1.30	150		
	G18UAS38xx	1006x82x32	900	1.46	120		
	G18UAS39xx	1306x82x32	1200	1.95	120		
	Electro-chemical	treatments: E1-E2-E3-	-E4-E5-E6-E7				
*	G18UAS32xx	386x82x32	280	0.78	150		
*	G18UAS33xx	486x82x32	380	0.88	150		
*	G18UAS34xx	586x82x32	480	0.98	150		
*	G18UAS35xx	686x82x32	580	1.08	150		
*	G18UAS37xx	906x82x32	800	1.30	150		
	G18UAS38xx	1006x82x32	900	1.46	120		
	G18UAS39xx	1306x82x32	1200	1.95	120		



Shelf for installation on horizontal safety grab bar

F47ANM10W3

Life Caring design 247 More information on www.pontegiulio.com









Code

G18UAS41xx

G18UAS41xx

G18UAS41xx

PRESTIGIO+ (HUG)_ VERTICAL SAFETY GRAB BAR, 175 CM.

	Material	Stainl	Stainless steel, ABS, Aluminium										
	Colours / Finishes	D8	WE	P5	R2	G9	DM	C1	N2	E1	E2	E3	
	Colodistitinistics	E4	E5	E6	E7								
		-	_										
AxBxC [m	nm] A1			Weigl	ht no.[kg]	Load	[kg]	4	€ x 1pc.	. €	x 3 pcs.	
powder fi	nish and surfa	ce treatn	nents	: D8-V	VE-P5-	R2-G	9-DM	-N2					
32x82x17	56			2.2			100						

100

100

2.2

2.2

Container to be installed on vertical grab bar
F47ANSO1xx

The container - F47ANS01 - made of medium density polyurethane, can be installed on any vertical grab bar. Easily removable and adaptable in height, it can be used in any corner of the bathroom, also thanks to its simple shapes and removal.

Available in 3 colours.











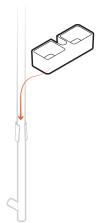
Electro-chemical treatments: C1 chrome-plated

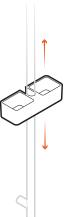
32x82x1756

32x82x1756

Electro-chemical treatments: E1-E2-E3-E4-E5-E6-E7

Epoxy-polyester powder





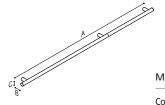
Y90SES61

© Ponte Giulio - Price list 20/2020



PRESTIGIO+ (HUG)_ STRAIGHT SAFETY GRAB BAR WITH THREE WALL ANCHORS, SUITABLE TO HOLD CABINETS, 175 CM.





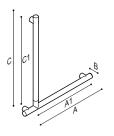
Material	Stainl	ess ste	el, ABS	S, Alum	inium	١			
Colours / Finishes	D8	WE	P5	R2		DM	N2	E2	E3
	E4	E5	E6	E7				 	

Code	AxBxC [mm]	A1	Weight no.	[kg] Load [kg]	€ x 1pc.	€ x 3 pcs.			
Epoxy-polyester	-R2-G9-DM-N2								
G18UAS40xx	1756x82x32		2.3	120					
Electro-chemica									
G18UAS40xx	1756x82x32		2.3	120					
Electro-chemical treatments: E1-E2-E3-E4-E5-E6-E7									
G18UAS40xx	1756x82x32		2.3	120					









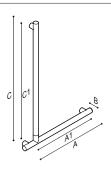
PRESTIGIO+ (HUG)_ 90° ANGLE SAFETY GRAB BAR

Material	Stain	Stainless steel, ABS, Aluminium									
Colours / Finishes	D8	WE	P5	R2	G9		C1	N2		E2	E3
	E4	E5	E6	E7							

	Code	AxBxC [mm]	A1xC1	Weight no	.[kg] Load [kg]	€ x 1pc.	€ x 3 pcs.
1	Epoxy-polyeste	er powder finish an	d surface treatm	ents: D8-WE-P!	5-R2-G9-DM-N2		
RH	G18UBR34xx	406x82x403	300x334	1.20	150		
LH	G18UBL34xx	406x82x403	300x334	1.20	150		
1	Electro-chemic	al treatments: C1 cl	nrome-plated				
RH	G18UBR34xx	406x82x403	300x334	1.20	150	on request	-
LH	G18UBL34xx	406x82x403	300x334	1.20	150	on request	-
1	Electro-chemic	al treatments: E1-E2	2-E3-E4-E5-E6-E7 [0	ONLY ON REQUI	EST]		
RH	G18UBR34xx	406x82x403	300x334	1.20	150	on request	-
LH	G18UBL34xx	406x82x403	300x334	1.20	150	on request	-

Life Caring design 249 More information on www.pontegiulio.com





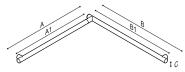
PRESTIGIO+ (HUG)_ 90° ANGLE SAFETY GRAB BAR



	Code	AxBxC [mm]	A1xC1	Weight no	o.[kg] Load [kg]	€ x 1pc.	€ x 3 pcs.						
1	Epoxy-polyeste												
RH	G18UBR35xx	406x82x603	300x534	1.40	150								
LH	G18UBL35xx	406x82x603	300x534	1.40	150								
1	Electro-chemical treatments: C1 chrome-plated												
RH	G18UBR35xx	406x82x603	300x534	1.40	150	on request	-						
LH	G18UBL35xx	406x82x603	300x534	1.40	150	on request	-						
1	Electro-chemic	al treatments: E1-E2	2-E3-E4-E5-E6-E7										
RH	G18UBR35xx	406x82x603	300x534	1.40	150	on request	-						
LH	G18UBL35xx	406x82x603	300x534	1.40	150	on request	-						







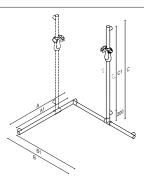


Material	Stainl	ess ste	el, ABS	S, Alum	ninium	1				
Colours / Finishes	D8	WE	P5	R2	G9	DM	N2	E1	E2	E3
	E4	E5	E6	E7						

PRESTIGIO+ (HUG)_ CORNER SAFETY GRAB BAR

Code	AxBxC [mm]	A1xB1	Weight no.[kg]	Load [kg]	€ x 1pc.	€ x 3 pcs.				
Epoxy-polyester										
G18UBS31xx	803x803x32	684x750	2.10	150						
Electro-chemical treatments: C1 chrome-plated										
G18UBS31xx	803x803x32	684x750	2.10	150	on request					
Electro-chemical treatments: E1-E2-E3-E4-E5-E6-E7										
G18UBS31xx	803x803x32	684x750	2.10	150	on request					





PRESTIGIO+ (HUG) CORNER SAFETY GRAB BAR WITH **VERTICAL SUPPORT WITH ERGONOMIC SHOWER HOLDER IN CHROME FINISH**

Material	Stainl	ess ste	el, ABS	S, Alum	inium	١			
Colours / Finishes	D8	WE	P5	R2		DM	N2	E2	E3
	E4	E5	E6	E7				 	

Code	AxBxC [mm]	A1	Weight no.[kg] Load [kg]	€ x 1pc.	€ x 3 pcs.				
Epoxy-polyeste	G9-DM-N2									
G18UES30xx	803x803x1200	734x750x1031	3.77	150						
Electro-chemical treatments: C1 chrome-plated										
G18UES30xx	803x803x1200	734x750x1031	3.77	150	on request					
Electro-chemical treatments: E1-E2-E3-E4-E5-E6-E7										
G18UES30xx	803x803x1200	734x750x1031	3.77	150	on request					



Ergonomic shower holder Y87J0S04xx

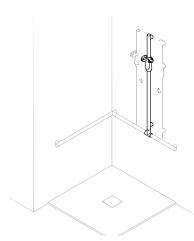
Shower head H51GHS35



Flexible hose for shower head cm 175

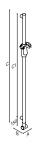
H51GHS36

The vertical support of the corner safari grab bar - G18UES30 during installation, before final fixing, can be freely moved along the length of the two horizontal bars in order to choose the best position according to the shower area and the needs of those who will use it.









PRESTIGIO+ (HUG)_VERTICAL SUPPORT EQUIPPED WITH ERGONOMIC SHOWER HOLDER IN CHROME FINISH. TO BE **INSTALLED ON STRAIGHT OR CORNER SAFETY GRAB BARS**

Can be installed on straight supports and on supports for corner.

Material	Stainless steel, ABS, Aluminium										
Colours / Finishes	D8	WE	P5	R2		DM		N2		E2	E3
	E4	E5	E6	E7							

Code	AxBxC [mm]	A1	Weight no.	[kg] Load [kg]	€ x 1pc.	€ x 3 pcs.				
Epoxy-polyester										
G18UWS31xx	44x82x1204	1031	1.80	150						
Electro-chemical treatments: C1 chrome-plated										
G18UWS31xx	44x82x1204	1031	1.80	150	on request					
Electro-chemical treatments: E1-E2-E3-E4-E5-E6-E7										
G18UWS31xx	44x82x1204	1031	1.80	150	on request					



Ergonomic shower holder

H51GHS35









PRESTIGIO+ (HUG)_ VERTICAL SAFETY GRAB BAR WITH **ERGONOMIC SHOWER HOLDER IN CHROME FINISH**

Shower head

Material	Stainless steel, ABS, Aluminium										
Colours / Finishes	D8		P5			DM				E2	E3
	E4	E5	LU	E7							

Code	AxBxC [mm]	A1	Weight no	[kg] Load [kg]	€ x 1pc.	€ x 3 pcs.				
Epoxy-polyester										
G18UOS31xx	32x82x1256	1150	1.67	150						
Electro-chemical treatments: C1 chrome-plated										
G18UOS31xx	32x82x1256	1150	1.67	150	on request					
Electro-chemical treatments: E1-E2-E3-E4-E5-E6-E7										
G18UOS31xx	32x82x1256	1150	1.67	150	on request					



Ergonomic shower holder



Flexible hose for shower head cm 175 H51GHS36



SOLO

Minimalist and rational, the SOLO line offers innovative safety grab bars that can be connected directly to a water supply. In addition to offering the security of a certified tensile strength of 150 kgs, these items are real shower columns and shower sets to be installed in new buildings or to replace old products, because all of the items of this line feature an original water inlet system that can indistinctly exploit one of the two flange systems they have, in order to offer greater freedom of choice, in the event of a pre-existing outlet, all without interventions on the brickwork or plumbing. The line also includes horizontal and vertical grab bars and footrests.





THE FLANGE SYSTEM

SOLO shower columns and shower sets are secured to the wall by a flange system that uses an AISI304 stainless steel flange ø 80 mm. One of these is designed to allow for the passage of a threaded fitting with a quick coupling - made of brass to connect it to the water supply and to secure it to the grab bar body. The other flanges have a special pin, equipped with a quick coupling, used to secure the grab bar body, while sealing the unused inlet.

The grab bars, both in the vertical and in the horizontal version, feature a flange system that uses an AISI304 stainless steel flange ø 58 mm. - equipped with an ABS counter-flange and a stainless steel flange cover ø 65 mm.



SHOWER/BATHTUB AREA



P.255

Safe shower column with horizontal grab bar



P.257

Safe shower column with horizontal grab bar and mixer



P.258

Safe shower set



Safe shower set with horizontal grab bar



P.259

P.260

Footrest

Safety grab bar with hand-shower holder



P.260

P.256

P.257

P.258

Safe shower column with

Safe shower column with

horizontal grab bar

Vertical safety grab bar







P.256

Safe shower column with mixer and spout



P.255

Safe shower column



P.259

Safety grab bar



P.260

Safety grab bar with water outlet for shower head



Safety shower rod Ø 20









SOLO SAFE SHOWER COLUMN WITH STAINLESS STEEL BODY

Safe shower column with stainless steel body - diameter 32 mm., equipped with "Double Water Inlet" system. Featuring a directable shower head and a 3-jet handheld shower - diameter 130 mm, with sliding support and anti-twist flexible hose - length 150 cm.

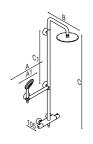
In accordance with ADA guidelines

Material	Stainless steel, ABS
Colours / Finishes	N1 N2

Code	AxBxC [mm]	C1	Weight no.[kg]	Load [kg]	€ x 1pc.	€ x 3 pcs.
With stainless steel shower head - ø 240 mm.						
H51GJS03xx	244x513x919	650	5	150		
With ABS show	With ABS shower head - ø 250 mm.					
H51GJS02xx	250x518x919	650	5	150		







SOLO_SAFE SHOWER COLUMN WITH STAINLESS STEEL BODY

Safe shower column with stainless steel body - diameter 32 mm. Equipped with "Double Water Inlet" system. Featuring an adjustable shower head and a 3-jet hand shower - diameter 130 mm, with sliding hand-shower holder and anti-twist flexible hose - length 150 cm. The item has a structure with a 32 mm diameter. Featuring an adjustable shower head and a 3-jet hand shower - diameter 130 mm, with with sliding hand-shower holder and anti-twist flexible hose - length 150 cm. Complete with thermostatic mixer and horizontal grab bar on the right or left, with hand-shower holder.

Material	Stainless steel, ABS
Colours / Finishes	N1 N2

	Code	AxBxC [mm]	A1xC1	Weight no.[kg]	Load [kg]	€ x 1pc.	€ x 3 pcs.
LH 🕇	With stainless	steel shower head -	ø 240 mm.				
‡	H51GLL04xx	551x548x1283	300x650	8.4	150		
RH 2	H51GLR04xx	551x548x1283	300x650	8.4	150		
.Н. +	With ABS show	wer head - ø 250 m	m.				
1	F H51GLL02xx	551x553x1283	300x650	8.4	150		
RH T	H51GLR02xx	551x553x1283	300x650	8.4	150		
입							



Left solid surface shelf

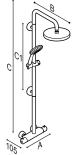
F47ANL14W3











SOLO_SAFE SHOWER COLUMN WITH STAINLESS STEEL BODY

The item has a structure with a 32 mm diameter. Featuring an adjustable shower head and a 3-jet hand shower - diameter 130 mm with sliding hand-shower holder and anti-twist flexible hose - length 150 cm Complete with thermostatic

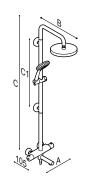
Material	Stainless steel, ABS
Colours / Finishes	N1 N2

•						
Code	AxBxC [mm]	C1	Weight no.[kg]	Load [kg]	€ x 1pc.	€ x 3 pcs.
With stainless steel shower head - ø 240 mm.						
H51GLS04xx	303x548x1336	150x650	8.0	150		
With ABS shower head - ø 250 mm.						
H51GLS02xx	303x553x1336	150x650	8.0	150		









SOLO SAFE SHOWER COLUMN WITH STAINLESS STEEL BODY

The item has a structure with a 32 mm diameter. Featuring an adjustable shower head and a 3-jet hand shower - diameter 130 mm with sliding hand-shower holder and anti-twist flexible hose - length 150 cm Complete with thermostatic mixer with spout for bathtub.

Material	Stainless steel, ABS
Colours / Finishes	N1 N2

Code	AxBxC [mm]	C1	Weight no.[kg]	Load [kg]	€ x 1pc.	€ x 3 pcs.
With stainless steel shower head - ø 240 mm.						
H51GLS05xx	303x548x1336	150x650	8.3	150		
With ABS shower head - ø 250 mm.						
H51GLS03xx	303x553x1336	150x650	8.3	150		



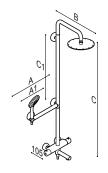
In the shower column for bathtub - H51GLS05/03 H51GLL (R) 05 H51GLL (R) 03 - the passage of water can be of type with a single knob, so that it can come out from the shower head or alternatively from the handheld shower or from the spout used to fill the bathtub. The thermostatic mixer keeps the set temperature constant, preventing it from accidentally rising above 38°C.





© Ponte Giulio - Price list 20/202





SOLO SAFE SHOWER COLUMN WITH STAINLESS STEEL BODY **AND SPOUT**

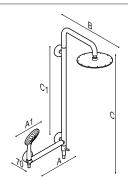
The item has a structure with a 32 mm diameter. Featuring an adjustable shower head and a 3-jet hand shower - diameter 130 mm - with anti-twist flexible hose - length 150 cm. Complete with thermostatic mixer with bathtub spout and horizontal grab bar - on the right or left - with hand-shower holder.

Material	Stainless steel, ABS
Colours / Finishes	N1 N2

	Code	AxBxC [mm]	A1xC1	Weight no.[kg]	Load [kg]	€ x 1pc.	€ x 3 pcs.
LH 🕇	With stainless s	teel shower head - s	ø 240 mm.				
ļ.	H51GLL05xx	552x548x1336	300x650	9	150		
RH	H51GLR05xx	552x548x1336	300x650	9	150		
+	With ABS show	er head - ø 250 mm	۱.				
	H51GLL03xx	552x553x1336	300x650	9	150		
RH T	H51GLR03xx	552x553x1336	300x650	9	150		
8							







SOLO_ SAFE SHOWER COLUMN WITH STAINLESS STEEL BODY

The item has a structure with a 32 mm diameter, equipped with a "Double Water Inlet" system. Featuring an adjustable shower head and a 3-jet hand shower diameter 130 mm - with sliding support and anti-twist flexible hose - length 150 cm. Complete with horizontal grab bar - on the right or left - with hand-shower

Material	Stainless steel, ABS
Colours / Finishes	N1 N2

	Code	AxBxC [mm]	A1xC1	Weight no.[kg]	Load [kg]	€ x 1pc.	€ x 3 pcs.
LH 🕇	With stainless st	eel shower head - ø 2	240 mm.				
Ļ\$	H51GJL03xx	520x514x919	300x650	5.1	150		
RH	H51GJR03xx	520x514x919	300x650	5.1	150		
	With ABS showe	er head - ø 250 mm.					
LH L	H51GJL02xx	525x519x919	300x650	5.1	150		
RH +	H51GJR02xx	525x519x919	300x650	5.1	150		
۲.							

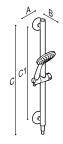


More information on www.pontegiulio.com Life Caring design









SOLO_SAFE SHOWER SET WITH STAINLESS STEEL BODY

Safe shower set with stainless steel body - diameter 32 mm., equipped with "Double Water Inlet" system. Featuring a 3-jet hand shower - diameter 130 mm with sliding support and anti-twist flexible hose - length 150 cm. In accordance with ADA guidelines

Material	Stainless steel, ABS
Colours / Finishes	N1 N2

Code	AxBxC [mm]	C1	Weight no.[kg]	Load [kg]	€ x 1pc.	€ x 3 pcs.
H51G0S01xx	179x204x735	650	2.5	150		

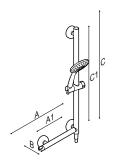












SOLO SAFE SHOWER SET WITH STAINLESS STEEL BODY

Safe shower set with stainless steel body - diameter 32 mm., equipped with "Double Water Inlet" system. Featuring a 3-jet hand shower - diameter 130 mm - with sliding hand-shower holder and anti-twist flexible hose - length 150 cm. Complete with horizontal grab bar - right or left - with hand shower holder. In accordance with ADA guidelines

Material	Stainless steel, ABS
Colours / Finishes	N1 N2

	Code	AxBxC [mm]	A1xC1	Weight no.[kg]	Load [kg]	€ x 1pc.	€ x 3 pcs.
†。	H51G0L01xx	469x204x735	300x650	3.2	150		
†	H51GOR01xx	469x204x735	300x650	3.2	150		
0							

Right solid surface Left solid surface shelf shelf. F47ANR12W3 F47ANL12W3



Y90SES61





SOLO SAFETY GRAB BAR

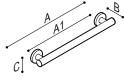
Grab bar with stainless steel body - diameter 32 mm. - with cut ends, equipped with two 64 mm diameter fixing flanges.

Material	Stainless steel, ABS
Colours / Finishes	N1 N2

Code	AxBxC [mm]	A1	Weight no.[kg] Lo	ad [kg] € x 1pc.	€ x 3 pcs.
G18UQS03xx	471x70x65	406	9 15	0	







SOLO SAFETY GRAB BAR

Grab bar with stainless steel body - diameter 32 mm. - with cut ends, equipped with two 64 mm diameter fixing flanges.



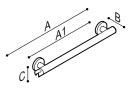


Material St	Stainless steel, ABS
Colours / Finishes	N1 N2

Code	AxBxC [mm]	A1	Weight no	.[kg] Load [kg]	€ x 1pc.	€ x 3 pcs.
G18UQS04xx	572x70x65	508	9	150		







SOLO SAFETY GRAB BAR WITH SHOWER HOLDER

Grab bar with stainless steel body - diameter 32 mm. - with cut ends, one of which featuring a hand shower holder connection. Equipped with two 64 mm diameter fixing flanges.

	3



C	ode	AxBxC [mm]	A1	Weight no.[kg]	Load [kg]	€ x 1pc.	€ x 3 pcs.
G1	18UQL05xx	687x70x65	610	9	150		
G1	18UQR05xx	687x70x65	610	9	150		



Water intake H51GIS02xx



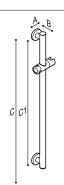












SOLO_VERTICAL SAFETY GRAB BAR.

Grab bar with stainless steel body - diameter 32 mm. - with cut ends, equipped with two 64 mm diameter fixing flange.

Material	Stainless steel, ABS
Colours / Finishes	N1 N2

Code	AxBxC [mm]	C1	Weight no.[kg	Load [kg]	€ x 1pc.	€ x 3 pcs.
G18UQS08xx	65x70x877	813	2.3	150		



Water intake













SOLO_SAFETY GRAB BAR WITH WATER OUTLET AND HAND-SHOWER HOLDER

Grab bar with stainless steel body - diameter 32 mm. - with cut ends, one of which featuring a hand-shower holder connection. Equipped with hand-shower and anti-twist flexible hose - length 150 cm. Wall anchoring guaranteed by two 80 mm diameter fixing flanges, one of which serves as water inlet too.

Material	Stainless steel, ABS
Colours / Finishes	N1 N2

LH	Code	AxBxC [mm]	A1	Weight no.[kg]	Load [kg]	€ x 1pc.	€ x 3 pcs.
~	G18UGL03xx	384x70x670	236	2	150		
RH 🛌	G18UGR03xx	384x70x670	236	2	150		





SOLO_FOOTREST

Footrest with stainless steel body - diameter 32 mm. - with cut ends. Wall anchoring guaranteed by two 80 mm diameter fixing flanges.



Material	Stainless steel, ABS					
Colours / Finishes	N1 N2					

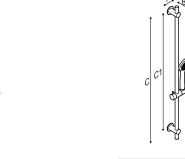
Code	AxBxC [mm]	A1	Weight no.[l	kg] Load [kg]	€ x 1pc.	€ x 3 pcs.
G18UGS01xx	265x108x80	180	1.5	150		

Y90SES61

© Ponte Giulio - Price list 20/2020







SOLO_SAFETY SHOWER ROD Ø20 CAPACITY 100 KG.

Safety shower rod with stainless steel body - diameter 20 mm. -. Wall anchoring guaranteed by two 30 mm diameter cylinders, one of which sliding to allow for installation using pre-existing holes.

Material	Stainless steel, ABS
Colours / Finishes	N1 N2

Code	AxBxC [mm]	C1	Weight r	no.[kg] Load [kg]	€ x 1pc.	€ x 3 pcs.
F18U0S01xx	49x66x902	800	2	100		







Shower holder H51GIS04xx







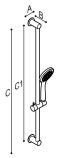


Flexible hose H51GHS48









SOLO_SAFETY SHOWER ROD Ø20 CAPACITY 100 KG.

Safety shower rod with stainless steel body - diameter 20 mm. -. Wall anchoring guaranteed by two 30 mm diameter cylinders.

Material	Stainless steel, ABS
Colours / Finishes	N1 N2

[4	Colours / Finishes N1 N2
1	

Code AxBxC [mm] A1xB1xC1 Weight no.[kg] Load [kg] € x 1pc. € x 3 p F18U0S02xx 30x66x830 800 2 100	Water intake with	Showe	er holder	Flange	e disc option	Hand-sh	ower Ø130
Code AxBxC [mm] A1xB1xC1 Weight no.[kg] Load [kg] $\notin x 1pc$. $\notin x 3p$	F18U0S02xx	30x66x830	800	2	100		
	Code	AxBxC [mm]	A1xB1xC1	Weight	no.[kg] Load [kg]	€ x 1pc.	€ x 3 pcs.





H51GIS03xx



H51GIS04xx









HUG

The "HUG" folding arm is characterised by an essential shape, so much that it is suitable for installation either in elegant or functional bathrooms. It is extremely practical, due to the fact that it can be removed from the wall, to offer a context free of aids and therefore suitable both for places where assistance

is required and for hotels. This product is the first of its kind to be offered by Ponte Giulio as a "design-for-all" item for the

The body of the support is made of aluminium and it is available with three finishes with epoxy-polyester power and with a polished chrome treatment. The item can be equipped with a soft arm rest padding, made of polyurethane, and a toilet roll holder, made of stainless steel.





THE FLANGE SYSTEM

Unlike any other folding grab bar offered by Ponte Giulio, for this item there is a wall mounted stainless steel bracket on which a flange is inserted, which integrates a plate and a hinged joint that allows for the arm to be folded.

This system allows for the grab bar to be removed, leaving just the bracket attached to the wall. Once the grab bar has been removed, the bracket can be concealed by covering it with a plastic casing, available in four finishes, the same as the grab bar.

TOILET, BIDET, URINAL AREA



P.263 Removable folding arm









HUG REMOVABLE FOLDING ARM

The item can be removed without using specific tools.



Material	ABS, Aluminium
Arm colours XX	C1 PB WE DD
Plate colours XX	C1 PB WE D4

Code	AxBxC [mm]	A1	Weight no	.[kg] Load [kg]	€ x 1pc.	€ x 3 pcs.
Epoxy-polyester	powder finish: \	WE, PB, DD				
G18JCS07 xx XX	100x600x120		2.7	150		
G18JCS08 xx XX	100x700x120		3	150		
G18JCS09 xx XX	100x850x120		3.40	150		
Electro-chemica	l treatments: C1	chrome-plated				
G18JCS07 xx XX	100x600x120		2.7	150		
G18JCS08 xx XX	100x700x120		3	150		
G18JCS09 xx XX	100x850x120		3.40	150		

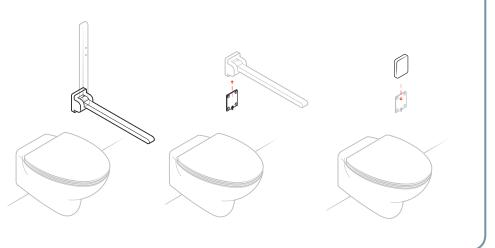


NOTE

The support arm can be chosen independently of the colour of the plate covers. When ordering, please indicate the colour of the arm, replacing xx with your preferred reference. In the same way, replace XX with your preferred reference. Both are in the table next to the drawing.

- xx refers to the colours of the arm
- XX refers to the colours of the plate cover

The folding arm - G18JCS07/08/09 - is anchored to the wall by means of a plate. The arm itself is fixed to a half-plate, equipped with a joint. This technical choice allows for the support to be easily removed from the wall anchoring plate. Once the support has been removed, the wall plate, which remains attached to the wall, can be protected by an elegant ABS cover.



FAMILY

The "Family" line has been designed with the desire to make a simple grab bar "multi-use". For basic straight bars, which can be used as simple towel holders, can turn into furnishing accessories, integrating shelves, hooks or other functional elements. The body, made with a square section AISI304 stainless steel profile,

equipped with a simple cylinder for wall mounting, makes these items refined in their simplicity, for use mainly in the home.



FLANGE SYSTEM

The grab bars features a cylinder "system" for wall mounting; in this way, fixing is guaranteed with a single screw, with limited "damage" to the wall. Most of all, this allows for a refined and extremely "minimal" aesthetic result, while maintaining an important load-bearing capacity.

WASHBASIN AREA

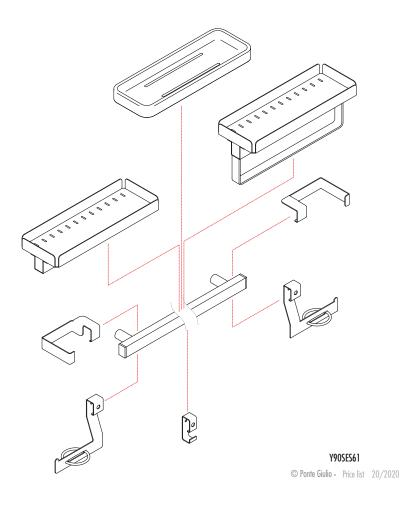


P.265 Straight safety grab bar

SHOWER/BATHTUB AREA



P.265 Vertical safety grab bar

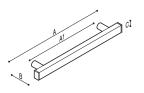


arm





FAMILY_STRAIGHT SAFETY GRAB BAR





Code	AxBxC [mm]	A1	Weight no.[kg]	Load [kg]	€ x 1pc.	€ x 3 pcs.
G18JASO1C1	300x65x30	214	0.55	150		
G18JASO2C1	400x65x30	314	0.65	150		
G18JASO4C1	600x65x30	514	0.86	150		
G18JASO7C1	900x65x30	814	1.15	150		

Crutch holding element, Right F18AKR02xx	Crutch holding element, Left F18AKL02xx	7.	Towel hook F18AKS01xx	Shelf with towel of F18ANS03xx
(1) Acrylic stone shelf	Toilet roll holder, Right		Toilet roll holder, Left	



(1) Acrylic stone shelf (only W3) F18ANM05xx



Toilet roll holder, Right









F18AGL01xx









FAMILY_VERTICAL SAFETY GRAB BAR, SLIDING

Material	Stainless steel, Aluminium
Colours / Finishes	C1

Code	AxBxC [mm]	A1	Weight no.[kg]	Load [kg]	€ x 1pc.	€ x 3 pcs.
G18JASO7C1	30x65x900	814	1.15	150		

Shower head

H51GHS35



Flexible hose for shower head cm 175



Shower holder

H51GHS36

F18AVV02

Notes

(1) The acrylic stone shelf, F18ANM05, is offered in white only.

The ends of the grab bar and the cylinder for wall mounting are available in the following finishes: C1 chrome-plated, W2 warm white, D8 oxide grey.

Whereas all the accessories are available in the following finishes W2 warm white, D8 oxide grey.



Seats Shower seats, stools and benches

Before being useful accessories, a chair or a stool are furnishing elements. Of course, it is best if they are above all reliable, functional and made with quality raw materials. Ponte Giulio has always put this characteristic first, mainly taking into account the user's safety; seats intended for private or public environments must offer style and comfort, so that the time spent in the bathroom brings a feeling of well-being.

More information on www.pontegiulio.it

Life Caring Design 267

SHOWER SEATS, STOOLS AND BENCHES

CHAIRS, STOOLS AND BENCHES



P. 269 Stool



P. 269 Chair with backrest equipped with armrests



P. 270 Stool

FOLDING CHAIRS



P. 270 Folding seat in ABS



P. 270 Folding seat in polyurethane



P. 271 Folding seat in soft polyurethane



P. 272 Folding seat with backrest in soft polyurethane



P. 272 Folding seat with backrest with wooden slats

FOLDING CHAIRS WITH LEGS



P. 272 Folding seat in ABS and floor legs










HUG_STOOL





Code	AxBxC [mm]	Weight no.[kg]	Load [kg]	€ x 1pc.	€ x 3 pcs.	
Surface treatmen	nts: N2					
G12JDS02xx XX	410x370x445	5	150			
Epoxy-polyester powder finish: WE, DD, PB, G9, R2, P5						
G12JDS02xx XX	410x370x445	5	150			









HUG_ CHAIR WITH BACKREST EQUIPPED WITH ARMRESTS

Material	Stainless steel, Polyurethane						
Colour of seat	WE	DD	РВ				
Colour of struc-	G9	R2	P5	WE N2			

Code	AxBxC [mm]	Weight no.[kg]	Load [kg]	€ x 1pc.	€ x 3 pcs.		
Surface treatments: N2							
G12JDS04xx XX	536x527x750	7.2	150				
Epoxy-polyester powder finish: WE, DD, PB, G9, R2, P5							
G12JDS04xx XX	536x527x750	7.2	150				

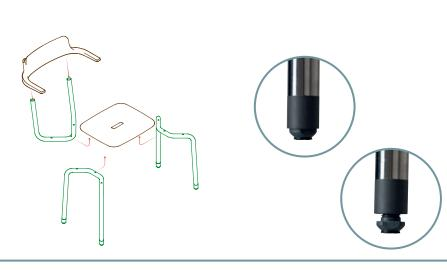
The frame of the seats can be chosen independently of the colour of the seat and/or backrest. When ordering, please indicate the colour of the frame, replacing xx with your preferred reference. In the same way, replace XX with your preferred reference. Both are in the table next to the drawing.

- xx refers to the colours of the frame
- XX refers to the colours of the seat and/or backrest

Stools and chairs are supplied disassembled.

> The user must assemble them after removing the pieces from the box. Assembly is simple, each part of the structure requires tightening three screws.

Load-bearing capacity 150 kg. Adjustable non-slip feet.







STOOL

Material	ABS, A	Alumin	ium, S	Stainle	ss steel
Colours / Finishes	D2	D4	I1	W1	

Code	AxBxC [mm]	Weight no.[kg] Load [kg]	€ x 1pc.	€ x 3 pcs.
G27JDS30xx	416x390x500	4.10 150		









FOLDING SEAT IN ABS



Material	ABS, S	Stainles	ss stee	el	
Colours / Finishes	D2	D4	I1	W1	

Code	AxBxC [mm]	Weight no.[kg] Load [kg]	€ x 1pc.	€ x 3 pcs.
G27JDS43xx	415x425x105	3.25 150		



Wall fixing-flange cover and seat central drain hole cover, chrome finish S87SBD02C1







HUG_FOLDING SEAT IN POLYURETHANE





Code	AxBxC [mm]	Weight no.[kg] Load [kg]	€ x 1pc.	€ x 3 pcs.
G12JDS05	425x460x110	5.30 150		

















HUG_ REMOVABLE FOLDING SEAT IN POLYURETHANE



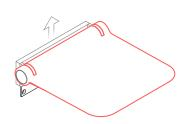
Material	Polyu	rethan	e, Stain	less steel, Aluminium
Colours / Finishes	WE	DD	PB	

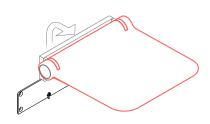
G12JDS08	AxBxC [mm] 425x472x110	Weight no.[kg] Load [kg]	€ x 1pc. € x 3 pcs.
	Backrest, equipped with armrests, for	Backrest for shower seat	Plate cover
	shower seat G12JDS07xx	G12JDS06xx	F18JIS02



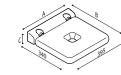
The seat can be removed from the wall on which it is installed. This is guaranteed by a plate system featuring a flange to be anchored to the wall and a plate integral with the chair itself.

The advantage of this feature is that the plate system can be installed in different shower areas and the chair can be used only when necessary.









PRESTIGIO FOLDING SEAT IN SOFT POLYURETHANE

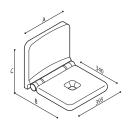


Material Polyurethane, Aluminium, Stainless steel, ABS Colours / Finishes

Code	AxBxC [mm]	A1xB1xC1 [mm]	Weight no.[kg] Load [kg]	€ x 1pc.	€ x 3 pcs.
G12JDS01xx	400x413x80		150		







PRESTIGIO_FOLDING SEAT WITH BACKREST IN SOFT POLYURETHANE



Code	AxBxC [mm]	A1xB1xC1 [mm]	Weight no.[kg] Load [kg]	€ x 1pc.	€ x 3 pcs.
G12JDS19xx	395x447x373		11	150		

€ C C Q





BELLA_FOLDING SEAT WITH BACKREST WITH WOODEN SLATS

Material	Stainless steel, Wood	
Colours / Finishes	L7	
Colours / Fillisties		

Code	AxBxC [mm]	Weight no.[kg] Load [kg]	€ x 1pc.	€ x 3 pcs.
G56UHS13	508x419x406	9.1 250		





FOLDING SEAT IN ABS AND FLOOR LEGS

Material ABS, Stainless steel, Aluminium

Colours / Finishes D2 D4 I1 W1

Code	AxBxC [mm]	Weight no.[kg] Load [kg]	€ x 1pc.	€ x 3 pcs.
G27JDS44xx	415x425x488	4.00 150		



Sanitaryware Toilets, bidets, washbasins, tanks and sanitary modules

Choosing a bathroom fixture can prove to be a very complicated task, in fact it is not easy to decide which style is best: classic, contemporary, square, rounded; or to choose between the different forms of installation: high, space-saving, floor-mounted or wall-mounted. Ponte Giulio offers bathroom fixtures with very obvious features: large and comfortable seating surfaces, fixtures with a high seating surface and a style suitable for any environment.

More information on www.pontegiulio.com

Life Carring Design 273

WASHBASINS AND CONSOLE SINKS

ROSSARI LINE



P. 276 Ergonomic washbasin with elbow rests



P. 279 Ergonomic washbasin

470 LINE



P. 286 Ergonomic console sink



CLOUD LINE

P. 287 Console sink with towel holder



P. 288 Console sink with washbowl on side



P. 276 Ergonomic console sink



P. 286
Ergonomic console sink with steel structure



P. 289
Console sink with washbowl on side equipped with towel holder customisable in terms of size

TOILETS, BIDETS, URINALS

ROSSARI 2 LINE



P. 277 Floor-mounted toilet with and without front opening



P. 279 Floor-mounted bidet



P. 280 Long wall-mounted toilet with and without front opening





P. 281 Floor-mounted bidet



P. 284 Wall-mounted toilet, rimless



P. 278 Floor-mounted bidet



P. 280 Floor-mounted bidet



P. 282 Floor-mounted toilet, rimless



P. 284 Wall-mounted bidet

Y90SES61

© Ponte Giulio • Price list 20/2020

PRESS LINE

P. 294

Washbasin top



P. 295

Washbasin top

FORM LINE

PRINT LINE



P. 291 Console sink with washbowl on side



P. 296 Washbasin top

P. 295 Washbasin top



P. 290

Washbasin



P. 296 Washbasin top



P. 292 Washbasin top



P. 285 Floor-mounted toilet, rimless

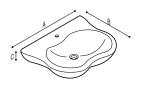


P. 285 Floor-mounted bidet

Life Caring Design 275 More information on www.pontegiulio.com







ROSSARI_ERGONOMIC WASHBASIN WITH ELBOW RESTS

Item made with reinforced protective edge for fixing with screws and dowels. Also ready for fixing with tilt mechanisms.

Material	Sanitary porcelain
Colours / Finishes	WB

Code	AxBxC [mm]	Weight no.[kg]	€ x 1pc.	€ x 3 pcs.
B42CMS01	675x570x230	18.60		

Fixing dowels kit

Y90SES42



Frame for plasterboard walls B41DDS26



Manual tilting mechanism B41DAS10

Flexible siphon

H51HAS01



Pneumatic tilting mechanism for washbasin B41DAS04



Chrome-plated ABS

H51HAS07

Siphon with 90° elbow H51HAS02

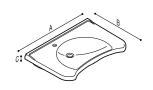


External siphon with ring nut

H51HAS03

(€





ROSSARI_ ERGONOMIC CONSOLE SINK

Item ready for fixing with screws and dowels.

Material Sanitary porcelain Colours / Finishes

Code	AxBxC [mm]	Weight no.[kg]	€ x 1pc.	€ x 3 pcs.
B42CNS01	770x525x230	23.20		

Fixing dowels kit Y90SES42



Frame for plasterboard walls B41DDS26

Flexible siphon H51HAS01

Siphon with 90° elbow H51HAS02

Chrome-plated ABS siphon

H51HAS07

External siphon with ring nut H51HAS03

Y90SES61

© Ponte Giulio - Price list 20/2020







ROSSARI 2_ FLOOR-MOUNTED TOILET

Flush with the wall, Without visible fixing, Rimless, 3.5lt flush. For tanks that can be combined with this item, see pages 143/144.

Material	Sanitary porcelain
Colours / Finishes	WB

Code	AxBxC [mm]	Weight no.[kg]	€ x 1pc.	€ x 3 pcs.
B42CBC11	370x600x500	27.40		
B42CBC12	370x600x470	26.10		
B42CBC13	370x600x450	24.90		

Seat with seat Seat with seat Seat and seat cover Seat and seat cover cover, thermosetting cover, thermosetting with front opening, with front opening, material material thermosetting thermosetting with Soft-close material material Soft-close B41DEC41 B41DEC40 B41DE040 B41DE041 Wall drain connector, Wall drain connector, 90° floor drain Concealed fixing kit 400 mm 235 mm connector

H52HCS12

H52HCS03

Y96SES87

Wall drain connector H52HCS13

Floor drain connector

H52HCS01

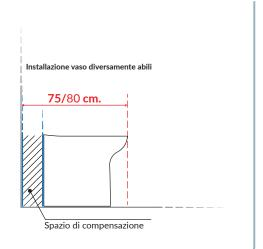


A traditional toilet, in order to comply with the standard for use by disabled people, must be installed in such away that the front part is at least 75 cm away from the wall. This compensation space between the toilet and the wall can become a technical "space" for the connection of the drain and water supply.

H52HCS02

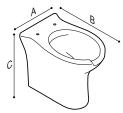
For details and suggestions, contact Ponte Giulio.











ROSSARI 2_ TOILET WITH FRONT OPENING

Flush with the wall, Without visible fixing, rimless, 3.5lt flush, soft edge cover for bedsores. For tanks that can be combined with this item, see pages 143/144.

Material	Sanitary porcelain
Colours / Finishes	WB

Code	AxBxC [mm]	Weight no.[kg]	€ x 1pc.	€ x 3 pcs.
B42CB011	370x590x500	25.50		

Seat and seat cover with front opening, thermosetting material

B41DE040





Edge cover B41DE039



Floor drain connector

Wall drain connector, 235 mm

H52HCS02



90° floor drain connector H52HCS12



Wall drain connector, 400 mm H52HCS03



Concealed fixing kit

Wall drain connector

H52HCS13









Material Sanitary porcelain

Colours / Finishes

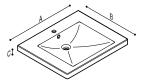
Code	AxBxC [mm]	Weight no.[kg]	€ x 1pc.	€ x 3 pcs.
B42CIC11	375x600x500	25.50		
B42CIC12	375x600x470	24		
B42CIC13	375x600x450	22.4		





470_ ERGONOMIC WASHBASIN





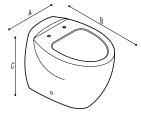
Material	Sanita	ary porcelain
Colours / Finishes	WB	DA

Code	AxBxC [mm]	Weight no.[kg]	€ x 1pc.	€ x 3 pcs.
B43CMS01WB	700x570x150	19		
B43CMS01DA	700x570x150	19		









470 FLOOR-MOUNTED TOILET

For tanks that can be combined with this item, see pages 143/144.





	Colours / Finishes	WB DA
--	--------------------	-------

Code	AxBxC [mm]	Weight no.[kg]	€ x 1pc.	€ x 3 pcs.
B43CBC01WB	405x595x470	34		
B43CBC01DA	405x595x470	34		



Seat with seat cover, thermosetting material white B41DEC30W1



Seat with seat cover, thermosetting material black B41 DEC30DA



Wall drain connector $235 \; \text{mm}$ H52HCS02



Wall drain connector 400 mm H52HCS03



Floor drain connector

H52HCS13

H52HCS01



90° floor drain connector H52HCS12

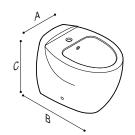


Floor drain connector





470_ FLOOR-MOUNTED BIDET



Material	Sanita	ry porcelain
Colours / Finishes	WB	DA

Code	AxBxC [mm]	Weight no.[kg]	€ x 1pc.	€ x 3 pcs.
B43CIC01WB	400x595x470	23.90		
B43CICO1DA	400x595x470	23.90		

< €



470_ LONG WALL-MOUNTED TOILET

Includes fixing kit.

For tanks that can be combined with this item, see pages 143/144.



Material	Sanitary porcelain
Colours / Finishes	WB

Code	AxBxC [mm]	Weight no.[kg]	€ x 1pc.	€ x 3 pcs.
B43CACO2	360x750x370	24		



Fixing bracket

B41DDS01



Seat with seat cover

B41DE031



Seat with seat cover, made of white lacquered wood B41DEC32

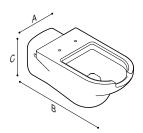


Wall drain connector 235 mm **H52HCS02**

Y90SES61







470_ LONG WALL-MOUNTED TOILET WITH FRONT OPENING

Includes fixing kit.

For tanks that can be combined with this item, see pages 143/144.

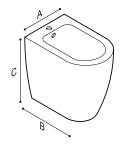
Material	Sanitary porcelain
Colours / Finishes	WB
Colours / Tillistics	

Code	AxBxC [mm]	Weight no.[kg]	€ x 1pc.	€ x 3 pcs.
B43CA001	360x750x370	24.00		



(€





ACCA50F_ FLOOR-MOUNTED BIDET Rimless, concealed fixing

Material Sanitary porcelain WB Colours / Finishes

Code	AxBxC [mm]	Weight no.[kg]	€ x 1pc.	€ x 3 pcs.
B43CICO4	350x540x500	25		

Concealed fixing kit Y96SES87





ACCA50F_ FLOOR-MOUNTED TOILET

Rimless, concealed fixing For tanks that can be combined with this item, see pages 143/144.

Material	Sanitary porcelain
Colours / Finishes	WB
Colours / Hillishes	

Code	AxBxC [mm]	Weight no.[kg]	€ x 1pc.	€ x 3 pcs.
B43CBC04	350x540x500	32		

Seat with seat cover, thermosetting material B41DEC46



Floor drain connector

H52HCS01



90° floor drain connector



Wall drain connector

H51HCS02

Concealed fixing kit



Wall drain connector. 400 mm H52HCS03

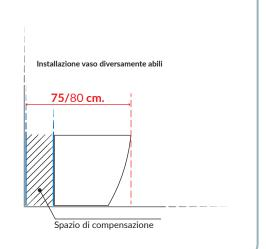


Wall drain connector

H52HCS13

A traditional toilet, in order to comply with the standard for use by disabled people, must be installed in such away that the front part is at least 75 cm away from the wall. This compensation space between the toilet and the wall can become a technical "space" for the connection of the drain and water supply. For details and suggestions, contact Ponte Giulio.









HUG_WALL-MOUNTED TOILET, RIMLESS

Length 50 cm

For tanks that can be combined with this item, see pages 143/144.

Material	Sanitary porcelain
Colours / Finishes	WB

Code	AxBxC [mm]	Weight no.[kg]	€ x 1pc.	€ x 3 pcs.
B43CAS02	350x505x375	26		



Seat with seat cover, thermosetting material B41DEC46





Fixing bracket for wall-mounted toilet

B41DDS01

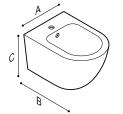
Seat with seat cover, Soft close

B41DEC48





HUG_WALL-MOUNTED BIDET



Material Sanitary porcelain WB Colours / Finishes

Code	AxBxC [mm]	Weight no.[kg]	€ x 1pc.	€ x 3 pcs.
B43CHS02	350x500x285	21		



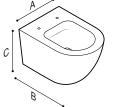






HUG_WALL-MOUNTED TOILET, RIMLESS

For tanks that can be combined with this item, see pages 143/144.



Material	Sanitary porcelain
Colours / Finishes	WB

Code	AxBxC [mm]	Weight no.[kg]	€ x 1pc.	€ x 3 pcs.
B43CAS03	350x550x390	28		





Quick fixing kit Y96SES94



Fixing bracket for wall-mounted toilet

B41DDS01

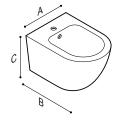
Seat with seat cover, Soft close

B41DEC48

(€



HUG_WALL-MOUNTED BIDET



Material Sanitary porcelain Colours / Finishes

Code	AxBxC [mm]	Weight no.[kg]	€ x 1pc.	€ x 3 pcs.
B43CHS03	350x550x285	23		





Fixing bracket for wall-mounted toilet

B41DDS01

Y90SES61





HUG_ FLOOR-MOUNTED TOILET, RIMLESS

For tanks that can be combined with this item, see pages 143/144.



Material	Sanitary porcelain
Colours / Finishes	WB

Code	AxBxC [mm]	Weight no.[kg]	€ x 1pc.	€ x 3 pcs.
B43CBS02	350x540x420	29		



Seat with seat cover, thermosetting material B41DEC46



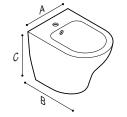
Seat with seat cover, Soft close

B41DEC48

(€



HUG_ FLOOR-MOUNTED BIDET



Material Sanitary porcelain

Colours / Finishes

Code	AxBxC [mm]	Weight no.[kg]	€ x 1pc.	€ x 3 pcs.
B43CISO2	350x540x420	25		

Quick fixing kit Y96SES87

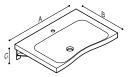






FAMILY_ ERGONOMIC CONSOLE SINK





Material	Acrylic stone
Colours / Finishes	W3

Code	AxBxC [mm]	Note	Weight no.[kg]	€ x 1pc.	€ x 3 pcs.
B46CNM06C1	780x530x181	Stainless steel structure	12.20		
B46CNM06W2	780x530x181	Painted steel structure	12.20		
B46CNM06D8	780x530x181	Painted steel structure	12.20		













FAMILY_ ERGONOMIC CONSOLE SINK WITH STEEL STRUCTURE









Code	AxBxC [mm]	Note	Weight no.[kg]	€ x 1pc.	€ x 3 pcs.
B46CNM05C1	925x550x209	Stainless steel structure	17.50		-
B46CNM05W2	925x550x209	Painted steel structure	17.50		-
B46CNM05D8	925x550x209	Painted steel structure	17.50		-



		Free-flow or "push open" washbasin drain			
4	-	Cover	Code	€ x 1pc. € x 3 pcs.	
		CHROME-PLATED	ABS H52HAS24		
		Acrylic stone	H52HAM16	-	



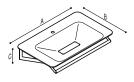
Y90SES61











CLOUD_CONSOLE SINK EQUIPPED WITH TOWEL BAR, **CUSTOMISABLE IN TERMS OF DIMENSIONS**

The towel bar has a load-bearing capacity of 150 kg.



Code	AxBxC [mm]	Weight no.[kg]	Load [kg]	€ x 1pc.	€ x 3 pcs.
B46CMM17	900x520x189	13.50	150		
B46CMM18	1200x520x189	18	150		







Chrome-plated ABS extension for siphon

H51HAS14













CLOUD_CONSOLE SINK EQUIPPED WITH TOWEL BAR, **CUSTOMISABLE IN TERMS OF DIMENSIONS**

The towel bar has a load-bearing capacity of 150 kg.

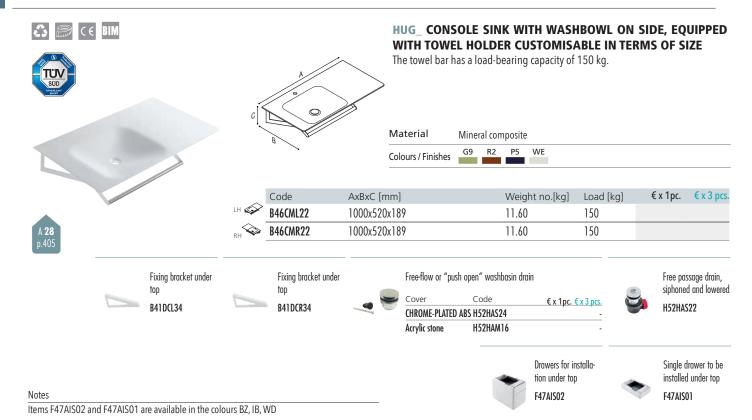


Material Acrylic stone, Steel, Stainless steel Colours / Finishes

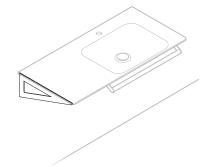
Code	AxBxC [mm]	Weight no.[kg]	Load [kg]	€ x 1pc.	€ x 3 pcs.
B46CMM16	700x520x189	9.5	150		

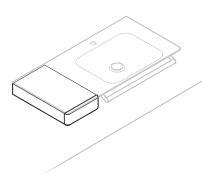






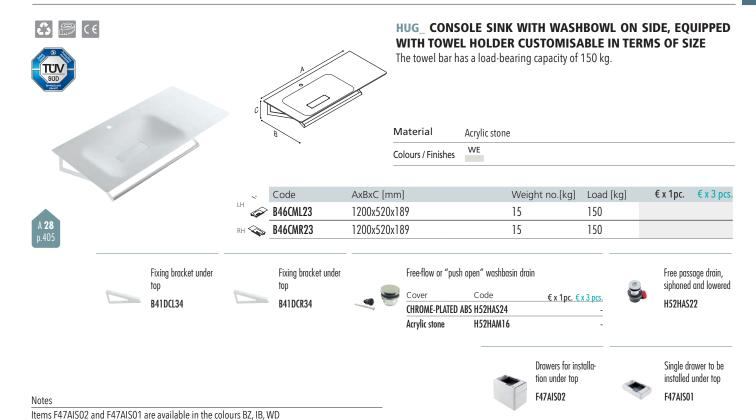
The console sink - B46CMR (L) 22 - made of acrylic stone (solid surface) - is attached to the wall on metal brackets, using dowels and screws. The item features a special bracket to support the lateral top. It must be purchased, mandatorily, if only the console sink is ordered. Should you choose to purchase the drawers or the single drawer, the bracket is not necessary because it is supplied with these items.



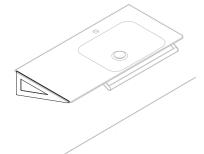


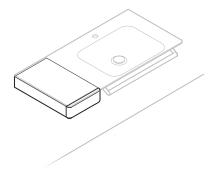
Y90SES61

© Ponte Giulio - Price list 20/2020



The console sink - B46CMR (L) 22 - made of acrylic stone (solid surface) - is attached to the wall on metal brackets, using dowels and screws. The item features a special bracket to support the lateral top. It must be purchased, mandatorily, if only the console sink is ordered. Should you choose to purchase the drawers or the single drawer, the bracket is not necessary because it is supplied with these items.



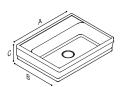








HUG_WASHBASIN



Material Mineral composite Colours / Finishes

Code	AxBxC [mm]	Weight no.[kg]	€ x 1pc.	€ x 3 pcs.
B48CMM01	685x520x191	25		-



Fixing dowels Y90SES42

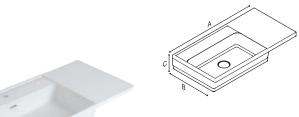


Towel holder bar, for right side

F47AMR03



HUG_ CONSOLE SINK WITH WASHBOWL ON LEFT SIDE



Material	Composite material
Colours / Finishes	W3

	Code	AxBxC [mm]	Weight no.[kg]	€ x 1pc.	€ x 3 pcs.
LH 🔷	B48CNL01	1000x520x191	29		-
RH 🔷	B48CNR01	1000x520x191	29		-







Fixing bracket under B41DCR33

B41DCL33

Fixing bracket under



Drawers for installation under top F47AIS02



Single drawer to be installed under top

F47AIS01

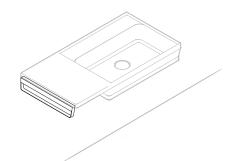
Notes

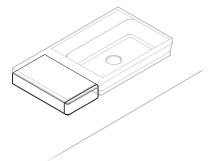
Items F47AIS02 and F47AIS01 are available in the colours BZ, IB, WD



The console sink - B48CNR (L) 01 - made of mineral composite - is attached to the wall using dowels and screws. The item features a special bracket to support the lateral top. It must be purchased, mandatorily, if only the console sink is ordered.

Should you choose to purchase the drawers or the single drawer, the bracket is not necessary because it is supplied with these items.



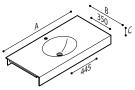


BATHROOM FIXTURES, ACCESSORIES AND SANITARY MODULES



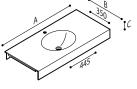






FORM_WASHBASIN TOP

The item does not feature brackets. They must be requested separately. For other colours or specific customisations, contact the Ponte Giulio technical department.



Material	Acrylic stone
Colours / Finishes	W3
Colours / Fillisties	

Code	AxBxC [mm]	Weight no.[kg]	€ x 1pc.	€ x 3 pcs.
B46TLM58	1000x550x120	21.50		
B46TLM59	1100x550x120	22.50		
B46TLM60	1200x550x120	25.00		



"Backsplash" panel for washbasin top, glued **Y46TLM24**



Y46TLR01

Right side to be glued



Left side to be glued Y46TLL01



Overflow assembly H51HAS06



B41DCS13



Chrome-plated ABS siphon H51HAS07



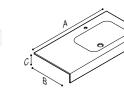
Free-flow or "push open" washbasin drain Code Cover

€ x 1pc. € x 3 CHROME-PLATED ABS H52HAS24 Acrylic stone H52HAM16









PRESS_WASHBASIN TOP

The item does not feature brackets. They must be requested separately. For other colours or specific customisations, contact the Ponte Giulio technical department.

Material	Acrylic stone
Colours / Finishes	W3



	Code	AxBxC [mm]	Weight no.[kg]	€ x 1pc.	€ x 3 pcs.
RH	B46TLR91	1000x550x120	22.50		
	B46TLR92	1200x550x120	26.00		
LH 🔷	B46TLL91	1000x550x120	22.50		
*	B46TLL92	1200x550x120	26.00		



"Backsplash" panel glued, rounded and connected Y46TLM25



"Backsplash" panel for washbasin top, to be glued Y46TLM23



Right side to be glued



Left side to be glued

Y46TLL01



"Backsplash" panel for washbasin top, glued **Y46TLM24**

Free-flow or "push open" washbasin drain



Cover	Code	€ x 1pc. € x 3 pcs
CHROME-PLATED	ABS H52HAS24	
Acrylic stone	H52HAM16	-

H51HAS06

Overflow assembly

Y46TLR01



Painted steel bracket

B41DCS13



Chrome-plated ABS siphon

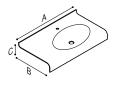
H51HAS07











FORM_WASHBASIN TOP

The item does not feature brackets. They must be requested separately. For other colours or specific customisations, contact the Ponte Giulio technical department.

Material	Acrylic stone
Colours / Finishes	W3





	Code	AxBxC [mm]	Weight no.[kg]	€ x 1pc.	€ x 3 pcs
_	B46TLR88	1000x500/550/600x180	13.00/13.70/14.50		
<u>څ</u>	B46TLR89	1200x500/550/600x180	15.00/16.00/16.90		
^	B46TLL88	1000x500/550/600x180	13.00/13.70/14.50		
//	B46TLL89	1200x500/550/600x180	15.00/16.00/16.90		

Free passage or "push open" washbasin drain Overflow assembly Painted steel bracket Code Cover € x 1pc. € x 3 pcs H51HAS06 B41DCS13 CHROME-PLATED ABS H52HAS24 Acrylic stone H52HAM16

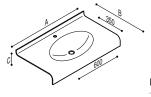






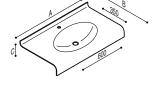
Acrylic stone

H52HAM16



PRINT_WASHBASIN TOP

The item does not feature brackets. They must be requested separately. For other colours or specific customisations, contact the Ponte Giulio technical department.



Material	Acrylic stone
Colours / Finishes	W3
Colours / Fillisties	

Code	AxBxC [mm]	Weight no.[kg]	€ x 1pc.	€ x 3 pcs.
B46TLM83	800x500/550/600x180	10.80/11.40/12.10		
B46TLM84	1000x500/550/600x180	13.10/13.70/14.50		
B46TLM85	1200x500/550/600x180	15.00/16.00/16.90		
B46TLM86	1400x500/550/600x180	17.00/18.20/19.30		
B46TLM87	1600x500/550/600x180	19.10/20.50/21.70		

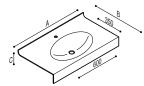




Life Caring Design 🗸 🖜 More information on www.pontegiulio.com







FORM WASHBASIN TOP

The item does not feature brackets. They must be requested separately. For other colours or specific customisations, contact the Ponte Giulio technical department.



A 28		
- 40F	A 28	
p.405	p.405	

Code	AxBxC [mm]	Weight no.[kg]	€ x 1pc.	€ x 3 pcs.
B46TLM33	800x500/550/600x180	10.70/11.40/12.10		-
B46TLM34	1000x500/550/600x180	13.10/13.70/14.50		-
B46TLM35	1200x500/550/600x180	15.00/16.00/16.90		-
B46TLM36	1400x500/550/600x180	17.10/18.20/19.30		-









Y46TLL01



Overflow assembly

H51HAS06



Painted steel bracket B41DCS13



Chrome-plated ABS siphon

H51HAS07

Free-flow or "push open" washbasin drain



Cover	Code	€ x 1pc. € x 3 pcs.
CHROME-PLATED	ABS H52HAS24	
Acrylic stone	H52HAM16	



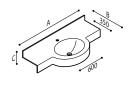






The item does not feature brackets. They must be requested separately. For other colours or specific customisations, contact the Ponte Giulio technical department.





Material	Acrylic stone
Colours / Finishes	W3



Code	AxBxC [mm]	Weight no.[kg]	€ x 1pc.	€ x 3 pcs.
B46TLM11	1000x550x180			
B46TLM12	1200x550x180			
B46TLM13	1400x550x180			
B46TLM14	1600x550x180			

Right side to be glued



Y46TLR01



Y46TLL01

Left side to be glued



H51HAS06

Overflow assembly

Painted steel bracket

B41DCS13



Chrome-plated ABS siphon

Free-flow or "push open" washbasin drain



Cover	Code		€ x 1pc.	€ x 3 pcs.
CHROME-PLATED ABS	H52HAS24	Y91	OSES61	
Acrylic stone	H52HAM16nte	Giulio -	Price list	20/2020

Shower Shower trays, enclosures and accessories

The shower area for private environments must be configured according to the composition of the family unit and therefore also according to the age of the users. For children, but also for the elderly, if there is no handle and a seat in the shower, it may be dangerous. Ponte Giulio, who has always given extreme importance to safety, offers a selection of items designed to furnish and configure this specific area of the bathroom, to make it comfortable, elegant and safe.

Life Caring Design 297 More information on www.pontegiulio.com

SHOWER BASES



P. 299 Shower tray with retracted edge



P. 300 Composite mineral non-slip square shower tray



P. 300 Composite mineral non-slip rectangular shower tray



P. 301 Square resin stone shower tray



P. 301 Rectangular resin stone shower tray



P. 302 Semicircular resin stone shower tray



P. 302 Asymmetrical semicircular resin stone shower tray

SHOWER CUBICLE



P. 303 Shower enclosure for corner with fixed screen and sliding short door



Shower enclosure for corner with split doors



P. 304 Shower enclosure for corner with folding doors



Shower enclosure for corner with short folding doors



P. 305

Shower enclosure with hinged door



P. 305 Shower enclosure with sliding door



P. 306 Rectangular shower enclosure for corner



P. 306 Shower enclosure for square corner



P. 307 Semicircular shower enclosure



P. 307 Asymmetrical semicircular shower enclosure

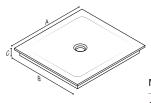






MATERIA_SHOWER TRAY WITH RETRACTED EDGE





Material	Acrylic stone
Colours / Finishes	W3

Code	AxBxC [mm]	Weight no.[kg]	€ x 1pc.	€ x 3 pcs.
B46CPM21	800/1000x700/800x70			
B46CPM22	1000/1100x700/800x70			
B46CPM23	1200/1400x700/800x70			
B46CPM24	1500/1700x700/800x70			



Acrylic stone manhole drainage system H52HAM01



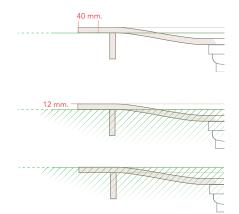
Drain with chrome finish cover

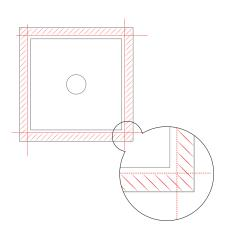
Drain, flat edge, with chrome finish cover H52HAS06



The presence of the retracted reinforcement profile allows for further adaptation during installation, thanks to a 40 mm adjustment surface for the entire perimeter of the base.

This solution allows for the base to be installed either "above" the ground or "flush with the floor". In the case of installation "above" the ground, the access step is reduced to only 12 millimetres.



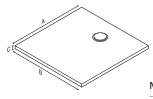


SHOWER TRAYS, ENCLOSURES AND ACCESSORIES









HUG_SQUARE SHOWER TRAY

Tray made of resin-bonded and natural stone composite, characterised by a surface with raised dots.

For the shower enclosure, see pages 169-173 and 303-308 of this document.

Material Composite mineral

Colours / Finishes

Code	AxBxC [mm]	Weight no.[kg] Load [kg]	€ x 1pc.	€ x 3 pcs.
B48CPM02	900x900x55	30		

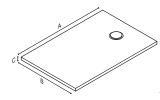


Drain plate without

H52HAS07







HUG_RECTANGULAR SHOWER TRAY

Tray made of resin-bonded and natural stone composite, characterised by a surface with raised dots.

For the shower enclosure, see pages 169-173 and 303-308 of this document.

Material Composite mineral Colours / Finishes

Code	AxBxC [mm]	Weight no.[kg] Load [kg]	€ x 1pc.	€ x 3 pcs.
B48CPM03	1200x800x55	36		

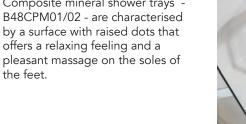


Drain plate without cover

H52HAS07

Composite mineral shower trays -B48CPM01/02 - are characterised by a surface with raised dots that offers a relaxing feeling and a

the feet.



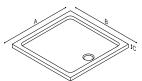




Y90SES61

SHOWER TRAYS, ENCLOSURES AND ACCESSORIES





SLIM_SQUARE SHOWER TRAY

Tray made of a resin-bonded natural stone composite, complete with drain siphon with filter.

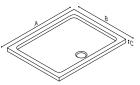
For the shower cubicle, see pages 169-173 and 303-308 of this document.

Material	Resin stone, Acrylic ABS
Colours / Finishes	WB

Code	AxBxC [mm]	Weight no.[kg]	Load [kg]	€ x 1pc.	€ x 3 pcs.
B48CPS21	800x800x40				
B48CPS22	900x900x40				
B48CPS23	1000x1000x40				







SLIM_RECTANGULAR SHOWER TRAY

Tray made of a resin-bonded natural stone composite, complete with drain siphon with filter.

For the shower cubicle, see pages 169-173 and 303-308 of this document.

Material	Resin stone, Acrylic ABS
Colours / Finishes	WB

Code	AxBxC [mm]	Weight no.[kg]	Load [kg]	€ x 1pc.	€ x 3 pcs.
B48CPS24	900x700x40				
B48CPS25	900x800x40				
B48CPS26	1000x700x40				
B48CPS27	1000x800x40				
B48CPS28	1000x900x40				
B48CPS29	1100x700x40				
B48CPS30	1100x800x40				
B48CPS31	1100x900x40				
B48CPS32	1200x700x40				
B48CPS33	1200x800x40				
B48CPS34	1200x900x40				

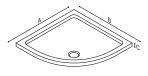


Drain plate without cover

H52HAS07







SLIM SEMICIRCULAR SHOWER TRAY

Tray made of a resin-bonded natural stone composite, complete with drain siphon with filter.

For the shower cubicle, see pages 169-173 and 303-308 of this document.

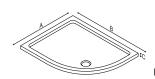
Material	Resin stone, Acrylic ABS
Colours / Finishes	WB
Colours / Finishes	WB

Code	AxBxC [mm]	Weight no.[kg]	Load [kg]	€ x 1pc.	€ x 3 pcs.
B48CVS11	800x800x40				
B48CVS12	900x900x40				
B48CVS13	1000x1000x40				









SLIM_ ASYMMETRICAL, SEMICIRCULAR SHOWER TRAY

Tray made of a resin-bonded natural stone composite, complete with drain siphon with filter.

For the shower cubicle, see pages 169-173 and 303-308 of this document.

Material	Resin stone, Acrylic ABS

Colours / Finishes

	Code	AxBxC [mm]	Weight no.[kg]	Load [kg]	€ x 1pc.	€ x 3 pcs.
	B48CVR11	1000x800x40				
	B48CVR12	1000x900x40				
RH	B48CVR13	1200x800x40				
	B48CVL11	1000x800x40				
	B48CVL12	1000x900x40				
LH	B48CVL13	1200x800x40				



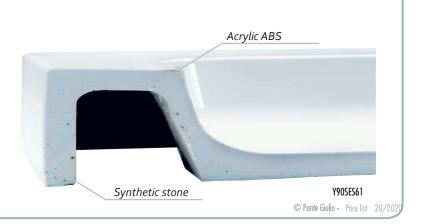
Drain plate without cover

H52HAS07

The slim shower tray is made of synthetic stone, a versatile and durable material, mainly composed of natural minerals mixed with acrylic resins.

The surface is covered with a layer of acrylic ABS, with a polished finish and non-slip treatment, strong and easy to clean.

The profile of the base has a total height of 40 millimetres, including



drain hole





More information on www.pontegiulio.com





STANDARD_SHOWER ENCLOSURE FOR CORNER WITH FIXED **SCREEN AND SLIDING SHORT DOOR**

6 mm thick glass

Material Glass, Aluminium, ABS

Colours / Finishes N.A.

RH	Code	AxBxC [mm]	Weight no.[kg]	€ x 1pc.	€ x 3 pcs
	C53FBR23	770/790x870/1290x1950	48.00		
	C53FBL23	770/790x870/1290x1950	48.00		



Polyester shower curtain. Flame retardant and waterproof 1800x2000mm C53FFT03

Kit of 11 hooks for shower curtain

Y87JSS04









STANDARD SHOWER ENCLOSURE FOR CORNER WITH SPLIT **DOORS**

6 mm thick glass

Material Glass, Aluminium, ABS

Colours / Finishes N.A.

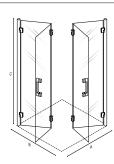
Code	AxBxC [mm]	Weight no.[kg]	€ x 1pc.	€ x 3 pcs.
C53FBS21	870/890x870/890x1950	53.00		











STANDARD_SHOWER ENCLOSURE FOR CORNER WITH **FOLDING DOORS**

6 mm thick glass

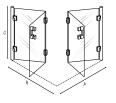
Material Glass, Aluminium, ABS

Colours / Finishes N.A.

Code	AxBxC [mm]	Weight no.[kg]	€ x 1pc.	€ x 3 pcs.
C53FBS24	900x900x1950	54.00		







STANDARD SHOWER ENCLOSURE FOR CORNER WITH SHORT **FOLDING DOORS**

6 mm thick glass

Material Glass, Aluminium, ABS

Colours / Finishes N.A.

Code	AxBxC [mm]	Weight no.[kg]	€ x 1pc.	€ x 3 pcs.
C53FES24	879/890x870/890x1000	28.00		



Y90SES61

© Ponte Giulio - Price list 20/2020







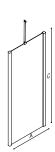
SLIM_SHOWER ENCLOSURE WITH HINGED DOOR

6 mm thick glass

Material	Glass, Aluminium
Colours / Finishes	C1

Code	AxC [mm]	€ x 1pc.	€ x 3 pcs.
C53FAS41	800x1950		
C53FAS42	900x1950		
C53FAS43	1000x1950		
C53FAS44	1200x1950		

FIXED SCREEN



Code	AxC [mm]	€ x 1pc.	€ x 3 pcs.
C53FPS11	700x1950		
C53FPS12	760x1950		
C53FPS13	800x1950		
C53FPS14	900x1950		
C53FPS15	1000x1950		
C53FPS16	1100x1950		
C53FPS17	1200x1950		

(€





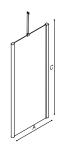
SLIM_SHOWER ENCLOSURE WITH SLIDING DOOR

6 mm thick glass

Material	Glass, Aluminium
Colours / Finishes	C1

•			
Code	AxC [mm]	€ x 1pc.	€ x 3 pcs.
C53FAS51	1000x1950		
C53FAS52	1100x1950		
C53FAS53	1200x1950		
C53FAS54	1300x1950		
C53FAS55	1400x1950		
C53FAS56	1500x1950		

FIXED SCREEN



6 1	10.0	£ 11 1 n a	£ 11 2 mas
Code	AxC [mm]	€ x 1pc.	€ x 3 pcs.
C53FPS11	700x1950		
C53FPS12	760x1950		
C53FPS13	800x1950		
C53FPS14	900x1950		
C53FPS15	1000x1950		
C53FPS16	1100x1950		
C53FPS17	1200x1950		









Material	Glass, Aluminium
Colours / Finishes	C1

Code	AxBxC [mm]	€ x 1pc.	€ x 3 pcs
C53FBS41	700x800x1950		
C53FBS42	700x900x1950		
C53FBS43	700x1000x1950		
C53FBS44	700x1200x1950		
C53FBS46	800x900x1950		
C53FBS47	800x1000x1950		
C53FBS48	800x1200x1950		
C53FBS51	900x1000x1950		
C53FBS52	800x1200x1950		

(€



SLIM_SHOWER ENCLOSURE FOR SQUARE CORNER

6 mm thick glass



Material	Glass, Aluminium
Colours / Finishes	C1

Code	AxBxC [mm]	€ x 1pc.	€ x 3 pcs.
C53FBS61	700x700x1950		
C53FBS62	800x800x1950		
C53FBS63	900x900x1950		
C53FBS64	1000x1000x1950		
C53FBS65	1200x1200x1950		







SLIM_SEMICIRCULAR SHOWER ENCLOSURE

6 mm thick glass

Material	Glass, Aluminium
Colours / Finishes	C1

Code	AxBxC [mm]	€ x 1pc.	€ x 3 pcs.
C53FCS04	800x800x1950		
C53FCS05	900x900x1950		
C53FCS06	1000x1000x1950		

< €





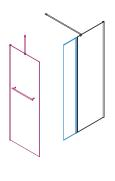
CHIANTI_ **ASYMMETRICAL SEMICIRCULAR SHOWER ENCLOSURE**

6 mm thick glass

Material Glass, Aluminium Colours / Finishes

Code	AxBxC [mm]	€ x 1pc.	€ x 3 pcs.
C53FCS11	800x900x1950		
C53FCS12	800x1000x1950		
C53FCS13	800x1200x1950		
C53FCS14	900x1200x1950		





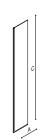
CHIANTI_SHOWER SCREENS 8mm thick glass panels.

Material	Glass, Aluminium
Colours / Finishes	C1



MAIN SCREEN

AxC [mm]		€ x 1pc.	€ x 3 pcs.
450x2000			
500x2000			
600x2000			
700x2000			
800x2000			
	450x2000 500x2000 600x2000 700x2000	450x2000 500x2000 600x2000 700x2000	450x2000 500x2000 600x2000 700x2000



SIDE FLAP

Code	AxC [mm]	Characteristic	€ x 1pc.	€ x 3 pcs.
C53FNS01	300x2000	rotating		
C53FNS02	450x2000	rotating		
C53FNS03	300x2000	fixed		
C53FNS04	450x2000	fixed		



SIDE SCREEN WITH TOWEL HOLDER

Code	AxC [mm]	€ x 1pc.	€ x 3 pcs.
C53FWS11	700x2000		
C53FWS12	800x2000		
C53FWS13	900x2000		
C53FWS14	1000x2000		
C53FWS15	1200x2000		

308 🗷 Life Caring Design © Ponte Giulio • Price list 20/2020

ACCESSORIES

Furnishings, containers

There are some contexts in which, rather that using simple accessories, it would be wiser to choose useful containers for items that are used in the bathroom: from linen to various trinkets. Of course, if these objects could also guarantee a valid support for people with mobility problems, they would prove to be very useful. Ponte Giulio has also thought about this for those who want to be able to use the bathroom independently.

More information on www.pontegiulio.it

SHOWER TRAYS, ENCLOSURES AND ACCESSORIES

CONTAINER CABINETS



P. 312 Closed cabinet with shelves



Cabinet with shelves



P. 311 Cabinet with shelves to hang onto horizontal grab bar



P. 311 Mirror with shelves to hang onto horizontal grab bar

CLOTHES HANGER, TOILET ROLL HOLDER



P. 314 Clothes hanger



P. 314 Toilet roll holder



SPONGE HOLDER

P. 314
Rectangular sponge holder



P. 315 Corner sponge holder

LIQUID SOAP DISPENSER



P. 315 Liquid soap dispenser

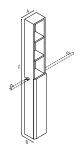
COURTESY MIRRORS



P. 316 Courtesy magnifying mirror







HUG CABINET WITH SHELVES TO HANG ONTO HORIZONTAL GRAB BAR

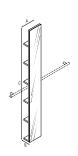
The grab bar must be purchased separately: refer to the Prestigio+ line of this series.

Material	Medi	um de	nsity fibre			
Colours / Finishes	BZ	IB	WD			

Code	AxBxC [mm]	Weight no.[kg]	€ x 1pc.	€ x 3 pcs.
F47APS07xx	200x170x1700	11.90		







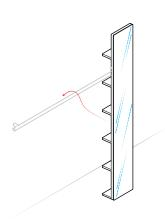
HUG_MIRROR WITH SHELVES TO HANG ONTO HORIZONTAL GRAB BAR

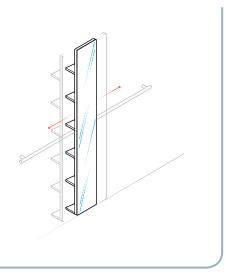
The grab bar must be purchased separately: refer to the Prestigio+ line of this series.

Material Medium density fibre, Glass IB Colours / Finishes

Code	AxBxC [mm]	Weight no.[kg]	€ x 1pc.	€ x 3 pcs.
F47ATS17xx	200x100x1700	10.70		

The mirror with shelves - F47ATS17 - to hang onto horizontal grab bar -, can be placed on any type of bar and positioned freely lengthwise, without any restrictions.



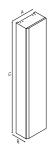


ACCESSORIES AND FURNISHINGS









HUG_CLOSED CABINET WITH SHELVES

Material Medium density fibre BZ IB WD Colours / Finishes

Code	AxBxC [mm]	Weight no.[kg]	€ x 1pc. € x 3 pcs.
F47APS08xx	300x171x1500	15.50	
-	RSIBLE grab bar with fixing brackets WS02xx N2 WE G9 R2	P5	Brackets for wall fixing. For installation without grab bar. B41DCS35

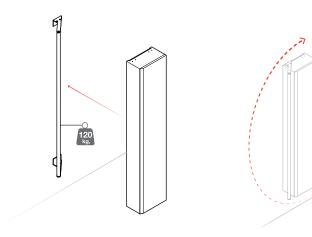


The wall containers can be equipped with actual safety grab bars with a load-bearing capacity of 120 kg in all directions.

They offer an easy and safe support to those who need aids to move about.

The containers, as well as the grab bars, are reversible so they can be installed both on the right and on the left.

The fixing brackets are designed to hook the containers.

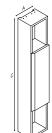








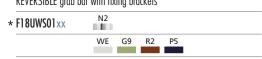




HUG_CABINET WITH OPEN PARTS AND DOOR

Material	Medi	um de	nsity fibre			
Colours / Finishes	BZ	IB	WD			
Colours / Hillishes						

	REVERSIBLE grab bar with fixing brackets		Brackets for wall
F47APS06	xx 200x171x1170	7.70	
	000 171 1170		
Code	AxBxC [mm]	Weight no.[kg]	€ x 1pc. € x 3 pcs.





fixing. For installation without grab bar. **B41DCS35**

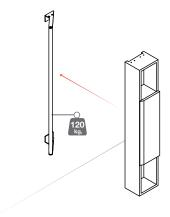


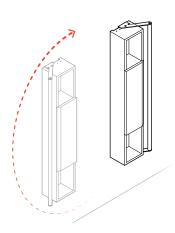
The wall containers can be equipped with actual safety grab bars with a load-bearing capacity of 120 kg in all directions.

They offer an easy and safe support to those who need aids to move about.

The containers, as well as the grab bars, are reversible so they can be installed both on the right and on the left.

The fixing brackets are designed to hook the containers.







HUG_CLOTHES HANGER





Material	Aluminium. Stainless steel, ABS											
Colours / Finishes	G9	R2	P5	WE	N2							

Code	AxBxC [mm]	Weight no.[kg]	€ x 1pc.	€ x 3 pcs.				
Epoxy-polyeste	powder finish: G9-R2-P5-WE							
F18AKS02xx	42x50x42	0.15						
Electro-chemica	Electro-chemical surface treatments: N2							
F18AKSO2N2	42x50x42	0.15						



HUG_TOILET ROLL HOLDER





Material	Alum	inium.	Stainl	ess ste	el, ABS			
Colours / Finishes	G9	R2	P5	WE	N2			

Code	AxBxC [mm]	Weight no.[kg]	€ x 1pc.	€ x 3 pcs.				
Epoxy-polyester								
F18AGS03xx	42x110x42	0.20						
Electro-chemical surface treatments: N2								
F18AGS03N2	42x110x42	0.20						

PRESTIGIO_RECTANGULAR SPONGE HOLDER

The ABS container supplied in white can be removed.





Material	Zamak, ABS	
Colour of	WE D8	
container		
Colour of	C1	
structure	III I	

Code	AxBxC [mm]	Weight no.[kg]	€ x 1pc.	€ x 3 pcs.
F47ANS10XXxx	240x115x75	1.50		

PRESTIGIO CORNER SPONGE HOLDER

The ABS container supplied in white can be removed.

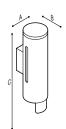




Material	Zamak, ABS
Colour of container	WE D8
Colour of structure	C1

Code	AxBxC [mm]	Weight no.[kg]	€ x 1pc.	€ x 3 pcs.
F47ANS11	190x190x75	1.40		





PRESTIGIO_1.2 LITRE LIQUID SOAP DISPENSER

Material	Zamak
Colours / Finishes	C1

Code	AxBxC [mm]	Weight no.[kg]	Capacity [Lt]	€ x 1pc.	€ x 3 pcs.
F47ACS01	70x87x238	1.20	0.35		





PRESTIGIO_0.85 LITRE LIQUID SOAP DISPENSER

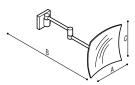
Material	Zamak
Colours / Finishes	C1

Code	AxBxC [mm]	Weight no.[kg] Capacity [Lt]	€ x 1pc.	€ x 3 pcs.
F47ACS02	55x72x212	0.85 0.19		-



PRESTIGIO _COURTESY MAGNIFYING MIRROR





Material	Tritan, zamak
Colours / Finishes	C1

Code	AxBxC [mm]		Weight no.[kg]	€ x 1pc.	€ x 3 pcs.
F47ATS14	211x423/457x211	457	1.50		

Bathtubs Aid systems for hygiene

The pleasure of having an invigorating and relaxing bath, as well as the simplest daily hygiene, becomes simple and natural thanks to our bathtubs with doors, because it can be done safely and independently. Easy access bathtubs makes life easier for those who use it, but also for those who assist. All bathtubs are designed to minimise inspections and maintenance, offering, on the other hand, many customisation possibilities. This is to meet all types of needs, whether related to the room in which it will be installed, often with little space, or to the physical and health conditions of the end user. The version with external opening - models 651 and 652 - thanks to the wide opening, allow for practical access, making it safe, functional and unique in its kind.

All Ponte Giulio bathtubs with doors are "made in Italy", both the components and the manufacturing.

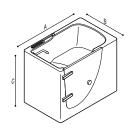
More information on www.pontegiulio.com

Life Carring Design 🗸 317









651 BATHTUB WITH DOOR WITH OUTWARD OPENING, **EQUIPPED WITH GRAB BAR ON BATHTUB BODY**

The bathtub features a system for the easy opening of the door by means of a lever placed on the bathtub body. The bathtub is equipped with heigh adjustable feet which allow for a stroke of 45 millimetres. The shower curtain rod, and relative ceiling supports (optional) are available in the following colours: B1,B2, D1,D2,D4,G1,G2,I1,I2,P4,R1,R7,W1,Y1,Y3.

When ordering, replace "xx" with this acronym. THE BATHTUB IS SUPPLIED WITH PANELS ON ALL SIDES

Material	Fibreglass
Colours / Finishes	WT

Code	AxBxC [mm]	Accessories	Weight no.[k	g] Model	€ x 1pc.	€ x 3 pcs.
M74MDS08	1150x780x930		75.00	651		
M74MDS06	1150x780x930	Mixer	75.00	651		





Ceiling support for curtain rod





U-shaped shower curtain rod with 25 rings





Polyester curtain, flame retardant and waterproof, 2400x1400 mm C53FFT06



bathtub edge

R92PRS32







652 BATHTUB WITH DOOR WITH OUTWARD OPENING, **EQUIPPED WITH GRAB BAR ON DOOR**

The bathtub features a system for the easy opening of the door by means of a lever placed on the bathtub body. The bathtub is equipped with heigh adjustable feet which allow for a stroke of 45 millimetres. The shower curtain rod, and relative ceiling supports (optional) are available in the following colours: B1,B2, D1,D2,D4,G1,G2,I1,I2,P4,R1,R7,W1,Y1,Y3.

When ordering, replace "xx" with this acronym. THE BATHTUB IS SUPPLIED WITH PANELS ON ALL SIDES

Material Fibreglass

Colours / Finishes

Code	AxBxC [mm]	Accessories	Weight no.[kg] Model	€ x 1pc.	€ x 3 pcs.
M74MDS09	1150x780x930		75.00	652		
M74MDS07	1150x780x930	Mixer	75.00	652		





Ceiling support for curtain rod

Size	Code	1 pc. [€]
400 mm	G01JTS10xx	
500 mm	G01JTS11xx	
600mm	GO1 ITS12xx	



U-shaped shower curtain rod with 25 rings

G01JRS25xx



Polyester curtain, flame retardant and waterproof, 2400x1400 mm C53FFT06



Flexible gasket for bathtub edge

R92PRS32

Y90SES61

© Ponte Giulio - Price list 20/2020









653_ BATHTUB WITH DOOR, INWARD OPENING, EQUIPPED **WITH SUPPORT GRAB BAR**

The bathtub features a system for the easy opening of the door by means of a lever placed on the bathtub body. The bathtub is equipped with heigh adjustable feet which allow for a stroke of 45 millimetres. The shower curtain rod, and relative ceiling supports (optional) are available in the following colours: B1,B2, D1,D2,D4,G1,G2,I1,I2,P4,R1,R7,W1,Y1,Y3.

When ordering, replace "xx" with this acronym. THE BATHTUB IS SUPPLIED WITH PANELS ON ALL SIDES

Material	Fibreglass
Colours / Finishes	WT

Code	AxBxC [mm]	Accessories	Weight no.[kg]	Model	€ x 1pc.	€ x 3 pcs.
M74MDS11	1300x750x920		55.00	653		
M74MDS12	1300x750x920	Taps and fittings	55.00	653/1		



Ceiling support for curtain rod





U-shaped shower curtain rod with 25

G01JRS25xx



Polyester curtain, flame retardant and waterproof, 2400x1400 mm C53FFT06



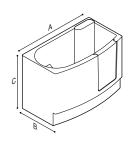
R92PRS32











654_ BATHTUB WITH DOOR, WITH INWARD OPENING

The taps and fittings that come with the bathtub include a mechanical mixer with diverter and shower head. The bathtub is equipped with heigh adjustable feet which allow for a stroke of 45 millimetres. The shower curtain rod, and relative ceiling supports (optional) are available in the following colours: B1, B2, D1, D2, D4, G1, G2, I1, I2, P4, R1, R7, W1, Y1, Y3. When ordering, replace "xx" with this acronym. THE BATHTUB IS SUPPLIED COMPLETE WITH FRONT PANEL, RIGHT PANEL AND DRAIN COLUMN

Material	Fibreglass
Colours / Finishes	WT

Code	AxBxC [mm]	Accessories	Weight no.[kg]	Model	€ x 1pc.	€ x 3 pcs.
M74MDS14	1300x750x920	Mixer	55.00	654		



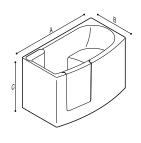












655 BUILT-IN BATHTUB WITH DOOR OPENING INWARDS. EQUIPPED WITH DRAINAGE SYSTEM EMBEDDED IN THE **FLOOR**

The bathtub has been designed to allow for the installation of a drain embedded in the floor. The bathtub is equipped with heigh adjustable feet which allow for a stroke of 45 millimetres. The shower curtain rod, and relative ceiling supports (optional) are available in the following colours: B1, B2, D1, D2, D4, G1, G2, I1, 12, P4, R1,R7, W1, Y1, Y3. When ordering, replace "xx" with this acronym. THE BATHTUB IS SUPPLIED COMPLETE WITH FRONT PANEL, LEFT PANEL AND DRAIN **COLUMN**

Material	Fibreglass
Colours / Finishes	WT

Code	AxBxC [mm]	Accessories	Weight no.[kg]	Model	€ x 1pc.	€ x 3 pcs.
M74MDS15	1265x730x850		45.00	655A		
M74MDS16	1265x730x850	Mixer (1)	45.00	655A		
M74MDS17	1265x730x850	Taps and fittings (2)	45.00	655A		



Ceiling support for curtain rod Code Size 400 mm G01JTS10xx 500 mm G01JTS11xx 600mm G01JTS12xx



U-shaped shower curtain rod with 25 G01JRS25xx



Polyester curtain, flame retardant and waterproof. 2800x1400 mm



Flexible gasket for bathtub edge

R92PRS32





Chrome-plated brass support grab bar

M74NKS02

Notes

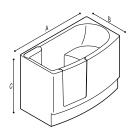
- (1) Mechanical mixer, diverter and complete shower
- (2) Flushvalve taps, diverter, complete shower The taps, supplied with the bathtub, are of the "flushvalve" type; the maximum flow rate is obtained with a quarter of a turn.











656_ BATHTUB WITH DOOR, WITH INWARD OPENING

The taps and fittings that come with the bathtub include a mechanical mixer with diverter and shower head. The bathtub is equipped with heigh adjustable feet which allow for a stroke of 45 millimetres. The shower curtain rod, and relative ceiling supports (optional) are available in the following colours: B1, B2, D1, D2, D4, G1, G2, I1, I2, P4, R1, R7, W1, Y1, Y3. When ordering, replace "xx" with this acronym. THE BATHTUB IS SUPPLIED COMPLETE WITH FRONT PANEL, LEFT PANEL AND DRAIN COLUMN.

Material	Fibreglass
Colours / Finishes	WT

Code	AxBxC [mm]	Accessories	Weight no.[kg] Model		€ х 1рс.	€ x 3 pcs.
M74MDS21	1265x700x930	Mixer	45.00	656		



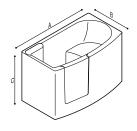
Ţ	Ceiling support for curtain rod			U-shaped shower	40/00/0	Polyester curtain, flame		Flexible gasket for
	Size	Code	1 pc. [€]	curtain rod with 25 rings		retardant and waterproof, 2800x1400 mm	200/200	bathtub edge
	400 mm	G01JTS10xx						
	500 mm	G01JTS11xx		G01JRS25xx		C53FFT16		R92PRS32
	600mm	G01JTS12xx						
						Right panel		Chrome-plated brass
								support grab bar
						Y87SBR94	ı J	M74NKS02
					1			











655_ BATHTUB WITH DOOR, WITH INWARD OPENING

The bathtub is equipped with heigh adjustable feet which allow for a stroke of 45 millimetres. The shower curtain rod, and relative ceiling supports (optional) are available in the following colours: B1, B2, D1, D2, D4, G1, G2, I1, I2, P4, R1, R7, W1, Y1, Y3. When ordering, replace "xx" with this acronym. THE BATHTUB IS SUPPLIED COMPLETE WITH FRONT PANEL, LEFT PANEL AND DRAIN COLUMN

Material	Fibreglass
Colours / Finishes	WT

Code	AxBxC [mm]	Accessories	Weight no	.[kg] Model	€ x 1pc.	€ x 3 pcs.
M74MDS18	1265x730x930		48.00	655B		
M74MDS19	1265x730x930	Mixer (1)	48.00	655B		
M74MDS20	1265x730x930	Mixer (2)	48.00	655B		

Ceiling support for curtain rod				
1 pc.				



U-shaped shower curtain rod with 25 rings

G01JRS25xx



Polyester curtain, flame retardant and waterproof, 2800x1400 mm

C53FFT16



Flexible gasket for bathtub edge

R92PRS32

Chrome-plated brass Right panel support grab bar Y87SBR94 M74NKS02

Notes

⁽¹⁾ Mechanical mixer, diverter and complete shower

⁽²⁾ Flushvalve taps, diverter, complete shower The taps, supplied with the bathtub, are of the "flushvalve" type; the maximum flow rate is obtained with a quarter of a turn.



Mirrors and lighting

Completing the bathroom with a mirror not only makes the room unique in style but also increases the level of comfort. Tested to withstand humid environments, our bathroom mirrors are practical and give light to the room, making it more spacious. Some have built-in lighting, others can be equipped with lighting fixtures, all use LED technology. This type of lighting, in addition to saving energy, offers a homogeneous light source.

More information on www.pontegiulio.com

Life Carring Design 225







HUG_FIXED MIRROR, 5 MM THICK, WITH BUILT-IN LED LIGHTING SYSTEM AND SWITCH, WITH TOUCH SENSOR

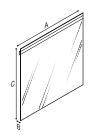
Material Glass

Colours / Finishes N.A.

Code	AxBxC [mm]	Weight no.[kg]	€ x 1pc.	€ x 3 pcs.
F47ATS18	660x30x950	8.5		







HUG_FIXED MIRROR, 5 MM THICK, WITH BUILT-IN LED LIGHTING SYSTEM AND SWITCH, WITH TOUCH SENSOR

Material Glass
Colours/Finishes N.A.

Code	AxBxC [mm]	Weight no.[kg]	€ x 1pc.	€ x 3 pcs.
F47ATS19	1000x30x950	13		

6.5



HUG_TILTING MIRROR, 5 MM THICK, WITH BUILT-IN LED LIGHTING SYSTEM AND SWITCH, WITH TOUCH SENSOR

Material Glass

Colours / Finishes N.A.

Code	AxBxC [mm]	Weight no.[kg]	€ x 1pc.	€ x 3 pcs.
F47JPS03	660x76x765	7		









STANDARD_TILTING MIRROR WITH SAFETY GLASS, EQUIPPED WITH REVERSIBLE TILTING LEVER

The tilt control lever is reversible for the right and left side. The mirror is supplied with the lever installed on the right side.

Material (Glass, Steel, Stainl	ess steel
------------	----------------------	-----------

Colours / Finishes

Code	AxBxC [mm]	Weight no.[kg]	€ х 1рс.	€ x 3 pcs.
F47JPS02	558x255x708	8.00		-









FAMILY_TILTING MIRROR WITH SAFETY GLASS, EQUIPPED WITH REVERSIBLE TILTING LEVER

The tilt control lever is reversible for the right and left side. The mirror is supplied with the lever installed on the right side.

Material Glass, Stainless steel

Colours / Finishes

F18ATSO1 476x64x700	Code	AxBxC [mm]	Weight no.[kg]	€ x 1pc.	€ x 3 pcs.
	F18ATS01	476x64x700			





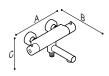
Taps and fittings

Taps and mixers for the bathroom designed to offer comfort, characterised by a "timeless" style and cutting-edge, environmentally-friendly technologies. Made in Italy quality.

More information on www.pontegiulio.it Life Carring Design 🗸 329







SOLO_EXTERNAL THERMOSTATIC COLD BODY MIXER FOR BATHTUB, EQUIPPED WITH SPOUT AND CONNECTION FOR FLEXIBLE HOSE IN THE LOWER PART.

Material	Brass		
Colours / Finishes	C1		

Code	AxBxC [mm]	Weight no.[kg]	€ x 1pc. € x 3 pcs.
H51GDS16	302x221x130	3	







SOLO_EXTERNAL THERMOSTATIC COLD BODY MIXER FOR SHOWER, EQUIPPED WITH CONNECTION FOR FLEXIBLE HOSE IN THE LOWER PART.



Material	Brass
Colours / Finishes	C1

Code	AxBxC [mm]	Weight no.[kg]	€ x 1pc.	€ x 3 pcs.
H51GDS15	302x110x64	2.8		-



ABS shower head with button equipped with flexible hose and support H51GHS01



Metal shower head with button equipped with flexible hose and hook H51GHS15

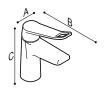


Ergonomic 3-jet shower head with flexible hose H51GHS54



FREE-FLOW OR "PUSH OPEN" WASHBASIN DRAIN





Material	Brass	
Colours / Finishes	C1	

Code	AxBxC [mm]	Weight no.[kg]	€ x 1pc.	€ x 3 pcs.
H50GBS15	64x123x162	2.8		-



Simple and precise movements for everyone. The ergonomic controls promote precision in managing the water temperature. The comfort of a simple gesture to ensure the safety of the whole family.

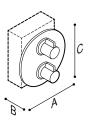












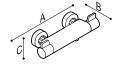
Material	Brass
Colours / Finishes	C1 ■■ ■

Code	AxBxC [mm]	Weight no.[kg]	€ x 1pc.	€ x 3 pcs.
H50GDS08	64x123x162	2.8		





SENIOR_EXTERNAL THERMOSTATIC MIXER FOR SHOWER



Material Brass

Colours / Finishes C1

Code	AxBxC [mm]	Weight no.[kg]	€ x 1pc.	€ x 3 pcs.
H50GDS06	64x123x162	2.8		



ABS shower head with button equipped with flexible hose and support H51GHS01



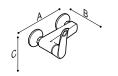
Metal shower head with button equipped with flexible hose and hook H51GHS15



Ergonomic 3-jet shower head with flexible hose H51GHS54







SENIOR_EXTERNAL SINGLE-CONTROL MIXER FOR SHOWER

Material Brass
Colours / Finishes C1

Code	AxBxC [mm]	Weight no.[kg]	€ x 1pc.	€ x 3 pcs.
H50GBS24	64x123x162	2.8		



ABS shower head with button equipped with flexible hose and support H51GHS01



Metal shower head with button equipped with flexible hose and hook H51GHS15

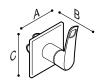


Ergonomic 3-jet shower head with flexible hose 199565654

© Ponte Giulio • Price list 20/2020




SENIOR_BUILT-IN SINGLE-CONTROL MIXER FOR SHOWER



Material	Brass
Colours / Finishes	C1

Code	AxBxC [mm]	Weight no.[kg]	€ x 1pc.	€ x 3 pcs.
H50GBS19	120x123x190	2.8		





Y90SES61

© Ponte Giulio - Price list 20/2020

CREATIVITY, LIVELINESS AND FUNCTIONALITY. "BAGNO CUCCIOLO" IS A BATHROOM **FURNISHING PROJECT** FOR CHILDREN, **CONSISTENT WITH** CHILDREN'S PHYSICAL SIZE AND MENTAL SPACE.

CONSOLE SINKS AND WASHBASIN TOPS

MILLEPIEDI LINE



P.338 Washbasin



Decorated washbasin

MILK LINE



P.338 Mini console sink without profile



P.340 Console sink with single



P.340 Console sink with two washbowls on double height top



P.341 Mini console sink with double washbowl without profile



P.340 Decorated console sink

BIRDO LINE



washbowl



Console sink with double washbowl



Console sink with single washbowl

TOILETS, BIDETS AND URINALS

MILLEPIEDI LINE



P.342 Floor-mounted toilet



P.343 Floor-mounted toilet



P.344 Wall-mounted toilet



P.343 Decorated floor-mounted toilet



Decorated wall-mounted toilet



Urinal



P.344 Long wall-mounted toilet



P.345 Wall-mounted toilet

SANITARY MODULES

BIRDO LINE



P.346 Decorated sanitary module for double washbasin



P.346 Decorated sanitary module for toilet

ACCESSORIES FOR BATHROOM FIXTURES







MULTIFUNCTION SHELVES AND CLOTHES HOOKS



P.353

Decorated panel with cup holder shelf



P.353

Decorated panel with shelf and towel hooks



P.358

Bar with cup holder modules with towel hook



P.354

Cup holder with single towel hook



P.356

Bar with cup holder modules with towel hook



P.349

Clothes hanger with three hooks



P.349

Clothes hanger with five hooks



P.348

Clothes hanger

MIRRORS



P.352

Mirrors



P.350

Mirror with HPL frame and low relief decoration



P.350

Mirror with acrylic stone frame

CHANGING TABLES



P.360

Folding changing table



P.360

Changing table cabinet with built-in washbowl



P.362

Washbasin top with special washbowl

TAPS AND FITTINGS

FURNISHINGS



P.353

Giraffe neck-shaped height measure



P.362

Single-control mixer for washbasin

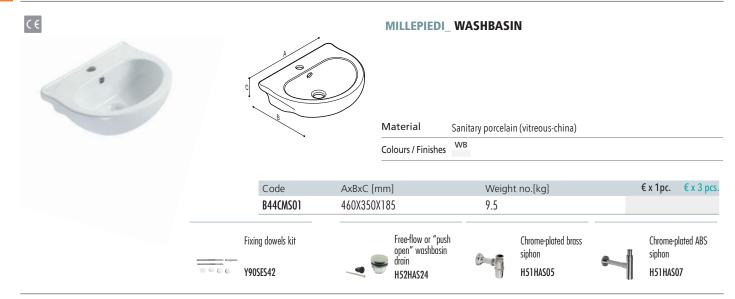


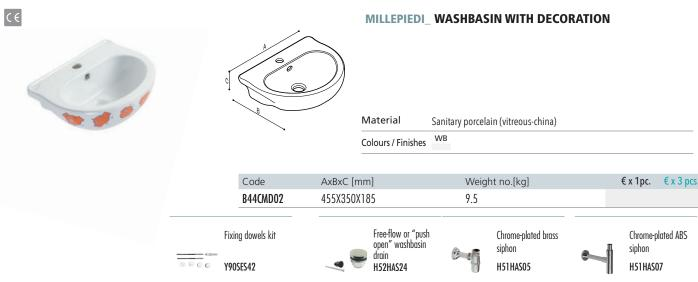
P.363

Wall-mounted single-control mixer

More information on www.pontegiulio.com

Kids design 337







$\operatorname{MILK}_$ MINI CONSOLE SINK WITH SQUARE WASHBOWL, EQUIPPED WITH BRACKET

	Material	Acrylic stone	
	Colours / Finishe	s W3	
Code	AxBxC [mm]	Weight no.[kg]	€ x 1pc. € x 3 pcs.
B44CNM03	550X420X89	5.0	
	Free-flow or "push	Chrome-plated brass	Chrome-plated ABS

siphon

H51HAS05

siphon Y90SES61

Ponte Giulio - Price list 20/2020

open" washbasin

drain

H52HAS24

(€ 🛂

€ x 1pc. € x 3 pcs

Chrome-plated ABS

€ x 1pc. € x 3 pcs

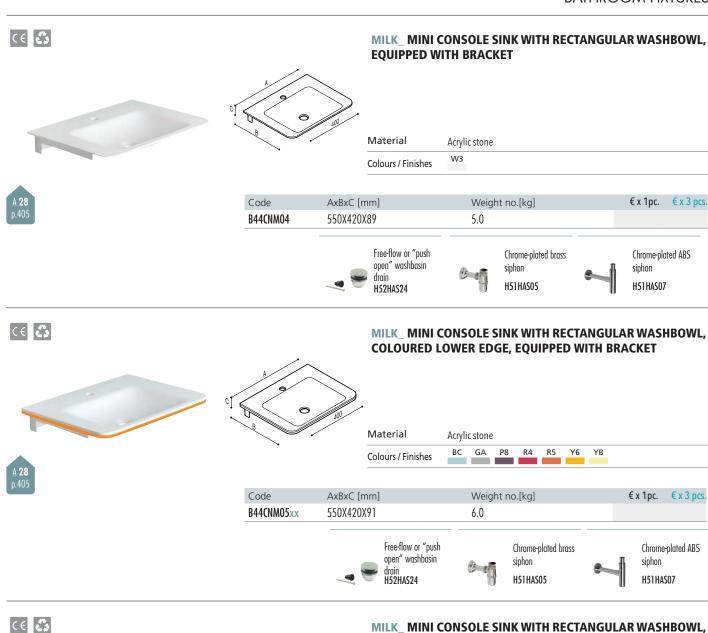
Chrome-plated ABS

siphon


H51HAS07

siphon

H51HAS07









Material	Acryli	c stone	<u>;</u>				
Colours / Finishes	ВС	GΑ	P8	R4	R5	Y6	YB
Colours / Tillisties							

Code	AxBxC [mm]	Weight no.[kg]	€ x 1pc.	€ x 3 pcs.
B44CNM06xx	550X420X91	5.5		

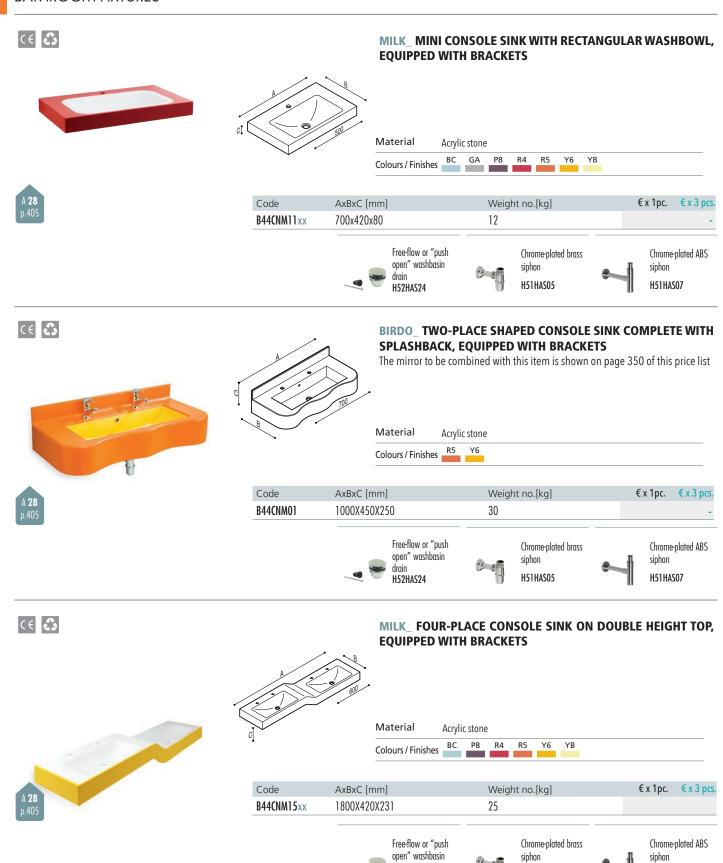




Chrome-plated brass siphon H51HAS05



Chrome-plated ABS siphon H51HAS07



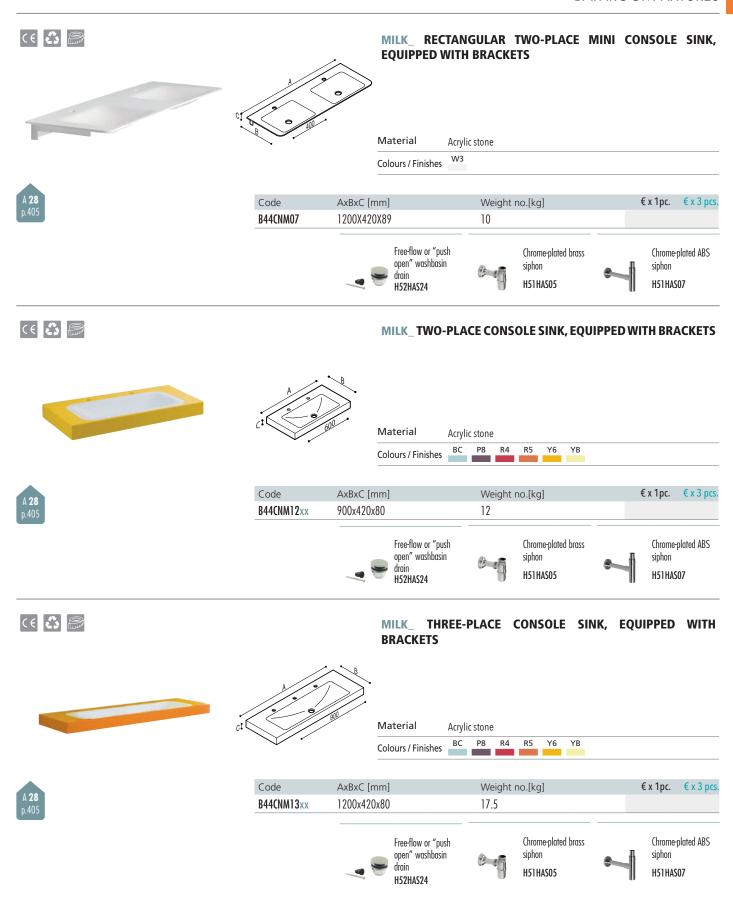
drain

H52HAS24

YA9\$FA6507

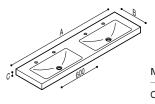
© Ponte Giulio - Price list 20/2020

H51HAS05





MILK_ FOUR-PLACE CONSOLE SINK, EQUIPPED WITH BRACKETS



Material	Acrylic	c stone	9				
Colours / Finishes	W3	ВС	P8	R4	R5	Y6	YB
Colours / Fillisties							

Code	AxBxC [mm]	Weight no.[kg]	€ x 1pc.	€ x 3 pcs.
B44CNM14xx	1600x420x80	18		





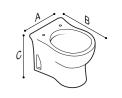
Chrome-plated brass siphon
H51HAS05



Chrome-plated ABS siphon
H51HAS07

MILLEPIEDI_ FLOOR-MOUNTED TOILET





Material Sanitary porcelain (vitreous-china)

Colours / Finishes WB

Code	AxBxC [mm]	Flush	Weight no.[kg]	€ x 1pc.	€ x 3 pcs.
B44CBS01	290x400x295	Floor	11.2		
B44CBS02	290x400x295	Wall	11.2		





B41DES01W1



Seat with seat cover, made of lacquered wood B41DES01B2



Seat with seat cover, made of lacquered wood B41DES01P1



Polyurethane edge cover B41DEM02Y6

BIRDO_ FLOOR-MOUNTED TOILET WITH DECORATION





Material	Sanitary porcelain (vitreous-china)
Colours / Finishes	WB

Code	AxBxC [mm]	Flush	Weight no.[kg]	Load [kg]	€ x 1pc.	€ x 3 pcs.
B44CBD07	290x400x295	Floor	11.2			
B44CBD08	290x400x295	Wall	11.2			

Seat with seat cover, made of lacquered wood

B41DES01W1



Seat with seat cover, made of lacquered wood B41DES01B2



Seat with seat cover, made of lacquered wood B41DES01P1



Polyurethane edge

B41DEM02Y6

MILLEPIEDI_ FLOOR-MOUNTED TOILET





Material Sanitary porcelain (vitreous-china)

Colours / Finishes



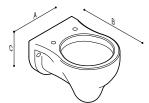
Code	AxBxC [mm]	Weight no.[kg]	Load [kg]	€ x 1pc.	€ x 3 pcs.
B44CBS06	290x390x305	11.2			

Polyurethane edge cover B41DEM02Y6

Kids design 343 More information on www.pontegiulio.com

MILLEPIEDI_ WALL-MOUNTED TOILET





Material	Sanitary porcelain (vitreous-china

Colours / Finishes W

B44CAS01	295x395x260	8.1			
Code	AxBxC [mm]	Weight no.[kg]	Load [kg]	€ x 1pc.	€ x 3 pc





Seat with seat cover, made of lacquered wood B41DES01W1





Seat with seat cover, made of lacquered wood B41DES01P1



Polyurethane edge cover
B41DEM02Y6

Pair of fixing brackets

B41DDS06

(€

BIRDO_ WALL-MOUNTED TOILET WITH DECORATION





Material	Sanitary porcelain (vitreous-china)
Colours / Finishes	WB

Code	AxBxC [mm]	Weight no.[kg]	Load [kg]	€ x 1pc.	€ x 3 pcs.
B44CAD02	295x395x260	8.1			





Seat with seat cover, made of lacquered wood

B41DES01W1





Seat with seat cover, made of lacquered wood B41DES01P1



Polyurethane edge cover

B41DEM02Y6

Pair of fixing brackets

B41DDS06

(€

MILLEPIEDI_ LONG WALL MOUNTED TOILET





Material Sanitary porcelain (vitreous-china)

Colours / Finishes WB

 Code
 AxBxC [mm]
 Weight no.[kg]
 Load [kg]
 € x 1 pc.
 € x 3 pcs

 B44CAS03
 290x540x295
 9.5





Seat with seat cover, made of lacquered wood

B41DES01W1



Seat with seat cover, made of lacquered wood B41DES01B2



Seat with seat cover, made of lacquered wood B41DES01P1



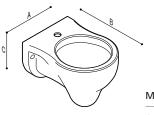
Polyurethane edge cover
B41DEM02Y6

Pair of fixing brackets

© Ponte Giulio - Price list 20/2020



MILLEPIEDI_ WALL-MOUNTED BIDET



Material Sanitary porcelain (vitreous-china) Colours / Finishes

Code	AxBxC [mm]	Weight no.[kg]	Load [kg]	€ х 1рс.	€ x 3 pcs.
B44CHS01	295x395x270	8.4			

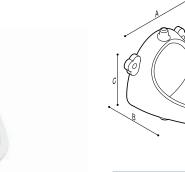
Pair of fixing brackets



B41DDS06



(€



MILLEPIEDI_ URINAL

Material Sanitary porcelain (vitreous-china)

Colours / Finishes

Code	AxBxC [mm]	Weight no.[kg]	Load [kg]	€ x 1pc.	€ x 3 pcs.
B44CQD13	335x250x430	4.8			



Timed power supply kit

H51HAS04



(€







Material Sanitary porcelain (vitreous-china)

WB Colours / Finishes

> Weight no.[kg] Load [kg]

€ x 1pc. € x 3 pcs.





Seat with seat cover, made of lacquered wood



Seat with seat cover, made of lacquered wood B41DES01B2

Code

B44CAS04



AxBxC [mm]

295x395x260

Seat with seat cover, made of lacquered wood B41DES01P1



8.1

Polyurethane edge cover B41DEM02Y6



Pair of fixing brackets

B41DES01W1

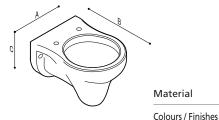


B41DDS06



BIRDO_ WALL-MOUNTED TOILET WITH DECORATION, RIMLESS





Material Sanitary porcelain (vitreous-china)

	Code B44CAD04	AxBxC [mm]	Weight no.[kg]	Load [kg]	€ x 1pc.	€ x 3 pcs.
-	В44САДИ4	295x395x260	0.1			





Seat with seat cover, made of lacquered wood

B41DES01W1





Seat with seat cover, made of lacquered wood B41DES01P1



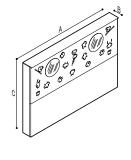
Polyurethane edge cover B41DEM02Y6

Pair of fixing brackets

B41DDS06







BIRDO_ DECORATED SANITARY MODULE FOR DOUBLE WASHBASIN

Inspectable sanitary module for 2 cantilever washbasins. Made of HPL, supported with decoration, proposed in light blue. 10 mm HPL partitions and top shelf, light blue, blue core. For the taps and fittings, refer to the specific section of this price list. The bracket must always be requested while ordering.

Material	HPL	
Colours / Finishes	BE	

Code	AxBxC [mm]	Weight [Kg] Washbasin places	€ x 1pc.	€ x 3 pcs.
B41EBD15	1515x155x1061	40 2		





Bracket for cantilever washbasin
B41DDS09









Chrome-plated brass siphon
H51HAS05



Chrome-plated ABS siphon
H51HAS07

Y90SES61

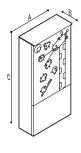
© Ponte Giulio • Price list 20/2020











BIRDO DECORATED SANITARY MODULE FOR TOILET

Inspectable sanitary module, for toilet. Made of HPL, supported with decoration, proposed in light blue. 10 mm HPL top shelf, light blue, blue core. For the taps and fittings, refer to the specific section of this price list. The optional toilet roll holder is available in the following colours: B1, B2, D1, D2, D4, G1, I1, I2, P1, R1, W1, Y1, Y3. Please note that all of the toilets of the "bagnocucciolo" collection except for the long wall-mounted version - B44CAS03 - can be installed on the module. If ordering wall-mounted toilets, remember that it is essential to request the frame.

Material	HPL
Colours / Finishes	BE

Code	AxBxC [mm]	Weight [Kg]	€ x 1pc.	€ x 3 pcs.
B41EBD11	515x210x1061	22		



Frame for wall-mounted toilet B41DDS07



Toilet roll holder

G01JES03xx



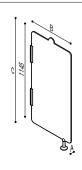
Kids design 347 More information on www.pontegiulio.com

FURNISHINGS AND ACCESSORIES









BIRDO_ PARTITION

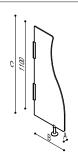
Material HPL BE Colours / Finishes

Code	AxBxC [mm]	Weight [Kg]	€ x 1pc. € x 3 pcs.
B41EES11	67x557x1247	12	









MILLEPIEDI_ PARTITION

The item can be customised according to the size and shape requested by the customer. Ask the Ponte Giulio technical department for details.

Material	HPL	
Colours / Finishes	YD	

Code	AxBxC [mm]	Weight [Kg]	€ x 1pc.	€ x 3 pcs.
B41EES01	67x430x1200	10		
B41EES02	67x606x1200	12		

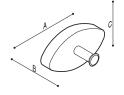






NYLON_ SINGLE CLOTHES HOOK





Material	Polya	mide									
Colours / Finishes	B1	В2	D1	D2	D4	G1	G2	l1	12	P4	R1
	R7	W1	Y1	Y3							

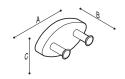
Code	AxBxC [mm]	Weight [Kg]	€ x 1pc. € x 3 pcs.
F17AKN01xx	69x32x40	0.02	





NYLON_ DOUBLE CLOTHES HOOK



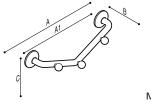


Material	Polya	mide									
Colours / Finishes	В1	В2	D1	D2	D4	G1	G2	I1	12	P4	R1
	R7	W1	Y1	Y3						_	

Code	AxBxC [mm]	Weight [Kg]	€ x 1pc.	€ x 3 pcs.
F17AKN02xx	69x32x40	0.02		

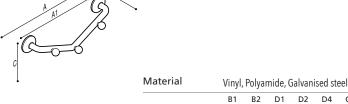






NYLON_ CLOTHES HANGER WITH 3 COLOURED HOOKS





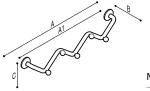
Colours / Finishes

Code	AxBxC [mm]	A1	Weight [Kg]	€ x 1pc. € x 3 pcs.
G01JQS19xx	430x95x115	363	0.6	





NYLON_ CLOTHES HANGER WITH 4 COLOURED HOOKS

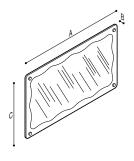


Material	Vinyl, Polyamide, Galvanised steel										
	B1	B2	D1	D2	D4	G1	G2	I1	12	P4	R1
Colours / Finishes	R7	W1	Y1	Y3							

Code	AxBxC [mm]	A1	Weight [Kg]	€ x 1pc. € x 3 pcs.
G01JQS18xx	727x95x123	660	1.00	







$\ensuremath{\mathsf{MILK}}\xspace_{-}$ MIRROR, WITH SAFETY GLASS, WITH COLOURED FRAME

The item shown in the photo features screw caps with a contrasting colour (orange). When ordering, it is possible to request a different colour among those available. Ask the Ponte Giulio technical department for details. This item can be combined with the console sink B44CNM01 P. 340

Material	Glass, Acrylic stone
Colours / Finishes	R5 Y6

Code	AxBxC [mm]	€ x 1pc.	€ x 3 pcs.
F44ATM01xx	1000x12x600		







BIRDO_ MIRROR, WITH SAFETY GLASS AND COLOURED FRAME DECORATED WITH LION HEAD

Material	Glass, HPL
Colours / Finishes	BE

Code	AxBxC [mm]	Weight [Kg]	€ x 1pc.	€ x 3 pcs.
F41ATS01	Ø 470x21	3.15		

45





MILK_ MIRROR, WITH SAFETY GLASS AND COLOURED FRAME DECORATED WITH BEAR HEAD

Material Glass, HPL
Colours / Finishes BE

Code	AxBxC [mm]	Weight [Kg]	€ x 1pc. € x 3 pcs.
F41ATS02	Ø 470x21	3.15	







MILK_ MIRROR, WITH SAFETY GLASS AND COLOURED FRAME **DECORATED WITH GOAT HEAD**

Material Glass, HPL BE Colours / Finishes

Code	AxBxC [mm]	Weight [Kg]	€ x 1pc.	€ x 3 pcs.
F41ATS03	Ø 470x21	3.15		

63





MILK_ MIRROR, WITH SAFETY GLASS AND COLOURED FRAME **DECORATED WITH GIRAFFE HEAD**

Material Glass, HPL Colours / Finishes

Code	AxBxC [mm]	Weight [Kg]	€ x 1pc.	€ x 3 pcs.
F41ATS04	Ø 470x21	3.15		

43





MILK_ MIRROR, WITH SAFETY GLASS AND COLOURED FRAME **DECORATED WITH MOOSE HEAD**

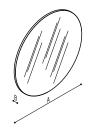
Material Glass, HPL BE Colours / Finishes

Code	AxBxC [mm]	Weight [Kg]	€ x 1pc.	€ x 3 pcs.
F41ATS05	Ø 470x21	3.15		

Kids design 251 More information on www.pontegiulio.com

63





MILLEPIEDI_ ROUND MIRROR, WITH SAFETY GLASS, WITHOUT

FRAME

The mirror support unit can be supplied in the following colours on request: B1-B2-D1-D2-D4-G1-G2-I1-I2-P4-R1-R7-W1-Y1-Y3.

Material Glass

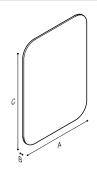
Colours / Finishes

Code	AxBxC [mm]	Weight [Kg]	€ x 1pc.	€ x 3 pcs.
F41JPS17	Ø 250x5	0.37		

Mirror support unit







MILK_ RECTANGULAR MIRROR, WITH SAFETY GLASS

The mirror support unit can be supplied in the following colours on request: B1-B2-D1-D2-D4-G1-G2-I1-I2-P4-R1-R7-W1-Y1-Y3.

Material Glass

Colours / Finishes

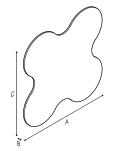
Code	AxBxC [mm]	Weight [Kg]	€ x 1pc.	€ x 3 pcs.
F44ATS01	280x5x400	0.37		

Mirror support unit



63





MILK_ FLOWER-SHAPED MIRROR, WITH SAFETY GLASS

The mirror support unit can be supplied in the following colours on request: B1-B2-D1-D2-D4-G1-G2-I1-I2-P4-R1-R7-W1-Y1-Y3.

Material Glass

Colours / Finishes

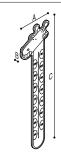
Code	AxBxC [mm]	Weight [Kg]	€ x 1pc.	€ x 3 pcs.
F44ATS02	400x5x400	0.40		

Mirror support unit







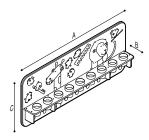


BIRDO_ HEIGHT MEASURE, WITH GIRAFFE HEAD

Material	HPL
Colours / Finishes	BE
Colours / Fillishes	

Code	AxBxC [mm]	Weight [Kg]	€ x 1pc.	€ x 3 pcs.
B41EBD12	272x11x1052	1.5		





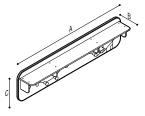
BIRDO_DECORATED PANEL WITH CUP HOLDER SHELF AND **TOWEL HOOKS**

Material HPL Colours / Finishes

Code	AxBxC [mm]	Weight [Kg]	€ х 1рс.	€ x 3 pcs.
B41EBD13	1198x146x499	4.5		

42





BIRDO_DECORATED PANEL WITH SHELF AND TOWEL HOOKS

Material HPL Colours / Finishes BE

Code	AxBxC [mm]	Weight [Kg]	€ x 1pc.	€ x 3 pcs.
B41EBD14	1257x172x309	2.5		

More information on www.pontegiulio.com Kids design 353







JUNGLE_CUP HOLDER COMPLETE WITH TOWEL HOOK, STAR SHAPE

On request, the item can also be supplied in colour B6. For other colours, contact the Ponte Giulio technical department.

Material	Steel, Polyamide
Colours / Finishes	Y4

Code	AxBxC [mm]	Weight [Kg]	€ x 1pc.	€ x 3 pcs.
F44ALS01	80x140x250	0.35		

23





JUNGLE_CUP HOLDER COMPLETE WITH TOWEL HOOK, FLOWER

On request, the item can also be supplied in colour Y4. For other colours, contact the Ponte Giulio technical department.

Material	Steel, Polyamide
Colours / Finishes	G5

Code	AxBxC [mm]	Weight [Kg]	€ x 1pc.	€ x 3 pcs.
F44ALS02	85x140x250	0.35		

45





JUNGLE_CUP HOLDER COMPLETE WITH TOWEL HOOK, BIRD SHAPE

On request, the item can also be supplied in colour R6. For other colours, contact the Ponte Giulio technical department.

Material	Steel, Polyamide
Colours / Finishes	B6

Code	AxBxC [mm]	Weight [Kg]	€ x 1pc.	€ x 3 pcs.
F44ALS03	80x140x250	0.35		







JUNGLE_CUP HOLDER COMPLETE WITH TOWEL HOOK, **MONKEY SHAPE**

On request, the item can also be supplied in colour T5. For other colours, contact the Ponte Giulio technical department.

Material	Steel, Polyamide
Colours / Finishes	P9

Code	AxBxC [mm]	Weight [Kg]	€ x 1pc.	€ x 3 pcs.
F44ALS04	80x140x250	0.35		







JUNGLE_CUP HOLDER COMPLETE WITH TOWEL HOOK, BEAR

On request, the item can also be supplied in colour T5. For other colours, contact the Ponte Giulio technical department.

Material	Steel, Polyamide
Colours / Finishes	R6

Code	AxBxC [mm]	Weight [Kg]	€ x 1pc.	€ x 3 pcs.
F44ALS05	104x140x250	0.35		







JUNGLE BAR WITH TWO CUP HOLDERS COMPLETE WITH **TOWEL HOOK**

The bar is supplied in the standard configuration with a bear shape and a star shape. The choice of colour refers exclusively to the bar, which is available in 2 colours.

Material	Steel, Polyamide
Colours / Finishes	P7 B7

Code	AxBxC [mm]	Weight [Kg]	€ x 1pc.	€ x 3 pcs.
F44JES12xx	235x140x250	1.04		

Kids design 255 More information on www.pontegiulio.com







JUNGLE_BAR WITH TWO CUP HOLDERS COMPLETE WITH TOWEL HOOK

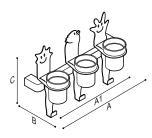
The bar is supplied in the standard configuration with a bear shape and a star shape. The choice of colour refers exclusively to the bar, which is available in 2 colours.

Material	Steel, Polyamide
Colours / Finishes	P7 B7

Code	AxBxC [mm]	Weight [Kg]	€ x 1pc.	€ x 3 pcs.
F44JES02xx	235x140x250	1.04		







JUNGLE_BAR WITH THREE CUP HOLDERS COMPLETE WITH TOWEL HOOK

The bar is supplied in the standard configuration with three shapes: a star, a bird and a flower. The choice of colour refers exclusively to the bar, which is available in 2 colours

Material	Steel, Polyamide		
Colours / Finishes	P7	В7	
Colours / Tillisties			

Code	AxBxC [mm]	Weight [Kg]	€ x 1pc.	€ x 3 pcs.
F44JES03xx	365x140x250	1.39		







JUNGLE_BAR WITH THREE CUP HOLDERS COMPLETE WITH TOWEL HOOK

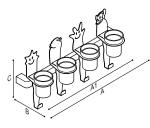
The bar is supplied in the standard configuration with a bear shape, a flower shape and a monkey shape. The choice of colour refers exclusively to the bar, which is available in 2 colours.

Colours / Finishes P7 B7	Material	Steel, Polyamide	
	Colours / Finishes	P7 B7	

Code	AxBxC [mm]	Weight [Kg]	€ x 1pc.	€ x 3 pcs.
F44JES13xx	365x140x250	1.39		







JUNGLE_BAR WITH FOUR CUP HOLDERS COMPLETE WITH TOWEL HOOK

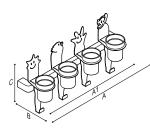
The bar is supplied in the standard configuration with a star shape, a bird shape, a flower shape and a monkey shape. The choice of colour refers exclusively to the bar, which is available in 2 colours.

Material	Steel, Polyamide		
Colours / Finishes	P7	B7	
Colours / Tillistics			

Code	AxBxC [mm]	Weight [Kg]	€ x 1pc.	€ x 3 pcs.
F44JES04xx	495x140x250	1.74		







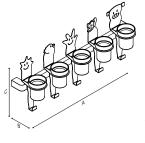
JUNGLE_BAR WITH FOUR CUP HOLDERS COMPLETE WITH TOWEL HOOK

The bar is supplied in the standard configuration with a star shape, a bird shape, a monkey shape and a bear shape. The choice of colour refers exclusively to the bar, which is available in 2 colours.

Material	Steel, Polyamide		
Colours / Finishes	P7	B7	

Code	AxBxC [mm]	Weight [Kg]	€ x 1pc.	€ x 3 pcs.
F44JES14xx	495x140x250	1.74		





JUNGLE_BAR WITH FIVE CUP HOLDERS COMPLETE WITH TOWEL HOOK

The bar is supplied in the standard configuration with a star shape, a bird shape, a flower shape, a monkey shape and a bear shape. The choice of colour refers exclusively to the bar, which is available in 2 colours.

Material	Steel, Polyamide	
Colours / Finishes	P7 B7	

Code	AxBxC [mm]	Weight [Kg]	€ x 1pc.	€ x 3 pcs.
F44JES05xx	625x140x250	2.10		

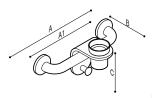
More information on www.pontegiulio.com

Kids design 🗸 357

FURNISHINGS AND ACCESSORIES







JUNGLE_BAR WITH CUP HOLDER MODULE COMPLETE WITH TOWEL HOOK

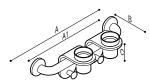
The cup and the hook are supplied in colour B1. The choice of colour refers exclusively to the bar and to the flange cover.

Material	Antiba	acteria	l vinyl,	Acryli	stone,	Polya	mide,	Galvar	ised s	teel		
Colours / Finishes	B1	В2	D1	D2	D4	G1	G2	I1	12	P4	R1	
	R7	W1	Y1	Y3								

Code	AxBxC [mm]	A1	Weight [Kg]	€ x 1pc.	€ x 3 pcs.
G44JES01xx	372x180x163	300			








JUNGLE_BAR WITH TWO CUP HOLDER MODULES COMPLETE WITH TOWEL HOOK

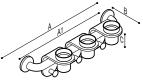
The cups and the hooks are supplied in colours B1, W1. The choice of colour refers exclusively to the bar and to the flange cover.



Code	AxBxC [mm]	A1	Weight [Kg]	€ x 1pc.	€ x 3 pcs.
G44JES02xx	472x180x163	400			







JUNGLE_BAR WITH THREE CUP HOLDER MODULES COMPLETE WITH TOWEL HOOK

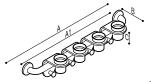
The cups and the hooks are supplied in colours B1, W1, Y1. The choice of colour refers exclusively to the bar and to the flange cover.

Material	Antib	acteria	l vinyl,	Acrylic	stone	, Polya	mide,	Galvan	ised s	teel	
Colours / Finishes	B1	B2	D1	D2	D4	G1	G2	I1	12	P4	R1
	R7	W1	Y1	Y3							

Code	AxBxC [mm]	A1	Weight [Kg]	€ x 1pc.	€ x 3 pcs.
G44JES03xx	572x180x163	500			







JUNGLE_BAR WITH FOUR CUP HOLDER MODULES COMPLETE WITH TOWEL HOOK

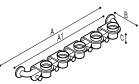
The cups and the hooks are supplied in colours B1, W1, Y1, R1. The choice of colour refers exclusively to the bar and to the flange cover.

Material	Antib	acteria	l vinyl,	Acryli	c stone	, Polya	mide, (Galvar	nised s	teel		
Colours / Finishes	B1	В2	D1	D2	D4	G1	G2	I1	12	P4	R1	_
	R7	W1	Y1	Y3								

Code	AxBxC [mm]	A1	Weight [Kg]	€ x 1pc.	€ x 3 pcs.
G44JES04xx	772x180x163	700			







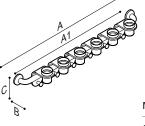
JUNGLE_BAR WITH FIVE CUP HOLDER MODULES COMPLETE WITH TOWEL HOOK

The cups and the hooks are supplied in colours B1, W1, Y1, R1, G1. The choice of colour refers exclusively to the bar and to the flange cover.

Material	Antib	acteria	l vinyl,	Acrylic	stone	, Polya	mide,	Galvan	ised s	teel	
Colours / Finishes	B1	B2	D1	D2	D4	G1	G2	I1	12	P4	R1
	R7	W1	Y1	Y3							

Code	AxBxC [mm]	A1	Weight [Kg]	€ x 1pc.	€ x 3 pcs.
G44JES05xx	872x180x163	800			





JUNGLE_BAR WITH FIVE CUP HOLDER MODULES COMPLETE WITH TOWEL HOOK

The cups and the hooks are supplied in colours B1, W1, Y1, R1, G1, B2. The choice of colour refers exclusively to the bar and to the flange cover. It is possible to make longer items with a greater number of modules. For these needs, ask the Ponte Giulio technical department for details.

Material	Antib	acteria	l vinyl,	Acryli	c stone	, Polya	mide, (Galvar	nised s	teel	
Colours / Finishes	B1	B2	D1	D2	D4	G1	G2	I1	12	P4	R1
	R7	W1	Y1	Y3							

Code	AxBxC [mm]	A1	Weight [Kg]	€ x 1pc.	€ x 3 pcs.
G44JES06xx	1072x180x163	1000			

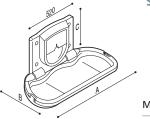
More information on www.pontegiulio.com

Kids design 🗸 359





STANDARD_WALL-MOUNTED FOLDING CHANGING TABLE



Material	Polypropylene
Colours / Finishes	

Colours / Finishes

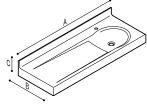
Code	AxBxC [mm]	Load [Kg]	Weight [Kg]	€ x 1pc.	€ x 3 pcs.
F70APS01	914x520x531	136.1	8.16		











MILK CHANGING TABLE WITH **BUILT-IT WASHBASIN, EQUIPPED WITH SUPPORT SHELVES**

For the taps and fittings to be chosen separately, select your favourite item in the taps and fittings section of this price list.

Suitable for children up to 15Kg. (Type 2 changing table - UNI EN 12221-1)

Material Acrylic stone W3 Colours / Finishes

Code	AxBxC [mm]	Tank position	Weight [Kg]	€ x 1pc.	€ x 3 pcs.
B46EDR01	1400x530x200	Right side	24		
B46EDL01	1400x530x200	Left side	24		





Chrome-plated brass siphon H51HAS05



Chrome-plated ABS siphon H51HAS07









MILK_CHANGING TABLE WITH **BUILT-IT WASHBASIN, EQUIPPED WITH LEGS AND SHELVES**

For the taps and fittings to be chosen separately, select your favourite item in the taps and fittings section of this price list.

Suitable for children up to 15Kg. (Type 2 changing table - UNI EN 12221-1)

Material	Acrylic stone, Aluminium
Colours / Finishes	W3

Code	AxBxC [mm]	Tank position	Weight [Kg]	€ х 1рс.	€ x 3 pcs.
B46EDR02	1400x530x900	Right side	31		
B46EDL02	1400x530x900	Left side	31		



Free passage or "push open" washbasin drain H52HAS24



Chrome-plated brass siphon H51HAS05



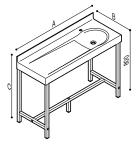
Chrome-plated ABS siphon H51HAS07











MILK CHANGING TABLE WITH **BUILT-IT** WASHBASIN, **EQUIPPED WITH SELF-BEARING STRUCTURE**

For the taps and fittings to be chosen separately, select your favourite item in the taps and fittings section of this price list.

Suitable for children up to 15Kg. (Type 2 changing table - UNI EN 12221-1)

Material	Acrylic stone, Aluminium
Colours / Finishes	W3

Code	AxBxC [mm]	Tank position	Weight [Kg]	€ x 1pc.	€ x 3 pcs.
B46EDR03	1400x530x900	Right side	34		
B46EDL03	1400x530x900	Left side	34		



Free passage or "push open" washbasin drain H52HAS24



Chrome-plated brass siphon H51HAS05



Chrome-plated ABS siphon H51HAS07

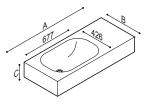
Kids design 361More information on www.pontegiulio.com











MILK WASHBASIN TOP WITH WASHBOWL OF SHAPE AND **DEPTH SUITABLE TO WASH NEWBORN BABIES**

For the taps and fittings to be chosen separately, select your favourite item in the taps and fittings section of this price list.

Material	Acrylic stone, Aluminium
Colours / Finishes	W3

Code	AxBxC [mm]	Tank position	Weight [Kg]	€ x 1pc.	€ x 3 pcs.
B44CXR01	1200x520x200	Right side			
B44CXR01	1200x520x200	Left side			





Chrome-plated brass siphon H51HAS05

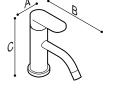


Chrome-plated ABS siphon H51HAS07





STANDARD_SINGLE-CONTROL MIXER FOR WASHBASIN



Material Brass Colours / Finishes Multicolour

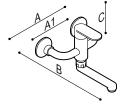
Code	AxBxC [mm]	Weight [Kg]	€ x 1pc.	€ x 3 pcs.
H50GBS25	40x145x150	1.15		







STANDARD_SINGLE-CONTROL MIXER FOR WALL-MOUNTED **WASHBASIN**



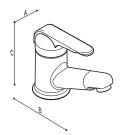
Material	Brass
Colours / Finishes	Multicolour

Code	AxBxC [mm]	A1	Weight [Kg]	€ x 1pc. € x 3 pcs.
H50GBS26	215x240x165	150	1.15	

Free passage or "push open" washbasin drain H52HAS24







STANDARD_MULTICOLOUR SINGLE-CONTROL MIXER FOR **WASHBASIN**

Material ABS Colours / Finishes Multicolour

Code	AxBxC [mm]	Weight [Kg]	€ x 1pc.	€ x 3 pcs.
H50GBS21	50x151x118	1.15		



Kids design 363 More information on www.pontegiulio.com



Product kits

This section includes a series of offers that are intended "ready for use", where everything required for installation is included.

The "philosophy" on which the offer is based is to offer a "solution" rather than a simple "item"; the company presents "product packages" so that, regardless of the interlocutor, there are no errors and nothing is forgotten because a single code identifies everything required. The "kits" offered represent a combination of product and service, emphasising the specialisation that Ponte Giulio has acquired in over twenty years of experience. The customer gains time and, above all, a complete solution, ready for use and selected by a specialist.





CASUAL+_ COLLECTION KIT FOR TOILET AREA



		Material	Not applicable			
		Colours / Finishes	Not applicable			
Code				Model	€ x 1pc.	€ x 3 pcs.
W40TBS05				K10		
	Toilet, with	n floor drain				

Fixing elements for toilet

Seat with seat cover, made of polypropylene

Toilet, with wall drain

W40TBS06

Seat with seat cover, made of polypropylene



Fixing elements for toilet



CASUAL+_ COLLECTION KIT FOR WASHBASIN AREA



Material Not applicable Colours / Finishes Not applicable

K11

Model	€ x 1pc.	€ x 3 pcs
K22		
		•



	- Contract		
W40TAS01		K20	



Flexible siphon with hole cover washer



Fixing dowels kit



Long lever single-control mixer

Washbasin with elbow rests

Y90SES61

© Ponte Giulio - Price list 20/2020





PAINT_ WHITE PAINTED STEEL GRAB BAR KIT FOR BATHROOM FOR THE DISABLED



	Material	Not applicable		
	Colours / Finishes	Not applicable		
Code			€ x 1pc.	€ x 3 pcs.
W06TCS01				
533 mm	grab bar/warm white	e, painted steel		
683 mm	grab bar/warm white	e, painted steel		
800 mm	ı folding support handle	e/warm white, painted steel		
500x60	0 mm tilting mirror wit	h white edge, safety glass		






STAINLESS STEEL WITH SATIN FINISH_ GRAB BAR KIT, STAINLESS STEEL WITH SATIN FINISH, FOR BATHROOM FOR **THE DISABLED**



			Material	Not applicable			
			Colours / Finishes	Not applicable			
Code						€ x 1pc.	€ x 3 pcs.
W55TCS01							
	,	536 mm g	grab bar, stainless ste	el with satin finish			
	,	689 mm g	grab bar, stainless ste	el with satin finish			
	0	800 mm f	olding support handl	e, stainless steel witl	ı satin finish		
		450x600	mm tilting mirror wit	h white edge, safety	glass		



Fixing systems

The anchors are distinguished according to their operating principle, the material they are made of or the basic support of the installation. In general, they can be divided into two types: mechanical and chemical; mechanical anchors resist by exploiting the friction between the materials. Chemical anchors resist by exploiting the bond that is created between a synthetic resin, the base material and the anchor bar. In this section of the price list we have chosen to offer only mechanical anchors; alongside a selection of traditional anchors, some other excellent ones, in terms of characteristics, quality and practicality, have been chosen. Remember that the "aids" must be attached to walls by qualified expert personnel, who are responsible for choosing the most suitable fastening elements according to the wall on which the aid must be installed.

FASTENING ELEMENTS FOR LIGHT WALLS

Wingits®, the strongest anchor system for light walls in the world.

Characteristics

No reinforcements are required on the walls.

- It does not lose its holding capacity.
- It is fire resistant and does not fear contact with water.
- It has unmatched strength.
- It has been used for over 15 years in the USA.
- Used by the most important American hotel chains.

Fast installation



It is installed in a few seconds and it is stronger than a fastening element on a concrete wall.

SIMPLE SINGLE ANCHOR Material Structural plasti



Material	Structural plastic	
Code	€ x 1pc.	€ x 3 pcs.
Y96SES65		

SIMPLE DOUBLE ANCHOR

Material

Code	€ x 1pc.	€ x 3 pcs
Y96SES56		

Structural plastic

STRUCTURAL ANCHOR



€ v 1nc	€ x 3 pcs.
C x Tpc.	C X O pcs.
	ex ipc.



DRILL BITS FOR CERAMIC

Material	Steel, Tungsten carbide			
Code	Dimensions [mm]	€ x 1pc.	€ x 3 pcs.	
Y96SFS01	19 Ø			
Y96SFS02	22 Ø			

TRADITIONAL FASTENING ELEMENTS

Fastening elements with nylon dowels can be used in concrete, solid and perforated bricks and plasterboard.

They consist of a bush with expanding sections, coupled with a steel screw. For approved systems, each dowel is associated with a special screw, in order to obtain maximum tightness. Due to the sensitivity of the plastic material to temperature, it is normally necessary for the temperature not to drop below 0°C during installation.

6X70 FASTENING ELEMENT



Material	Nylon, Stainless steel					
Code	€ x 1pc.	€ x 3 pcs.				
Y90SES61						



10X60 FASTENING ELEMENT

Material Nylon, Stainless steel						
Code	€ x 1pc.	€ x 3 pcs				
Y90SES71	Y90SFS6					

© Ponte Giulio • Price list 20/2020

Spare parts


This section lists the components of the products in order to allow for a product to be repaired, before purchasing a new one.

We believe that this also means respect for the environment and containment of costs, in particular for the end user. The choice was made on the basis of experience, rather than on the basis of the type of product, considering that for anything that is not found on the following pages, it is possible to contact the Ponte Giulio technical department for advice.



Suitable exclusively for item B41CQC01

STANDARD_GRID FOR DISPOSAL UNIT





STANDARD FIXING-FLANGE COVER

Material	Polya	mide									
Colours / Finishes	В1	В2	D1	D2	D4	G1	G2	I1	12	P4	R1
	R7	W1	Y1	Y3							
Code									€ x 1	pc.	€ x 3 pcs.
Y87JIN08xx											



BASE FOR MIRROR HOLDER

Material	Polyamide		
Colours / Finishes	D1		
Code		€ x 1pc.	€ x 3 pcs.
Y87JIN03			



URBAN PEOPLE_JOINT AND FIXING PLATE COVER

Material	ABS				
Colours / Finishes	C1				
Code				€ x 1pc.	€ x 3 pcs.
Y87JIS61					

Used and suitable only for item with code H50GBS02

STANDARD_REMOVABLE SPOUT FOR MIXER





Used and suitable only for item with code H50GBS02. The overall length is

150 cm

STANDARD_FLEXIBLE HOSE FOR REMOVABLE SPOUT

Material	Not applicable			
Colours / Finishes	C1			
Code		€ x ·	lpc.	€ x 3 pcs.
H50GHS03		Y9	OSES61	
		© Ponte Giulio »	Price list	20/2020





URBAN PEOPLE_LONG LEVER FOR MIXER

Material	Chrome-plated brass		
Colours / Finishes	C1		
Code		€ х 1рс.	€ x 3 pcs.
H50GKS01			



STANDARD_SHORT LEVER FOR MIXER

Chrome-plated brass

Material

Colo	urs / Finishes	C1						
Со	de					€ x 1pc	€ x 3 pc	S.
H50	GKS02							

STANDARD_CARTRIDGE FOR MIXER



Material	not applicable			
Colours / Finishes	not applicable			
Code		€x	1рс.	€ x 3 pcs.
H50GMS01				



Used with item with code H51GHS01. The overall length is 120 cm

STANDARD_FLEXIBLE HOSE FOR SHOWER HEAD

Material	Vinyl		
Colours / Finishes	White		
Code		€ x 1pc.	€ x 3 pcs.
H51GHS02			



Used with thermostatic taps and mixers

STANDARD_ABS SHOWER HEAD WITH BUTTON

Material	ABS		
Colours / Finishes	White		
Code		€ x 1pc.	€ x 3 pcs.
H51GHS03			



Compatible with item with code H51GHS03

STANDARD_WALL SUPPORT FOR SHOWER CONNECTION

Material	ABS		
Colours / Finishes	White		
Code		€ x 1pc.	€ x 3 pcs
H51GHS06			





STANDARD_LONG LEVER FOR THERMOSTATIC MIXER

Material	not applicable		
Colours / Finishes	C1		
Code		€ x 1pc.	€ x 3 pcs.
H51GKS02			

Suitable for all timed taps.

When ordering, specify the code of the tap.

STANDARD_VALVE FOR TIMED TAPS

Material	not applicable		
Colours / Finishes	not applicable		
Code		€ x 1pc.	. € x 3 pcs
H51GMS01			



Suitable for all thermostatic mixers.

When ordering, specify the code of the mixer.

STANDARD_CARTRIDGE FOR THERMOSTATIC MIXERS

Material not applicable Colours / Finishes not applicable

€ x 1pc. € x 3 pcs. Code H51GMS03



Suitable for all thermostatic mixers.

STANDARD_VALVE FOR THERMOSTATIC MIXERS



When ordering, specify the code of the mixer.

Material	not applicable		
Colours / Finishes	not applicable		
Code		€ x 1 ₁	oc. €x3pcs
H51GMS04			



Used in the articulated siphon with code H51HAS01, H51HAS02

STANDARD_COVER FOR FLEXIBLE SIPHON

Material Colours / Finishes not applicable Code € x 1pc. € x 3 pcs H51HAS12



Used for grab bars and supports of the Morphos line

MORPHOS_ROUND FLANGE COVER

Material	Polyamide									
Colours / Finishes	B1 B2	D1	D2	G1	G2	I1	12	R1	W1	Y1
Code							€	€ x 1po	c. (Ex3pcs.
Y87JIS01xx								Y90SE	S61	
						© F	onte Giu	ılio 。 Pr	ice list	20/2020

URBAN PEOPLE_SMALL COUNTER-PLATE

Material	Polyamide		
Colours / Finishes	D1		
Code		€ х 1рс.	€ x 3 pcs
Y87JIS45			



HUG_PLATE COVER

Material	Stainl	ess ste	el, ABS			
Colours / Finishes	C1		WE			
Code					€ х 1рс.	€ x 3 pcs.
F18JIS01xx						
F18JISO1C1						



HUG_FIXING-FLANGE COVER

Material	ABS					
Colours / Finishes	C1 PB	WE	D4			
Code					€ x 1pc.	€ x 3 pcs.
Y87JIS75xx						
Y87JID75 C1						



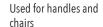
HUG_TOILET ROLL HOLDER

Material	Stainless steel		
Colours / Finishes	N2		
Code		€ x 1pc.	€ x 3 pcs.
F18AGS01			



HUG_PLATE FOR FOLDING ARM

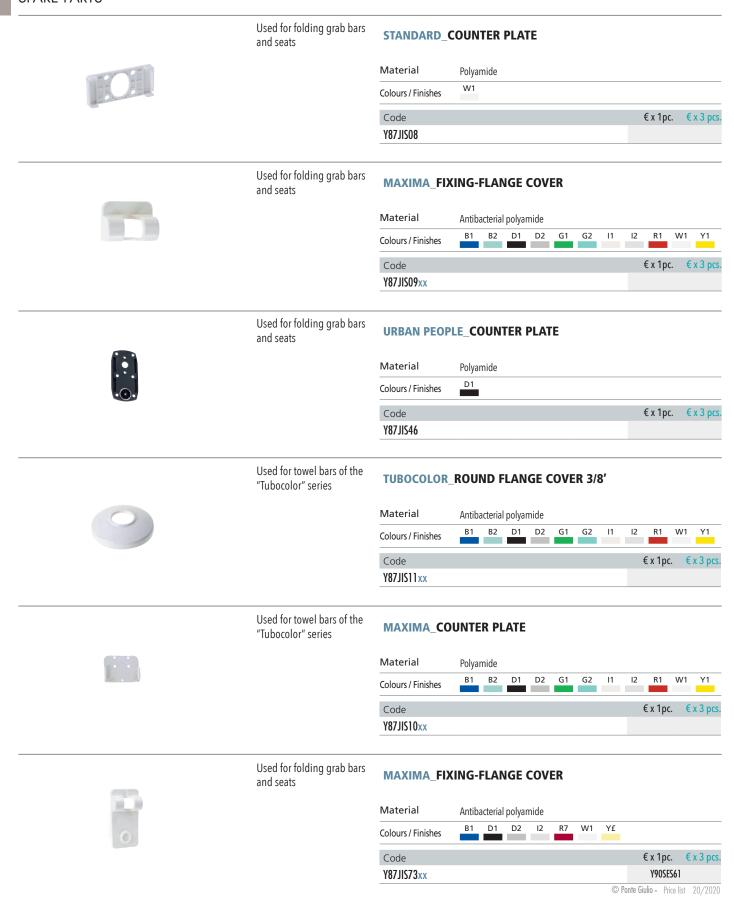
Material	Aluminium		
Colours / Finishes	not applicable		
Code		€ x 1pc.	€ x 3 pcs.
F18JKS82			



PAINT_FIXING-FLANGE COVER









STANDARD_COUNTER-PLATE

Material	Antibacterial polyamide		
Colours / Finishes	D1		
Code		€ x 1pc.	€ x 3 pcs.
Y87JIS72			



MAXIMA_ROUND FLANGE COVER Ø82

Material	Antiba	Antibacterial polyamide									
Colours / Finishes	B1	B2	D1	D2	G1	G2	I1	12	R1	W1	Y1
Code								(Ех 1ро	:. €	x 3 pcs.
Y87JIS25xx											



URBAN PEOPLE_SQUARE FLANGE COVER

Material	Polyar	nide						
Colours / Finishes	B1	B2	D4	G2				
Code							€ x 1pc.	€ x 3 pcs.
Y87JIS31xx								



URBAN PEOPLE_SQUARE FLANGE COVER

Material	ABS			
Colours / Finishes	C1			
Code			€ x 1pc.	€ x 3 pcs.
Y87JIS71				




STANDARD_ROUND FLANGE COVER Ø82

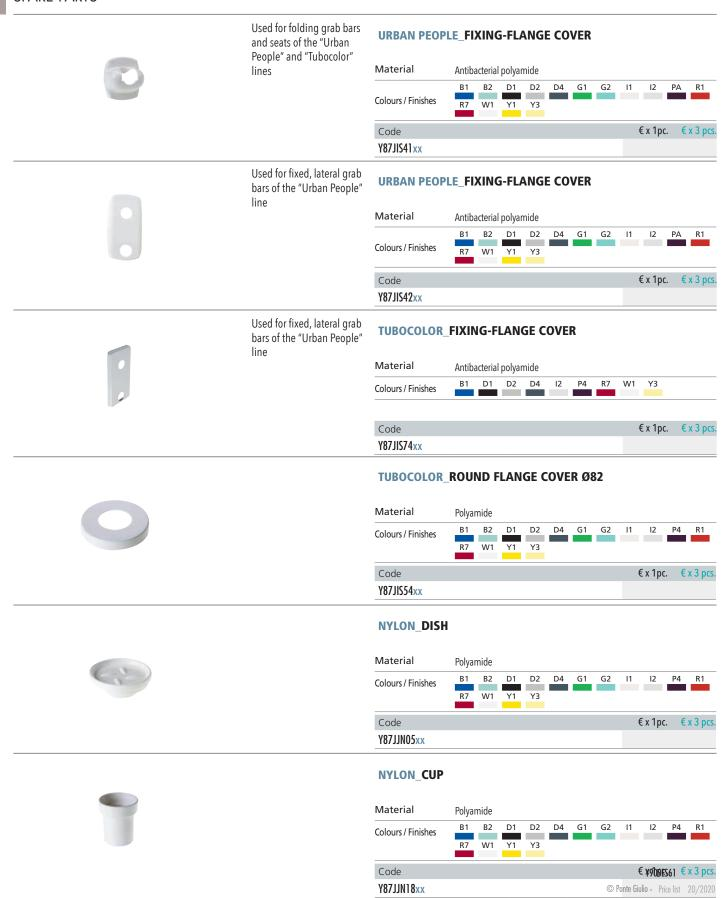
Material	ABS		
Colours / Finishes	N1 N2		
Code		€ x 1pc.	€ x 3 pcs.
Y87JIS37N1			
Y87JIS37N2			

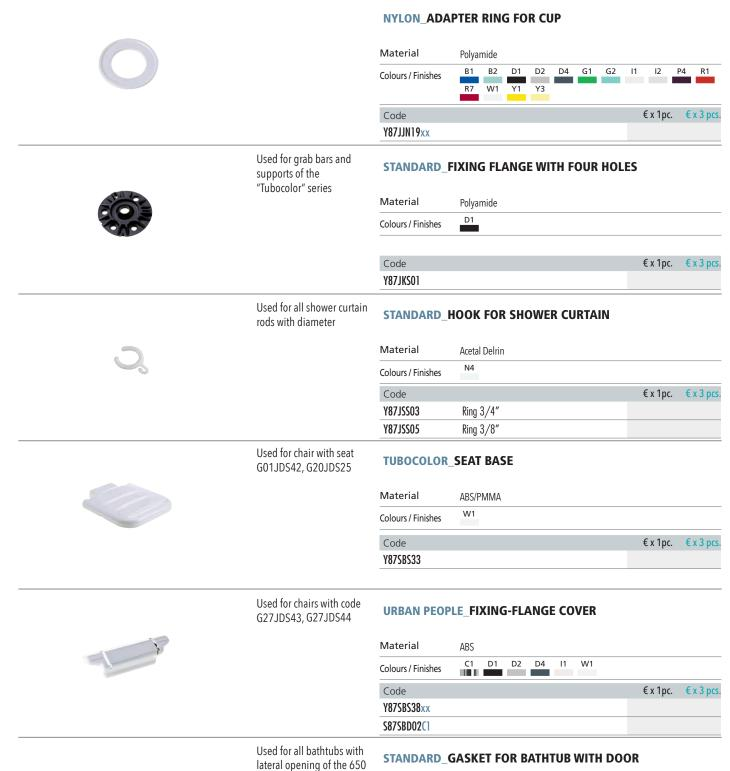


URBAN PEOPLE_FIXING-FLANGE COVER









series. When ordering, specify the model (651,652,653,654,655,656)

and, if possible, the serial number.

Material	Expanded silicone		
Colours / Finishes	not applicable		
Code		€ x 1pc.	€x3pcs
Y87SBS49			



Used for chair with seat G01JDS42

TUBOCOLOR_SEAT BASE





Used for folding grab bar and seats of the Maxima series

MAXIMA_WALL-FIXING FLANGE

Material	Stainless steel		
Colours / Finishes	N1		
Code		€ x 1pc.	€ x 3 pcs.
Y88JKS11			



Used for folding grab bar and seats of the Tubocolor series

TUBOCOLOR_WALL-FIXING FLANGE

Material	Stainless steel		
Colours / Finishes	N1		
Code		€ x 1pc.	€ x 3 pcs.
Y88JKS77			



Used with the folding arm rest G27SCS81

TUBOCOLOR_WALL-FIXING FLANGE

Material	Stainless steel		
Colours / Finishes	N1		
Code		€ x 1pc.	€ x 3 pcs
Y88JKS25			



URBAN PEOPLE_WALL-FIXING FLANGE

Material	Stainless steel		
Colours / Finishes	N1		
Code		€ x 1pc.	€ x 3 pcs.
Y88JKS26			



URBAN PEOPLE_WALL-FIXING FLANGE

Material	Stainless steel					
Colours / Finishes	N1					
Code				€ x 1	lpc.	€ x 3 pcs.
Y88JKS78				Υ9	OSES61	
			© Po	onte Giulio -	Price lis	20/2020





URBAN PEOPLE_WALL-FIXING FLANGE

Material	Stainless steel		
Colours / Finishes	N1		
Code		€ x 1pc.	€ x 3 pcs.
Y88JKS27			

TUBOCOLOR_WALL-FIXING FLANGE

Stainless steel

Material



Colours / Finishes	N1			
Code			€ x 1pc.	€ x 3 pcs.
Y88JKS34				

URBAN PEOPLE_WALL-FIXING FLANGE



Material	Stainless steel		
Colours / Finishes	N1		
Code		€ x 1pc.	€ x 3 pcs
Y88JKS44			

Used with item with G27JDS43

URBAN PEOPLE_WALL-FIXING FLANGE



Material	Stainless steel		
Colours / Finishes	N1		
Code		€ x 1pc.	€ x 3 pcs.
Y88JKS45			

Used with item with G27JDS44

URBAN PEOPLE_WALL-FIXING FLANGE

Stainless steel



Colours / Finishes	N1		
Code		€ x 1p	c. € x 3 pcs.
Y88JKS50			

Used for items with code G27JCS82-83

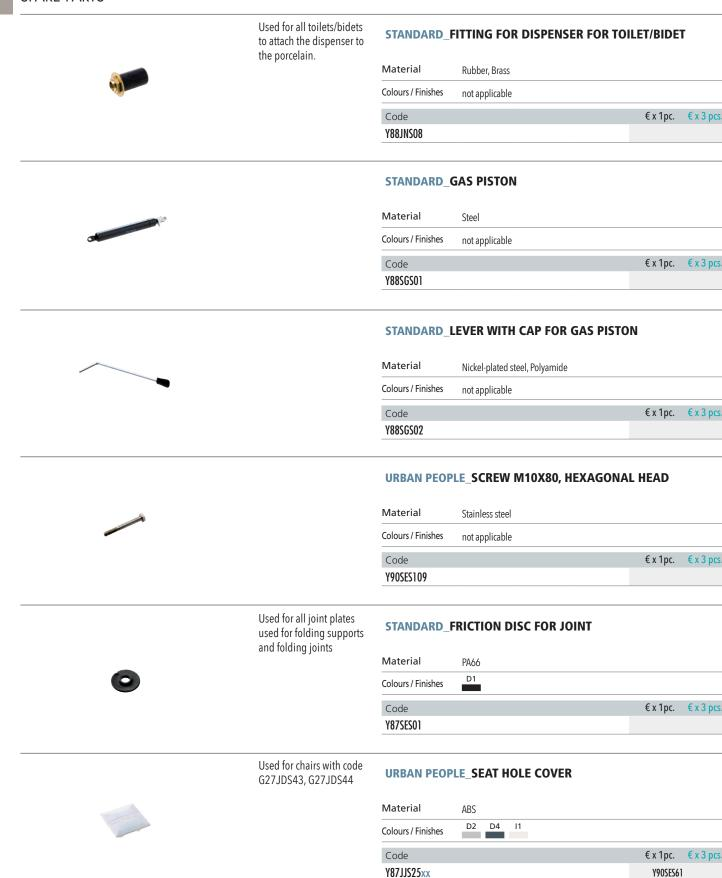
URBAN PEOPLE_WALL-FIXING FLANGE



Material	Stainless steel		
Colours / Finishes	N1		
Code		€ x 1pc.	€ x 3 pcs.
Y88JKS54			

More information on www.pontegiulio.com

Material



© Ponte Giulio - Price list 20/2020

Used for chairs with code G27JDS43, G27JDS44

URBAN PEOPLE_SEAT DRAIN COVER



Material	ABS		
Colours / Finishes	C1		
Code		€ x 1pc.	€ x 3 pcs.
Y87JJS35			

URBAN PEOPLE_FLANGE COVER, WITH CUT Ø62



Material	Antib	acterial	polyar	nide							
	B1	B2	D1	D2	D4	G1	G2	I1	12	P4	R1
Colours / Finishes	R7	W1	Y1	Y3							
Code								1	€ x 1pc	:. ŧ	€ x 3 pcs
Y87JIS29xx											

TUBOCOLOR_FLANGE COVER, WITH CUT Ø82



Material	Polya	mide									
	В1	B2	D1	D2	D4	G1	G2	I1	12	P4	R1
Colours / Finishes	R7	W1	Y1	Y3							
Code									€х 1рс	. €	x 3 pcs.
Y87JIS03xx											

Used with thermostatic taps and mixers

STANDARD_HAND-SHOWER WITH BUTTON



Material	Brass, ABS		
Colours / Finishes	not applicable		
Code		€ x 1pc.	€ x 3 pcs
H51GHS04			

Compatible with item with code H51GHS04

STANDARD_WALL HOOK FOR SHOWER CONNECTION



Material	Brass	
Colours / Finishes	not applicable	
H51GHS05		-

Specify the model or code of the raised toilet seat

STANDARD_HINGES FOR TOILET SEAT



Material	Steel				
Colours / Finishes	C1				
Code				€ x 1pc.	€ x 3 pcs.
Y90SFS01					-



Specify the model or code of the raised toilet seat

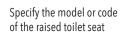
STANDARD_HINGES FOR SEAT WITH SEAT COVER



Specify the model or code of the raised toilet seat

STANDARD_HINGES FOR RAISED TOILET SEAT





STANDARD_PAIR OF CLAMPS FOR TOILET LIFTER

Material	Polypropylene		
Colours / Finishes	not applicable		
		64	1x123x162
Code		€ x 1p	oc. € x 3 pcs.
Y90SFS04			



Specify the model or code of the raised toilet seat

STANDARD_HINGES FOR TOILET SEAT MADE OF THERMOSETTING MATERIAL

Material	Zamak		
Colours / Finishes	not applicable		
Code		€ x 1pc.	€ x 3 pcs
Y90SFS06			



Specify the model or code of the raised toilet seat

STANDARD_BUFFER KIT

Material	Polypropylene		
Colours / Finishes	not applicable		
Code		€ x 1pc.	€ x 3 pcs.
Y90SFS05			



White lacquered wood toilet seat with front opening for monobloc toilet model "DUAL" of the "ROSSARI" series

ROSSARI_SEAT WITH OPENING WITH SEAT COVER

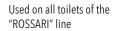
Material	Wood	
Colours / Finishes		
Code		€ x 1pc. € x 3 pc
B41DE001		Y90SES61
		© Ponte Giulio Price list 20/20



White lacquered wood seat cover without front opening

ROSSARI_SEAT WITH SEAT COVER

Material	Wood		
Colours / Finishes	not applicable		
Code		€ x 1pc.	€ x 3 pcs
B41DEC01			



ROSSARI_SEAT WITH OPENING

Material	Wood		
Colours / Finishes	not applicable		
Code		€ x 1pc.	€ x 3 pcs
B41DE002			



Used on all toilets of the "ERGONOMIC" series

ERGONOMIC_SEAT WITH SEAT COVER

Material	Wood		
Colours / Finishes	not applicable		
Code		€ x 1pc.	€ x 3 pcs
B41DE003			



White lacquered wood toilet seat with front opening for "ACCA48" toilet

ACCA48_SEAT WITH SEAT COVER

Material	Thermosetting material		
Colours / Finishes	not applicable		
Code		€ x 1pc.	€ x 3 pcs.
B41DEC42			



White lacquered wood toilet seat with front opening for "ACCA48" toilet

ACCA48_SEAT WITH SEAT COVER MADE OF THERMOSETTING MATERIALS, SOFT-CLOSE

Material	Thermosetting material		
Colours / Finishes	not applicable		
Code		€ x 1pc.	€ x 3 pcs.
B41DEC43			



OLDER_SEAT WITH SEAT COVER

Material	Wood		
Colours / Finishes	not applicable		
Code		€ x 1pc.	€ x 3 pcs.
B41DECO6	Floor-mounted toilet		
B41DEC08	Wall-mounted toilet		



OLDER_RAISED SEAT WITH SEAT COVER, WITH FRONT OPENING

Material	Wood		
Colours / Finishes	not applicable		
Code		€ x 1pc.	€ x 3 pcs.
B41DE006	Floor-mounted toilet		
B41DE008	Wall-mounted toilet		



DUAL_CHROME-PLATED PNEUMATIC BUTTON FOR MONOBLOC TANK

Material	ABS, Polypropylene		
Colours / Finishes	not applicable		
Code		€ x 1pc.	€ x 3 pcs.
H52HGS13			



For tank used in monobloc toilets and toilet-bidets model "DUAL" of the "ROSSARI" series

DUAL_COVER FOR TANK

Material	Sanitary porcelain		
Colours / Finishes	WB		
Code		€ x 1pc.	€ x 3 pcs.
B42CRS04			



Specify the model and code of the toilet when ordering

FLOOR-MOUNTED BIDET, TOILET FIXING KIT

Material	Nylon, Steel		
Colours / Finishes	not applicable		
Code		€ x 1pc.	€ x 3 pcs
Y96SES29			



STAINLESS STEEL SHOWER HEAD Ø 240 MM

Material	Stainless steel, Silicone		
Colours / Finishes	N2		
Code	Dimensions [mm]	€ x 1pc.	€ x 3 pcs.
H51GNS03	240x240x42		



ABS SHOWER HEAD Ø 250 MM

Material	ABS, Octanorm, Silicone	
Colours / Finishes	C1	
Code	Dimensions [mm]	€ x 1pc. € x 3 pc
H51GNS05	250x250x59	Y90SES61
		⊕ B + C: I: B: I: 00 (000



HAND-SHOWER

Material	ABS, Rubber		
Colours / Finishes	C1		
Code		€ x 1pc.	€ x 3 pcs.
H51GHS52			



HAND-SHOWER

Material	ABS, Rubber		
Colours / Finishes	C1 ■■ ■		
Code		€ x 1pc.	€ x 3 pcs.
H51GHS51			



FLEXIBLE HOSE

Material	PVC, Steel		
Colours / Finishes	not applicable		
Code		€ x 1pc.	€ x 3 pcs.
H51GHS48			



QUICK FIXING KIT

Material

Material	PVC		
Colours / Finishes			
Code		€ х 1рс.	€ x 3 pcs.
Y96SES94			



REMOVABLE CHAIR FIXING BRACKET

PVC

Colours / Finishes		
Code	€ x 1pc.	€ x 3 pcs
Y88JKS85		



In-depth information

Describing, in a sufficiently detailed and clear manner, the most interesting characteristics and the advantages that a product can offer, or more simply the special features that make it useful or different from others available on the market, is always relatively hard, even more so in a document like a "price list" which, by its nature, requires synthesis and simplicity.

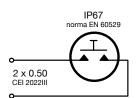
However, whenever we find ourselves in the condition of having to "choose", having access to more information helps us decide between one item and the other; this section includes more specific ideas, suggestions and information, useful to "understand" a product, discover how to use it in the best way possible and appreciate its functionality. In a certain way, it is a "vademecum" with the purpose of offering both technical and functional information, which we believe may prove to be useful.

Control buttons for folding supports

Why choose them

- Extremely comfortable because easy to reach
- Operated with minimal movements
- Avoid movements or twisting
- Minimum operating pressure

The folding supports, usually used near a toilet, can be equipped with single-pole, single-contact type buttons, useful to flush the toilet or activate an alarm. These simple "ON/OFF" switches, activate an electrical circuit simply by pressing them. Remember that these buttons are only suitable for low voltage circuits.





02

Pneumatic flushing controls for folding supports

Why choose them

- Extremely comfortable because easy to reach
- Operated with minimal movements
- Avoid movements or twisting
- Minimum operating pressure

The folding supports, usually used near a toilet, can be equipped with pneumatic buttons to flush the toilet.

Ponte Giulio offers two different pneumatic control solutions, one adopts an "OLI" model and the other adopts a "Geberit" model. When ordering, we suggest checking next to which tank the support will be installed.





Pneumatic control "Geberit" model

Y90SES61

© Ponte Giulio • Price list 20/2020

Round grab bar

Why choose them

- You can choose the colour according to the colour of your bathroom
- Compact in size
- Real non-slip device for your shower
- Non-invasive

The round "grab bar" has been designed for installation near the shower faucet to provide a secure "grip". In this way, you can easily turn the faucet with one hand while holding on to the grab bar with the other, or find a valid support if you fall.







04


Shower holder

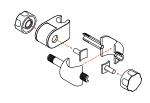
Why choose them

- Compact in size
- You can choose the colour according to the colour of your bathroom
- They turn a grab bar into a sliding rail for your shower
- They can be applied to all our round section grab bars
- They can also be installed later without having to dismantle the grab bar

Thanks to the "body" designed in two "shells", the Ponte Giulio shower holder can be installed, in a simple and practical manner, on any "grab bar".

The shower holder is available both in ABS, with a chrome finish, and in polyamide, in the standard Ponte Giulio colours.









Shower holder with ergonomic handle

Why choose them

- Compact in size
- You can choose the colour according to the colour of your bathroom
- They turn a grab bar into a sliding rail for your shower
- They can be operated without having to squeeze
- They can be applied to all our round section grab bars
- They can also be installed later without having to dismantle the grab bar

Thanks to the "body" designed in two "shells", the Ponte Giulio shower holder with ergonomic handle can be installed, in a simple and practical manner, on any "grab bar".

The particular shape with a built-in ergonomic handle offers excellent grip and makes it easy to slide the shower holder vertically even for people who have limited hand movements. The shower holder is available both in ABS, with a chrome finish, and in polyamide, in the standard Ponte Giulio colours.









06

Toilet roll holder for installation on an aid

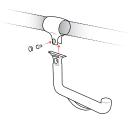
Why choose them

- They can be installed on all round section grab bars
- They can also be installed later without having to dismantle the aid
- They allow for the toilet roll holder to be placed in a convenient position as needed
- You can choose the colour according to the colour of your bathroom

The particular design of the fixing "bracket" with which the toilet roll holder is equipped, allows for it to be fitted on any handle, even one already in use.

The body of the toilet roll holder, made of polyamide-6, features an "elastic" "delrin" element, which allows you to "brake" the rotation of the roll once it has been placed on the roll holder. The item is available in the standard Ponte Giulio colours.





Y90SES61

© Ponte Giulio • Price list 20/2020

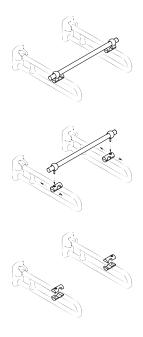
Removable containment crossbar for folding supports

Why choose them

- They are a valid solution to give stability
- They ensure autonomy and privacy, by avoiding the presence of an operator

The containment crossbar, once installed transversally on two folding supports, ensures a comfortable and safe frontal support to those who, for different reasons, are not able to stay upright while sitting on a toilet. The anchoring system, designed for the crossbar, features two joints to be secured on both supports, and two "knots", equipped with pins", placed on the crossbar itself. The crossbar can easily slide along the length of the supports, and then be blocked for use.





08

Folding armrests

Why choose them

- Non-invasive
- In addition to a secure grip, they also offer a comfortable support for the arm
- You can choose the colour according to the colour of your bathroom
- To be recommended to people who are unstable even when seated

An armrest is an effective and fast solution to add safety to any bathroom. You can choose to install it next to a toilet, to improve the use of the shower or simply to have a support next to the washbasin. Ponte Giulio offers an armrest with technical and aesthetic characteristics that make it suitable for any style, and any context; the external body made of thermoplastic resin, in one piece, is characterised by an ergonomic shape and its surface is treated with a slightly embossed finish to improve the "grip" and the friction.





An armrest is usually installed next to a toilet.



One of the most useful uses is the installation of an armrest beside a shower chair.

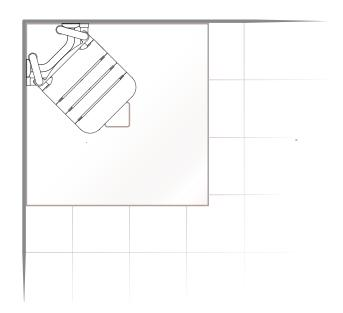


Shower chair for corner installation

Why choose them

- They use a space that is otherwise unused
- They can be installed even in a small shower
- You can choose the colour according to the colour of your bathroom
- Made entirely out of antibacterial materials

The removable shower chair, for corner installation, allows for you to optimally use the space available in the shower. The chair can be secured both to the specific corner grab bar and to any other type of corner support.





10

Folding chair for bathtub

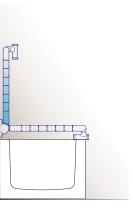
Why choose them

- They make it safe to get into the bathtub
- They allow for the bathtub to be made safe without necessarily removing it
- When not in use, it remains against the wall so it does not take up any space
- You can choose the colour according to the colour of your bathroom
- Made entirely out of antibacterial materials

The chair makes it easy to get into the bathtub to be able to use it safely. The "folding" function allows to free up space in the bathtub when it is not in use, but at the same time it avoids annoying and unnecessary handling that may discourage its use in case of need. It is clear how even an agile person

is able to appreciate the functionality of this product which allows you to get into the bathtub safely and comfortably.





Y90SES61

© Ponte Giulio - Price list 20/2020

Extensible shower screen

Why choose them

- They facilitate assisted washing
- They prevent the operator from getting wet
- Combined with a curtain, they close the shower completely

The shower screen, consisting of two doors, in turn divided into panels, can be folded against the wall in order to make the best use of the space. When the doors are opened or

closed, the hinge, equipped with a cam, will be lifted off the ground to avoid wear of the gasket.





12

Extensible and liftable screen

Why choose them

- They facilitate assisted washing
- They prevent the operator from getting wet
- Combined with a curtain, they close the shower completely

The screen designed to be secured on a single wall, features a system of folding and extensible panels. This allows for it to be folded against the wall in order to made the best use of the space. The shower can also be fitted with a panel, optional, to allow for wall installation with three free sides. The panel is equipped with a hinge, with a hydraulic lifting mechanism, useful both for easy handling and adaptation and to avoid wear of the gasket.









Shower curtain rods


Why choose them

- Can be coordinated with all of the colours of the aids
- They avoid the installation of an additional shower cubicle with guides which would represent a barrier
- They offer maximum access space since they have no fixed parts
- Particularly suitable for professional healthcare, used by people in need of assistance

The shower curtain rods offered by Ponte Giulio feature an aluminium structure and an external polyamide body. The union between the different elements is guaranteed by "delrin" couplings in order to allow for maximum customisation.

To simplify installation and use, specific accessories are offered:

- 180° articulated connection
- Connection with controlled release up to 35 kilograms in weight.









Joint for curtain rod



Joint with 180° articulated connection



Controlled release joint, 35kg

Y90SES61

© Ponte Giulio • Price list 20/2020

Curtain arms

Why choose them

- Essential for showers with a curtain
- Customisable in various solutions and colours
- Made of antibacterial materials

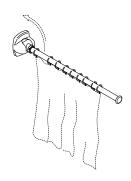
Ponte Giulio offers some curtain arm solutions, useful in professional contexts such as hospitals or assisted living facilities, where patients often need to be assisted while being washed.





Folding curtain arm with removable rod.

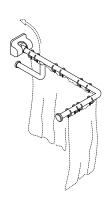
An elegant solution that allows for the arm to be completely removed from the joint secured to the wall, thus offering the possibility of using the same curtain in different contexts.





Corner folding curtain arm.

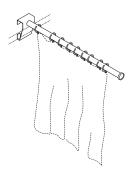
This type of solution offers greater protection to those who offer assistance.





Removable curtain arm.

It represents the easiest solution because it is designed to be used resting on any safety support which would normally be present in a shower area.

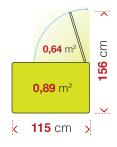


Bathtub with door, outward opening

Why choose them

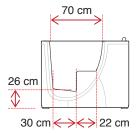
- Wide opening
- Allows for access both standing and sitting as part of the seat is freed
- Guarantees autonomy and privacy
- Particularly suitable for people with reduced motor skills or robust build

The bathtub with door, featuring outward opening - models 651 and 652 -, is particularly suitable for people with slight motor limitations or a robust build. The shape of the door guarantees a wide space for access, even in the lower part intended for the feet where other models usually offer more limited dimensions. It also frees up a portion of the seat, which therefore becomes easily accessible. The advantage of having a wide opening for access, on the other hand, requires a lot of space on the side facing the door, so this type of bathtub can only be installed in fairly large rooms.

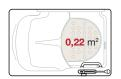




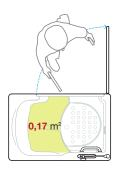




The width of the door makes a sufficient portion of the seat accessible, so it is possible to enter the bathtub either standing or sitting, making it the only one of its kind.



The useful surface for the feet, which is about a quarter of a square metre, is enough to be able to use the shower while standing.



The large door that opens outwards, on the other hand, requires quite a lot of space. (Space to be checked before puposses).

Safe shower set

Why choose them

- Grab bar body made of a 32 mm diameter tube Stainless steel
- Anti-scald cold tube
- Multi-purpose handheld shower
- Vertically adjustable shower sliding rail
- Double inlet system for the "DWI SYSTEM" water intake.

The SOLO shower set guarantees functionality combined with safety; it is much more than a traditional sliding rail, it is unique because it allows you to hold on to it safely when required. Our products comply with the ADA (Americans with Disabilities Act) guidelines, among the most stringent in terms of balance between design and safety.

The body of the column remains cold even in the presence of hot water, thanks to an innovative channelling system.





The body of the column always remains cold thanks to a water channelling system, thus preventing burns and ensuring maximum comfort.

Safe shower column

Why choose them

- Grab bar body made of a 32 mm diameter tube Stainless steel
- Anti-scald cold tube
- Adjustable shower arm
- Multi-purpose handheld shower
- Vertically adjustable shower sliding rail
- Double inlet system for the "DWI SYSTEM" water intake.
- Possibility to have it with the horizontal safety grab bar both on the right and on the left.

The bar that makes up the SOLO shower is a safe and discreet aid that allows you to hold on to it safely when required.

Our products comply with the ADA (Americans with Disabilities Act) guidelines, among the most stringent in terms of balance between design and safety.

The body of the column remains cold even in the presence of hot water, thanks to an innovative channelling system.





The body of the column always remains cold thanks to a water channelling system, thus preventing burns and ensuring maximum comfort.

Bathtub with door, inward opening

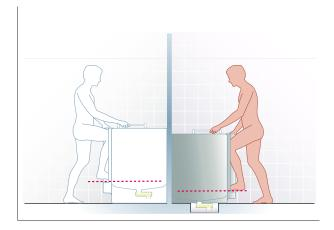
Why choose them

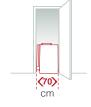
- Guarantees autonomy and privacy
- To be chosen in cases where it is not possible to install a bathtub with outward opening due to limited space
- Suitable for people of normal build
- It features models with built-in shower siphon
- It features a very compact model (656)

To solve the need to be able to install a bathtub with a door even in confined spaces, Ponte Giulio offers the version with inward opening, and in particular the compact model - 656 - characterised by a reduced depth, which allows for it to be installed even in the place of your old shower or traditional bathtub. Bathtubs with doors opening inwards are about 15 cm longer than the versions with doors opening outwards offered by Ponte Giulio. In this way, the space required to open the door is obtained, as well as the space required for the feet and to move about a little. Usually this type of bathtub is recommended for people who can move easily, with a normal build, and it can be installed in rooms that are not particularly large.



Inside, the bathtub features a large support surface, on which you can stand thanks to its non-slip effect.





With a maximum width of 70 cm, the bathtub with door model 656 - M74MDS21 - allows for easy handling even in confined spaces.

The bathtub with door - model 655 - offered by Ponte Giulio, has been designed to allow for it two be installed in two ways: either normally like any other one on the market, or with a built-in drain. The latter form of installation offers the opportunity to reduce the height of the step by 8 centimetres with respect to the floor, thus making it easier to access.



Sanitary modules for washbasins

Why choose them

- They avoid building works
- They allow the use of existing hydraulic systems
- Custom sizes

For interventions in the washbasin area, Ponte Giulio offers products and solutions that are suitable to solve almost any constraint, while allowing for a refined customisation in terms of shapes and dimensions.

For this purpose, Ponte Giulio offers:

Washbowls, washbasins and console sinks made of sanitary porcelain;

Washbasins, console sinks, washbasin surfaces and shelves made of acrylic stone; Sanitary modules for washbasins; A

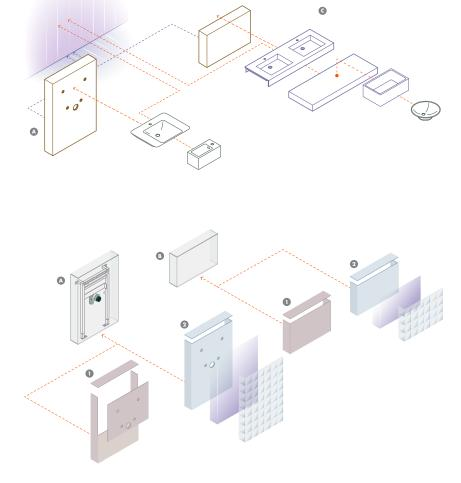
Under-sink sanitary modules **B**

The sanitary modules are offered in high-pressure laminate (HPL) 1 and in cellulose and gypsum fibre (gypsum fibreboard) 2. The laminate versions offer the advantage of

The laminate versions offer the advantage of being inspectable, thanks to the removable front and top panels, but above all ready, with the finish chosen by the customer, to be installed, thus minimising installation operations. The cellulose fibre versions allow for endless customisation possibilities with any type of coating or finish.

Sanitary modules for washbasins A allow for sanitary porcelain (Vitreous-china) washbasins, console sinks and washbowls to be installed on the modules themselves, while creating a practical support shelf.

The under-sink modules ³, designed to house the technical drain and intake fittings, offer the advantage of allowing for the washbasins to be positioned freely, avoiding the limitation imposed by wall installation.



ß

Sanitary modules for toilet

Why choose them

- They avoid building works
- They allow the use of existing hydraulic systems
- Custom sizes

For interventions in the toilet area, Ponte Giulio offers products and solutions that are suitable to solve almost any constraint, while allowing for a refined customisation in terms of shapes and dimensions.

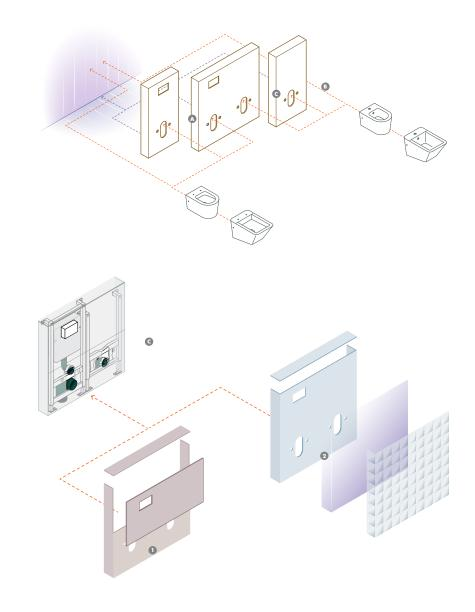
For this purpose, Ponte Giulio offers:

Toilets and bidets made of sanitary porcelain Sanitary modules for toilets; (A)

Sanitary modules for tollets; Sanitary modules for bidets; Combined sanitary modules; Combined sanitary modules;

The sanitary modules are offered in high-pressure laminate (HPL) • and in cellulose and gypsum fibre (gypsum fibreboard) • .

The laminate versions offer the advantage of being inspectable, thanks to the removable front and top panels, but above all ready, with the finish chosen by the customer, to be installed, thus minimising installation operations. The cellulose fibre versions allow for endless customisation possibilities with any type of coating or finish.



Installation of bathroom fixtures intended to be used by children

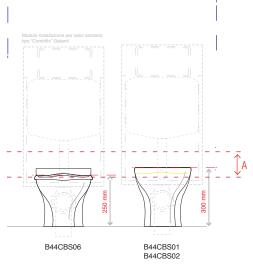
Why choose them

- Child-friendly
- Combined with the whole line, they allow you to create playful environments
- Different sizes based on the age of the children, 0/3 years and 3/5 years

The toilets intended for children offered by Ponte Giulio are compliant for fixing with installation modules such as "Geberit" or similar.

These items, designed for children aged between 3 and 5/6 years, need to be installed at a suitable height, between 250 and 380 millimetres from the ground.

Vaso sanitario a pavimento



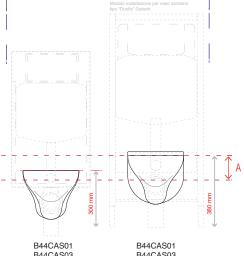


B44CBS06



B44CBS01

Vaso sanitario sospeso





B44CAS03



B44CAS01

A Minimum installation limit and maximum height from the ground

Ergonomic console sink "Older"

Why choose them

- They offer an important support surface
- The front edge is shaped like a grab bar and offers a good grip

The lower edge of the console sink, which follows the entire perimeter of the fixture, features a relief which can be used as a grab bar, adding safety to environments used by people with mobility problems.





The view from below shows the projection of the lower edge to offer adequate grip.



The view from above shows how easy it is to grab the edge.

28

Characteristics of acrylic stone

Why choose them

- Eco-friendly
- Uniform
- Hygienic
- Long lasting
- Resistant
- Repairable

Acrylic stone is a non-absorbent and non-porous composite material, resistant to direct sunlight. Its colour remains substantially unchanged over the years. Durable over time, it resists well to normal stresses caused by daily use. These qualities make it suitable for any outdoor or indoor use, allowing an endless variety of solutions in terms of shapes and colours.





There are also a series of "translucent" colours, used to obtain effects of transparency.

Shower base with "splashback"

Why choose them

- particularly suitable for restoration works
- Customisable in shape and colour

An important characteristics of the acrylic stone shower base with splashback is the guarantee of water tightness; the combination of the coating with the base, equipped with a built-in containment profile - splashback -, avoids the use of silicone or other sealants which are essential for all traditional shower bases.

In this way, any possibility of infiltration between the base and the coating itself is eliminated.





A traditional shower base requires sealing between the base and the coating. The solution with base equipped with lateral containment profile -splashback - does not require sealing.

24

Toilets with a height of 50 centimetres

Why choose them

- Simple to sit down
- Easy to get up
- Less discomfort in the legs
- Suitable for anyone

The toilets and bidets offered by Ponte Giulio usually have a height from the ground greater than 450 millimetres.







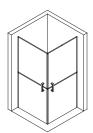
Shower cubicle with split doors

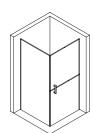
Why choose them

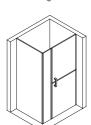
- They facilitate assisted washing
- They are a valuable finish for domestic environments
- That allow for the use of the shower area for all ages and needs
- Customisable in terms of dimensions

When you decide to install a shower cubicle, an important fixture in a bathroom, you should choose one carefully and before its aesthetic value, which can be subjective, it is appropriate to consider technical/practical factors that can improve the use of the product; among others, it is necessary to consider the possibility, or need, for people with physical limitations or children to use the shower. For this purpose, Ponte Giulio offers shower cubicles with split doors, which allow for both traditional use and assisted use, thanks to the door divided into two parts; by opening the top part and leaving the bottom part closed, the operator can assist the person inside the cubicle from outside, without getting wet, and without flooding the bathroom.

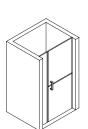


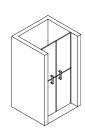












Fixing systems for light walls

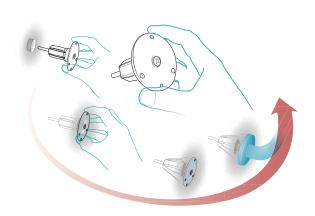
Why choose them

- They eliminate the need to provide reinforcements in the wall
- They do not lose their anchoring resistance over time
- Flame retardant and waterproof
- Suitable for the installation of any safety aid and accessory
- Protected by an international patent
- In use for over 15 years in the hotels and residences of the most important hotel chains in the United States

One of the most frequent problems encountered every time a product needs to be installed on light walls, such as plasterboard, is the fragility of the wall itself. On this type of walls, if there is no reinforcement inside, where the product needs to be installed, it is necessary to resort to special solutions, such as chemical anchors, and sometimes it is not possible to install the product at all. To solve this problem, Ponte Giulio offers what is probably the most resistant and reliable fixing system available on the market for the installation of accessories and aids on light walls.



Y96SES65





Y96SES56

27

Aids

Why choose them

Versions with external coating

- Warm to the touch
- Non-slip
- Without junction points between straight and curved parts
- Customisable in terms of size and colour

Versions with surface treatment

- Against vandalism
- Without junction points between straight and curved parts
- Customisable in terms of size

Ponte Giulio has chosen to offer a wide range of supports, in terms of shapes and styles, intended both for the needs of the professional market and for private use. Ponte Giulio aids meet the most stringent standards, are made using quality raw materials and are designed to last over time.



The aids offered by Ponte Giulio can be classified as follows:

With external coating



Tubocolor Urban People

With surface treatment



Family
Prestigio
Prestigio +
Polished stainless steel
Paint
Y90SES61

© Ponte Giulio - Price list 20/2020

Rilsan

Why choose them

- Chemical resistance
- Very smooth surface finish
- Abrasion resistance
- Resistance to hydrocarbons
- Resistance to ageing
- Flexibility

RILSAN PA11, as it is technically defined, is more specifically a biopolyamide of vegetable origin derived from castor oil, therefore respecting the environment and completely recyclable. This material has innumerable potentials; among the most significant are its excellent abrasion resistance and excellent resistance to chemical aggression and hydrocarbons, without neglecting its good electrical insulation capacity. Like any "thermoplastic" synthetic material, it can be applied either electrostatically or by immersion in a fluidised bed.





29

Biocote®

Why choose them

- Active 24 hours a day
- Full protection against microbes
- Reduced microbial levels, even up to 99.99%.
- Effective against a large variety of microbes
- Active for the expected life of the product

Biocote® is an antimicrobial chemical technology capable of preventing, therefore reducing, the risk of contamination by bacteria on the surfaces and materials to which it has been applied. The action of BioCote® is permanent, it guarantees intrinsic protection during the expected life of the products, thanks to a continuous action against microbial colonisation. The additives and therefore the products that are treated with Biocote do not make bacteria resistant to antibiotics. Biocote has been shown to reduce the number of bacteria on a product by up to 80% in 15 minutes and up to 99.5% in only 2 hours. but above all it has been shown to reduce the presence of microbes on a protected product up to 99.99%





Microbes cause all infectious diseases; on average 1 death out of 4, globally, can be traced back to their activity.

- Bacteria such as MRSA and Escherichia Coli can survive on hard surfaces for many months, resulting in possible cross-contamination.
- Microbes such as mould can extract nutrients from materials and compromise their properties and performance, causing early product failure.
- The materials on which BioCote® technology was used have proven the ability to deactivate viruses both enveloped and non-enveloped.
- BioCote® Antimicrobial technology has proven effective against many microbes including: Staphylococcus aureus, Escherichia Coli, Salmonella, Listeria, Legionella, Campylobacter, Pseudomonas, Shigella, H1N1 virus, Aspergillus Niger

DESIGN AND ANALYSIS OF NEEDS

Being close to the customer, in particular for structures such as hotels, nursing homes and hospitals, is an approach that is part of the Ponte Giulio culture. The availability of our technicians to assist designers and installers represents the added value of our company. Based on the information and data acquired during the analysis phase, the design guidelines are defined, which will allow for the project to be completed, the executive drawings of which, once the installation phase has been completed, will be archived and kept by Ponte Giulio to guarantee future replacements or implementations.



LOGISTICS

An essential tool, for a modern sales service, is the correct management of logistics services. The organisation of Ponte Giulio's internal warehouse allows normal shipping times for each product on the price list in 5 days from receipt of the order.



DOCUMENTS

Ponte Giulio works daily to update and implement information and data on its products and services; in addition to the traditional paper-based documents, the company offers the possibility of accessing data to anyone from the network by means of the company website. For some years now, Ponte Giulio has developed its own database by means of which it updates the data available in the network in real time. For this reason, before developing a design, or carrying out an installation, it is advisable to check the data found at www.pontegiulio.it.



© Ponte Giulio - Price list 20/2020

GENERAL CONDITIONS OF SALE

- 1. Ponte Giulio S.p.A. reserves the right to change the products dimensions and any technical features without any prior notice.
- 2. Prices are EXW factory Orvieto, Italy.
- 3. Prices might change without any prior notice.
- 4. Goods travel at customer's risk. The receiver will inspect the products upon their delivery and report any damages to the forwarder. For the packaging of ceramic materials on pallets and/or in suitably reinforced cardboard boxes, there will be a 1.5% charge for the packaging.
- 5. If the receiver is unable to check the goods upon their delivery, he can accept them and report any damages within 8 days.
- 6. Ponte Giulio S.p.A. reserves the right to make partial shipments. Ponte Giulio S.p.A. will meet the shipping terms except in those cases due to force majeure or beyond the will of Ponte Giulio S.p.A. such as curtailments, strikes, lack of transportation etc. In such cases the cus-tomer has no right to compensation or refund.
- 7. Products cannot be returned without authorisation from ponte Giulio S.p.A. The authorisation must be requested to Ponte Giulio S.p.A. in writing via email specifying the quality and quantity of products involved and reason for returning them. Ponte Giulio S.p.A. will authorise, at its discretion, the return by confirmation in writing.
- 8. Returns will be authorised only for products which are standard and currently in production with transportation at the expense of the customer. Ponte Giulio S.p.A. will refund 90% of the original sale price except any additional charges for restoration due to alteration or caused by negligence of the customer. Coloured or custom made products can not be returned.
- 9. These sales conditions are deemed accepted by the customer when the order is placed.
- 10. Orders which are fulfilled and invoiced, even partially, will be subject to the conditions decided upon. Payments for shipped goods will not depend on the order fulfilment.
- 11. It's Ponte Giulio's discretion to provide, in the form of discount, panels, displayers or similar tools aimed at exhibiting the products.
- 12. Usually ponte Giulio do not accept orders for products different from those in the catalogue. However Ponte Giulio reserves the right to assess the feasibility and size of special orders at prices that will be calculated at each time.
- 13. The acceptance of orders is subject to the approval from Ponte Giulio S.p.A. The agreed payment terms are always shown in the invoice. In case of non-fulfillment of the payment conditions, Ponte Giulio S.p.A. will be entitled to add charges for interest on arrears payments, with reference to terms released by Euribor. Failure to meet an invoice due date, Ponte Giulio S.p.A. is authorised to stop the fulfilment of all pending orders.
- 14. Ponte Giulio S.p.A. keeps the property of goods until the total payment of the relevant invoice.
- 15. For any dispute the court of Terni, Italy is the only one in charge. The content of this clause has been object of individual agreement between the parties.
- 16. Ponte Giulio S.p.A. retains ownership of the goods until the relative invoice has been fully paid.
- 17. For any controversy, the Courthouse of Terni is the only one that has jurisdiction as indicated by the parties. The content of this clause has been the subject of individual negotiation between the parties.

INFORMATION ON PERSONAL DATA

INFORMATION ON THE PROTECTION OF PERSONAL DATA

(pursuant to article 13, Italian Legislative Decree 196 of 30.06.2003)

"Personal Data Protection Code".

The company Ponte Giulio S.p.A., holder of the data relating to existing and future business relationships with its customers, in compliance with the provisions of art.13 of the Italian Legislative Decree 30.06.2003 no. 196 "Personal Data Protection Code", gives the following information on the processing of its customers' personal data:

The data is collected for contractual, commercial, statistical and promotional purposes.

The data is processed using digital, telematic, magnetic and paper supports.

Data collection is mandatory in order to comply with all accounting, legal and commercial obligations. Failure to provide data that is not attributable to legal or contractual obligations will be assessed each time by the Data Controller who will determine the resulting decisions regarding the importance of such data with respect to the management of the business relation.

The recipients of the data, without prejudice to the communications and disclosures made in compliance with legal obligations, may be the following subjects: company personnel according to their areas of competence (sales, production, administration,) agents and representatives of the writer, factoring company, debt collection companies, credit insurance companies, credit institutions, leasing companies, professionals and consultants, data processing companies, commercial information companies, companies operating in the transport sector.

The data will be processed for the entire duration of the contractual relationships established and also subsequently for the fulfilment of all legal obligations as well as for future commercial and marketing purposes, in relation to promotional and product sales operations, carried out by sending advertisements or the using other commercial communication systems.

The interested party may exercise the rights referred to in art. 7 of the Italian Legislative Decree 30.06.2003 no. 196.

The Data Controller is Ponte Giulio S.p.A., Loc. Ponte Giulio snc, 05018 Orvieto (TR).

To contact the Data Processor, appointed for the purposes of art. 7 of the Italian Legislative Decree 30.06.2003 no. 196, you can contact the following address: Orvieto, Loc. Ponte Giulio snc - Tel. 0763316044 - email: privacy@pontegiulio.it.

SYMBOLS FOR CHARACTERISTICS



The "CE" marking indicates that the products meet the European community directives. Ponte Giulio products, due to their type, refer to the respective unified directive.



Ponte Giulio products are subjected to quality and durability tests both in their own laboratories and in the laboratories of third parties, amongst which "TÜV SÜD Italia s.r.l.", "Setec", "Istituto Giordano" and "pH s.r.l. - TÜV SÜD group".

Depending on the type of product, among others, checks are carried out aimed at verifying static resistance, stress, durability in a climatic cell and biocompatibility.















Ponte Giulio is sensitive and attentive to the impact of its activities on the environment.

This symbol indicates that the products with which it is associated may have been made with recycled raw materials, that is, they may be recyclable or finally guarantee re-usability at the end of their service life.



This symbol is associated with all products equipped with screws and dowels for fixing.

It is useful to remember that the fastening elements supplied, with the various items, are suitable only for walls made of concrete, solid or hollow bricks and light natural stone.



Ponte Giulio uses "Biocote®" technology on its products to offer greater hygiene.

Biocote® protects, for the entire duration of the product, the surfaces on which it is applied, preventing the proliferation and survival of microbes. bacteria. mould and fungi.





Some items are offered with their components "divided", so they need to be assembled by the user or installer; this symbol identifies this feature.



This symbol identifies products with "assembled" components, therefore ready to be installed when they are removed from the packaging.



Products identified with this symbol are "reversible"; this means that the installation can be carried out indistinctly on the "right side" or on the "left side".



This symbol identifies items that have moving parts. The movement function can be performed either by means of a direct action on the product or indirectly, by means of automatic mechanisms, which can be pneumatic, electroactuated or hydraulic.



An uncontrolled accumulation of body fat determines a condition of excess weight. This icon identifies all items made to be used by people in this physical condition.



This symbol indicates that the product has been designed and manufactured taking into account the maximum possible water savings, while maintaining performance in daily use.




The acronym "BIM" Building Information Modeling indicates a method for optimising the planning, construction and management of buildings with the help of software. The items, with which this icon is associated, are also available in this version.



This symbol identifies items that limit the risk of sliding barefoot.



This symbol is associated with products for which it is possible to customise the size or shape according to the customer's needs.

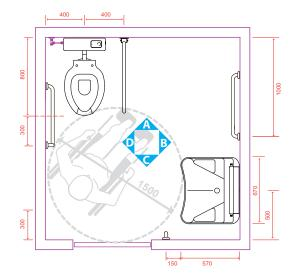


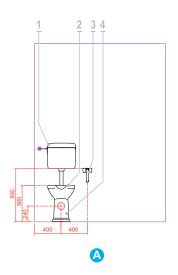
CONFIGURATION FOR STANDARD BATHROOM WITHOUT SHOWER

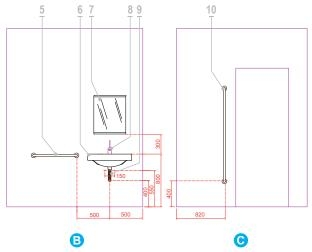
"Standard" layout of a bathroom for disabled people, equipped with a toilet and a washbasin.

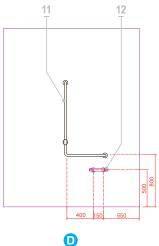
Positions and measurements required by law and recommended

The drawings on this page show the configuration for a bathroom intended for use in public environments, in compliance with the Italian Presidential Decree 503, article 8.1.6 of 24 July 1996. The offer is based on a collection of vinyl coated steel aids. For details relating to each product, go to the page indicated next to each item in the list below.









Ref.	Code	Description Price [€]	Page
1	H52HJS02	ABS tank	143
2	B41DEO42	Chair with front opening	112
3	G01JCS14	Folding support handle	38
4	B40CBO10	Toilet, with front opening, floor-mounted	112
5	G01JAS05	Straight safety grab bar	26
6	B40CMS07	Ergonomic washbasin	112
7	F41JPS27	Tilting mirror, made of safety glass with coloured edges	127
8	H50GBS14	Thermostatic mixer for washbasin	229
9	H51HAS01	Siphon	112
10	G01JAS11	Vertical wall-mounted safety grab bar	32
11	G01JBL19	Safety support at 90° angle	43
12	H50GDS05	Thermostatic mixer	233
13	H52HGS01W1	White pneumatic button	145

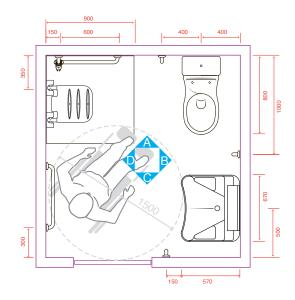
Y90SES61

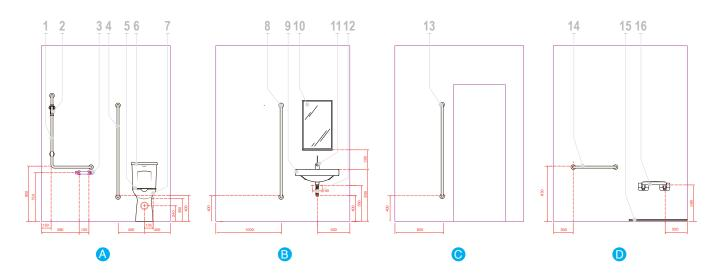
CONFIGURATION FOR STANDARD BATHROOM WITH SHOWER

"Standard" layout of a bathroom for disabled people, equipped with a shower base, a toilet and a washbasin.

Positions and measurements required by law and recommended

The drawings on this page show the configuration for a bathroom intended for use in public environments, in compliance with the Italian Presidential Decree 503, article 8.1.6 of 24 July 1996. The offer is based on a collection of vinyl coated steel aids. For details relating to each product, go to the page indicated next to each item in the list below.





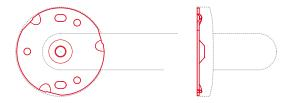
Ref.	Code	Description	Price [€]	Page
1	G01JOL01	L-shaped safety support equipped with shower holder		44
2	H50GDS05	Wall-mounted thermostatic mixer		233
3	G01JAS09	Vertical safety grab bar		32
4	B40CAO05	Wall-mounted toilet, with front opening		121
5	G01JAS09	Vertical safety grab bar		32
6	B40CMS01	Ergonomic washbasin with elbow rest		115
7	F41JPS27	Tilting mirror, made of safety glass with coloured edges		179
8	H50GBS14	Mixer with elbow lever		229
9	H51HAS01	Flexible siphon		112
10	G01JAS09	Vertical safety grab bar		32
11	G01JAS06	Straight safety grab bar		26
12	B42CPS02	Shower base		154
13	G27JDS42	Folding chair		95

Fixing cylinders and flanges

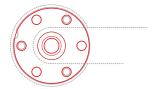
Product types in which these systems are used

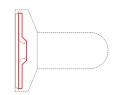
- Grab bars
- Safety supports for corners
- Corner safety supports
- Fixed lateral supports
- Handrail

Fixing flanges

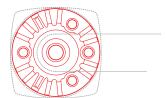


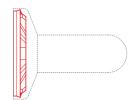
Flange 3 holes - Stainless steel with satin finish Stainless steel - AISI 304, Ø 77 mm



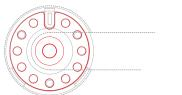


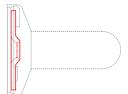
Flange 6 holes - Urban People Stainless steel - AISI 304 ø 66 mm



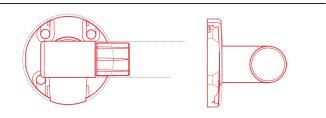


Flange 4 holes - Paint Polyamide-6, fibreglass reinforced, ø 77 mm

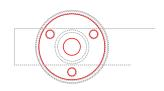




Flange 11 holes - Tubocolor, Polished stainless steel, (Urban People) Stainless steel - AISI 304, ø 70 mm



Flange 3 holes - Prestigio ABS, ø 76 mm





Flange 3 holes - Solo Stainless steel - AISI 304, ø 58 mm

Fixing cylinders





Single hole cylinder - Prestigio+ Aluminium ø 21 mm





Single hole cylinder - Family Aluminium ø 22 mm

Please bear in mind that the particular configuration of the fixing systems, based on a cylinder that uses only one wall anchor point, requires great care during installation. The references in the table with the anchors recommended according to the type of wall, cannot be considered exhaustive. It is advisable to contact Ponte Giulio in case of doubts or to obtain specific installation instructions.

Anchors recommended according to the type of wall

Remember that the aids must be installed by qualified expert personnel, who are responsible for choosing the Concrete most suitable fastening elements according to the wall on which the aid must be installed.

Among other things, the installer must make sure that the wall, corresponding with the entire flange, is perfectly flat, without joints or protruding tiles. It is also necessary to make sure that the wall is suitable for the installation of the aid and that there are no weak points.

T	vpe	of	14/2	ı
- 11	vbe.	ОТ	wai	ı

Recommended dowel



Dowels type "SX8" Fischer Screws for chipboard TSP 6x70 stainless steel

Drill hole with ø 8 mm bit.

"Gasbeton" blocks Light natural stone



Dowels type "SX8" Fischer Screws for chipboard TSP 6x70 stainless steel

Drill hole with ø 8 mm bit.

Hollow bricks



Dowels type "SX8" Fischer Screws for chipboard TSP 6x70 stainless steel

Drill hole with ø 8 mm bit. Drill hole with rotation only, avoiding percussion

Solid bricks Compact natural stone



Dowels type "SX8" Fischer Screws for chipboard TSP 6x70 stainless steel

Drill hole with ø 8 mm bit.

Plasterboard Plywood or laminates

Coupled in wooden or multilayer fixing plate - 20 mm thick, installed between the uprights or against the wall



Screws for chipboard TSP 6x70 stainless steel

Drill hole with ø 8 mm bit.

Plasterboard Plywood or laminates

Coupled in steel fixing plate, installed between the uprights or against the wall



Screws TSP M8x60 stainless steel DIN 965 A2

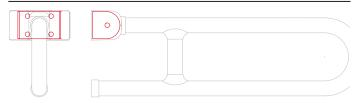
Drill hole with ø 8 mm bit. The actual loadability of the system depends on the thickness of the sheet

INSTRUCTIONS FOR THE INSTALLATION OF WALL-MOUNTED AIDS

Fixing plates

Product types in which these systems are used

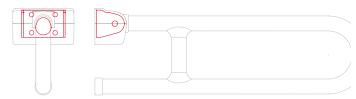
- Folding supports
- Fixed lateral supports
- Folding chairs



"Reduced" plate Paint Stainless steel - AISI 304 [LxH] 94.5x60 mm.



"Extended" plate Paint, Polished stainless steel Stainless steel - AISI 304 [LxH] 94.5x220 mm.



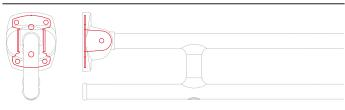
"Reduced" plate Tubocolor®
Stainless steel - AISI 304 [LxH] 95.7x60 mm.



"Extended" plate Tubocolor®
Stainless steel - AISI 304 [LxH] 83.5x190.5 mm.



"Fixed" plate Tubocolor® Stainless steel - AISI 304 [LxH] 83.5x216.5 mm.



"Reduced" plate Urban People, Stainless steel - AISI 304 [LxH] 83.5x115 mm.



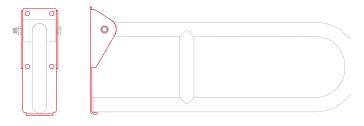
"Extended" plate Urban People Stainless steel - AISI 304 [LxH] 83.5x164 mm.



"Fixed" plate Urban People Stainless steel - AISI 304 [LxH] 83.5x192 mm.



"Extended" plate Stainless steel with satin finish Stainless steel - AISI 304 [LxH] 82x220 mm.



Bracket for removable plate HUG Aluminium - [LxH] 100x120 mm.

It should be noted that the particular configuration of the bracket for removable plate must be carried out carefully. The references in the table with the anchors recommended according to the type of wall, cannot be considered exhaustive. It is advisable to contact Ponte Giulio in case of doubts or to obtain specific installation instructions.

INSTRUCTIONS FOR THE INSTALLATION OF WALL-MOUNTED AIDS

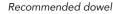
Anchors recommended according to the type of wall

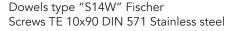
Remember that the aids must be installed by qualified expert personnel, who are responsible for choosing the most suitable fastening elements according to the wall on which the aid must be installed.

Among other things, the installer must make sure that the wall, corresponding with the entire flange, is perfectly flat, without joints or protruding tiles. It is also necessary to make sure that the wall is suitable for the installation of the aid and that there are no weak points.

Туре	of	wal
Type	O1	vvai

Concrete







"Gasbeton" blocks Light natural stone



Bushing type "FIP 14x80 M10i" Fischer Screws TSPCE M 10x30 DIN 7991

Drill hole with conical bit PBB, inject resin type "Fischer FIS V or FIS VS".

Hollow bricks



Bushing type "FIP 14x80 M10i" Fischer Mesh dowels type "FIP 20x85 R" Fischer Screws TSPCE M 10x30 DIN 7991

Drill hole with 20 mm bit, with rotation only, avoiding percussion. Inject resin type "FIS V or FIS VS" Fischer

Solid bricks Compact natural stone



Bushing type "FIP 14x80 M10i" Screws TSPCE M 10x30 DIN 7991

Drill hole with ø 16 mm bit, inject resin type "FIS V or FIS VS" Fischer.

Plasterboard Plywood or laminates

Coupled in wooden or multilayer fixing plate - 20 mm thick, installed between the uprights or against the wall



Screws for chipboard TE 10x80 DIN 571

Drill guide hole with 7 mm bit.

Plasterboard Plywood or laminates

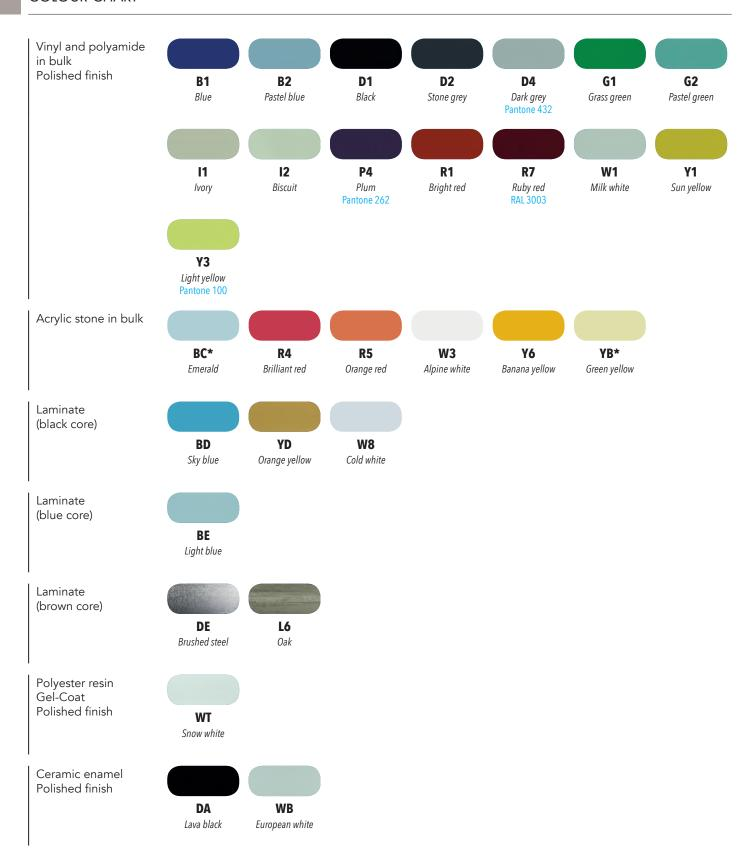
Coupled in steel fixing plate, installed between the uprights or against the wall



Screws TBCE class 10.9 M 10x80 ISO 7380

Drill hole with Ø 8 mm bit. The actual loadability of the system depends on the thickness of the sheet

COLOUR CHART





The colours shown in this chart are for reference only, as they cannot correspond to the actual colour. If necessary, ask Ponte Giulio for the sample colour chart.

[•] The codes with an asterisk indicate the "opal" version of acrylic stone

A	Accessories	bathroom		183, 309
	T :1 . 1:6	for fixtures	·····	142-147
	Toilet lifter			140
	Opening	external Internal	bathtub bathtub	318 319-32
	In donth information	IIIleIIIai	Datiitub	317-32
	In-depth information Rods curtain		straight	157,161,164
	Nous	curtain	corner	158, 160, 162
			comer	165
			U-shaped	159, 161, 163
	A · 1		.	160
	Aids			11, 24
В	Bathroom for the disable			211
	Bathroom for children	collection		335
	Safe Bathroom	collection		
	Stretchers	shower		215
	Drinking fountains			141
	Bidet			108-109
	Casul			274-27
	Spout Cubicle	-1	f	202 20
	Cubicie	shower	for corner	303-307 171-173
			U-shaped	171-17
	Arm	curtain	O Shapea	166-169
	Armrest	folding		62
_				
C	Cubicle	shower		44244
	Tank	flush		143-144
	Donut			146-147
	Column	shower	safe	254
	Control	pedal	tap	222
	Fixtures	bathroom		183, 309
	Console sink	acrylic stone		133-135
		sanitary porcelain		288-29 <i>6</i> 27 <i>6</i>
_	Docies			
D	Design	safety	life	241
		caring kids	iiie	
	Chause			335
	Shower	stretcher		215
		cubicle		169-173 303-308
		cubicle		169-173
				303-308
		base	***************************************	152-156
			····•	299-302
		Panel		308
Е	Elements	mirror clips		170
	Electronic	mixer		230-231
	Dispensing	spout		234-236
F	Family	aids		264
	Strip	wall		238
	Clip	mirror	±	176
	Flow meter			224
		cuppert	foldina	
Н	Hug	support	folding	262
		stool	·····	269
		chair		269
		cabinets	container	311-313
	Hydro brush			236
	Hygiene	systems		21

	CLIL	1.1.		
	Children	bidet toilet		345
	Stainless steel	polished	aids	342-346 80
		polistied	aius	
K	Product kits Kids	docian		365 335
		design		
L	Sheet	wall		238
	Washbasin			8
	Foot bath			140
	Life	caring	design	241
	Line	130		115-122
		400		152-154
		470		279-280
		700		212
		800		213
		1000		214-215
		2400		216
		8000		215
		ACCA50F		281-282
		Birdo		336
		Casual		113-114
		Casual+		112-113
		Casual-T		114-115
		Cloud		287
		Family		264, 286
		Hug	26	2, 269, 270,
		D-1:-bd-t-:-d	•	311-314
		Polished stainless steel		80
		Stainless steel with		70
		satin finish		,,
		Materia		299
		Millepiedi		336
		Older		122-123
		Paint		12
		Prestigio		86
		Prestigio+	•	246
		Rossari	***************************************	123-128
		Rossari2		276-278
		Space-saving	13	28-132, 154
		Solo		254
		Tubocolor		24
		Urban people		48
			,	
M	Materia	bases	shower	299
	Mechanical	mixer		
	Mixer	shower		233
		electronic		230-232
		mechanical		224-230
		thermostatic		227, 233
	Modules	sanitary		137-138
	Wall	strip		238
		sheet		238
_		protection		237
0	Urinal			141-142
P	Benches			93-94
-	Panels	cubicle	shower	308
		shower	Y90SE	^{S61} 214-215
		3110111		Z 14-Z 13

	Wall	partition	142
	Тор	washbasin	133, 292
	Base	shower	149, 297
	Porcelain	sanitary	108, 274
	Prestigio	aids	86
	Prestigio+	aids	246
	Protections	wall	237
	Buttons	flush	144-146
R	Folding	chair	94, 270
	Spare parts	***************************************	
	Removable	chair	99
	Taps and fittings		
	Тар	pedal control	226
		with clinical lever	220
		flow meter	224
		timed	221-223
<u></u>	Safety	design	7
9	Sanitary	porcelain	214-215
	Flush	tanks	143-144
	Flush	buttons	144-146
	Chairs		92, 269
	Chairs	folding	94, 270
	G.1.0.1.0	folding with legs	98
		removable	99
	Stools		92, 269
	System	shower timed	225
	Systems	hygiene	211
	Lifter	,9	217
	Solo	shower	254
	Support	on post	22, 41, 75
	Mirror	fixed	176, 326
		tilting	178-179, 327
T	Timed	mixer	221
		tap	221-223
	Thermostatic	mixer	227, 233
	Tubocolor	line	24
U	Urban people	aids	48
V	Bathtub	with door	317
		shower	212-213
		liftable	216
	Toilet		108, 274
	Cleaner sink		141
W	water jet		236

INDEX BY PRODUCT CODE

The list of items, shown in this price list, is ordered by product code below, in alphanumeric order. Each line features a code associated with the sales price per single item and, where provided, per "3" pieces, all expressed in Euros. Finally, the number of the page where the item is described is indicated.

Code	Price x 1	x 3	P.
4FAUHS01			95
4FAUHS02		-	99
B40CAC02		-	118
B40CAC05			121
B40CAO02			118
B40CAO05			121
B40CAO06			122
B40CBC06			116
B40CBC07			116
B40CBC11			113
B40CBC12			113
B40CBC13			114
B40CBO06			116
B40CBO07			116
B40CBO10			112
B40CBO11			113
B40CFC02			119
B40CFO02			120
B40CFO05		-	120
B40CGC06			117
B40CGC07			117
B40CGO06			117
B40CGO07			117
B40CHS02			119
B40CIC11			114
B40CIC13			115
B40CMS01			115
B40CMS02			122
B40CMS07			112
B40CNS01			123
B40CPS01			152
B40CPS02			152
B40CPS05		-	152
B40CPS07		_	153
B40CPS08			153
B40CPS08			154
B41CGS03			139
B41CGS04			139

B41COS01	-	139	B41DEC30
B41COS02	-	139	B41DEC30
B41COS03	-	138	B41DEC32
B41COS05	-	138	B41DEC35
B41COS06	_	139	B41DEC37
B41CPS01		154	B41DEC40
B41CPS02		154	B41DEC41
B41CQC01	-	141	B41DEC42
B41CQS01	-	140	B41DEC43
B41CQS02	-	140	B41DEC45
B41CQS03	-	142	B41DEC46
B41CQ\$05	-	141	B41DEC48
B41DAS02		115	B41DEM02
B41DAS03		122	B41DEO01
B41DAS04		276	B41DEO02
B41DAS05		115	B41DEO03
B41DAS06		122	B41DEO06
B41DAS08	_	115	B41DEO08
B41DAS09		115	B41DEO11
B41DAS10		276	B41DEO12
B41DAS15	_	122	B41DEO20
B41DAS16		112	B41DEO21
B41DCL33	_	291	B41DEO24
B41DCL34	_	288	B41DEO25
B41DCR33	_	291	B41DEO26
B41DCR34	_	288	B41DEO27
B41DCS01		115	B41DEO28
B41DCS02		122	B41DEO30
B41DCS13	_	133	B41DEO31
B41DCS19		112	B41DEO32
B41DCS22	_	122	B41DEO33
B41DCS23	-	138	B41DEO36
B41DCS35	-	312	B41DEO39
B41DDS01		118	B41DEO40
B41DDS02	-	128	B41DEO41
B41DDS03	-	136	B41DEO42
B41DDS06	-	344	B41DES01
B41DDS07	-	347	B41DES01
B41DDS09	-	346	B41DES01
B41DDS17	-	128	B41EAS05
B41DDS22	-	137	B41EAS10
B41DDS24	-	137	B41EBD11
B41DDS26		112	B41EBD12
B41DEC01	-	385	B41EBD13
B41DEC04	_	139	B41EBD14
B41DEC06	-	385	B41EBD15
B41DEC08	_	385	B41EEM03
B41DEC20		114	B41EEM04
B41DEC26		114	B41EES01
B41DEC27		116	B41EES02

B41DEC30W1 B41DEC32 B41DEC35 B41DEC37 B113 B41DEC40 B41DEC41 B41DEC42 B41DEC42 B41DEC43 B41DEC45 B41DEC45 B41DEC46 B41DEC46 B41DEC01 B41DEO02 B41DEO01 B41DEO02 B41DEO01 B41DEO11 B41DEO12 B41DEO20 B41DEO21 B41DEO25 B118 B41DEO25 B119 B41DEO25 B41DEO30 B41DEO30 B41DEO31 B41DEO31 B41DEO32 B41DEO32 B41DEO33 B41DEO31 B41DEO32 B41DEO31 B41DEO32 B41DEO32 B41DEO33 B41DEO34 B41DEO34 B41DEO35 B41DEO35 B41DEO36 B41DEO31 B41DEO31 B41DEO32 B41DEO31 B41DEO32 B41DEO32 B41DEO33 B41DEO31 B41DEO32 B41DEO32 B41DEO33 B41DEO34 B41DEO35 B41DEO31 B41DEO31 B41DEO31 B41DEO32 B41DEO31 B41DEO31 B41DEO32 B41DEO31 B41D		
B41DEC32	B41DEC30DA	- 279
B41DEC35 B41DEC37 B41DEC40 B41DEC41 B41DEC42 B41DEC43 B41DEC43 B41DEC45 B41DEC46 B41DEC48 B41DEO01 B41DEO02 B41DEO03 B41DEO01 B41DEO12 B41DEO12 B41DEO20 B41DEO21 B41DEO20 B41DEO21 B41DEO21 B41DEO25 B41DEO26 B41DEO27 B41DEO28 B41DEO30 B41DEO30 B41DEO30 B41DEO31 B41DEO30 B41DEO31 B41DEO26 B41DEO27 B41DEO30 B41DEO31 B41DEO30 B41DEO31 B41DEO28 B41DEO31 B41DEO30 B41DEO31 B41DEO31 B41DEO31 B41DEO32 B41DEO31 B41DEO31 B41DEO31 B41DEO31 B41DEO31 B41DEO32 B41DEO31 B41	B41DEC30 W1	279
B41DEC37 B41DEC40 B41DEC41 B41DEC42 B41DEC43 B41DEC43 B41DEC45 B41DEC46 B41DEC46 B41DEC48 B41DEO01 B41DEO02 B41DEO03 B41DEO06 B41DEO08 B41DEO11 B41DEO20 B41DEO20 B41DEO21 B41DEO21 B41DEO21 B41DEO24 B41DEO25 B41DEO25 B41DEO28 B41DEO30 B41DEO30 B41DEO30 B41DEO31 B41DEO31 B41DEO31 B41DEO31 B41DEO28 B41DEO31 B41DEO31 B41DEO40 B41DEO31 B41DEO41 B41DEO31 B41DEO41 B41DEO41 B41DES01B2 B41DES01B2 B41DES01B2 B41DES01B2 B41DES01B1 B41DES01B1 B41DES01B2 B41DES01B1 B41DES01B	B41DEC32	- 280
B41DEC40 B41DEC41 B41DEC42 B41DEC43 B41DEC45 B41DEC45 B41DEC46 B41DEC48 B41DEO01 B41DEO02 B41DEO03 B41DEO08 B41DEO11 B41DEO20 B41DEO20 B41DEO21 B41DEO21 B41DEO21 B41DEO21 B41DEO25 B41DEO25 B41DEO26 B41DEO30 B41DEO30 B41DEO30 B41DEO30 B41DEO31 B41DEO31 B41DEO31 B41DEO31 B41DEO32 B41DEO31 B41DEO41 B41DEO31 B41DEO41 B41DES01B2 B41DES01B1 B41DES01B2 B41DES0	B41DEC35	113
B41DEC41 B41DEC42 B41DEC43 B41DEC45 B41DEC46 B41DEC46 B41DEC48 B41DEO01 B41DEO02 B41DEO03 B41DEO08 B41DEO11 B41DEO12 B41DEO20 B41DEO20 B41DEO21 B41DEO21 B41DEO24 B41DEO25 B41DEO25 B41DEO26 B41DEO27 B41DEO30 B41DEO30 B41DEO30 B41DEO31 B41DEO30 B41DEO31 B41DEO30 B41DEO31 B41DEO40 B41DEO31 B41DEO41 B41DEO41 B41DEO41 B41DES01P1	B41DEC37	113
B41DEC42	B41DEC40	123
B41DEC43 B41DEC45 B41DEC46 B41DEC48 B41DEC48 B41DEM02 B41DEO01 B41DEO02 B41DEO03 B41DEO08 B41DEO11 B41DEO12 B41DEO20 B41DEO20 B41DEO20 B41DEO21 B41DEO25 B41DEO25 B41DEO26 B41DEO28 B41DEO30 B41DEO30 B41DEO30 B41DEO31 B41DEO31 B41DEO31 B41DEO40 B41DEO31 B41DEO40 B41DEO31 B41DES01B2 B41DES01B2 B41DES01B2 B41DES01B2 B41DES01B2 B41DES01B3	B41DEC41	123
B41DEC45 B41DEC46 B41DEC48 B41DEC48 B41DEM02 B41DEO01 B41DEO02 B41DEO03 B41DEO06 B41DEO08 B41DEO11 B41DEO12 B41DEO20 B41DEO20 B41DEO21 B41DEO25 B41DEO25 B41DEO25 B41DEO28 B41DEO30 B41DEO31 B41DEO30 B41DEO31 B41DEO31 B41DEO31 B41DEO31 B41DEO32 B41DEO32 B41DEO32 B41DEO32 B41DEO32 B41DEO33 B41DEO32 B41DEO33 B41DEO34 B41DEO39 B41DEO40 B41DEO40 B41DEO40 B41DEO40 B41DEO41 B41DEO41 B41DEO42 B41DEO41 B41DEO41 B41DEO501B2 B41DES01P1 B41EBD11 B41EBD11 B41EBD11 B41EBD12 B353 B41EBD14 B41EBD15 B41EBD15 B41EBM03 B41EBM03 B41EBM04 B41EEM004 B41EEM004 B41EEM004 B41EEM003 B41EEM004 B41EEM04 B41EEM04	B41DEC42	- 385
B41DEC46 B41DEC48 B41DEC48 B41DEM02 34: B41DEO01 38: B41DEO02 38: B41DEO03 38: B41DEO06 -38: B41DEO08 -38: B41DEO11 12: B41DEO12 14: B41DEO20 11: B41DEO21 11: B41DEO24 14: B41DEO25 11: B41DEO25 11: B41DEO28 11: B41DEO30 11: B41DEO31 B41DEO31 B41DEO32 14: B41DEO32 14: B41DEO32 14: B41DEO32 14: B41DEO34 B41DEO35 B41DEO35 B41DEO31 B41DEO31 B41DEO31 B41DEO31 B41DEO32 14: B41DEO31 B41DEO39 B41DEO39 B41DEO40 B41DEO40 B41DEO41 B41DEO41 B41DEO41 B41DEO41 B41DES01B2 B41DES01P1 B41DES01P1 B41DES01P1 B41DES01P1 B41EBD11 B41EBD11 B41EBD11 B41EBD11 B41EBD11 B41EBD12 B35: B41EBD13 B41EBD14 B41EBD15 B41EBM04 B41EEM03 B41EEM04	B41DEC43	- 385
B41DEC48 B41DEM02 B41DEM02 B41DEO01 B41DEO02 B41DEO03 B41DEO08 B41DEO11 B41DEO12 B41DEO20 B41DEO20 B41DEO21 B41DEO24 B41DEO25 B41DEO25 B41DEO26 B41DEO30 B41DEO30 B41DEO30 B41DEO30 B41DEO31 B41DEO31 B41DEO31 B41DEO32 B41DEO32 B41DEO31 B41DEO32 B41DEO31 B41DEO32 B41DEO32 B41DEO33 B41DEO32 B41DEO33 B41DEO34 B41DEO39 B41DEO39 B41DEO39 B41DEO40 B41DEO40 B41DEO40 B41DEO41 B41DEO41 B41DEO501P1 B41DES01P1 B41DES01P1 B41DES01P1 B41DES01P1 B41DES01P1 B41EBD11 B41EBD12 B41EBD13 B41EBD13 B41EBD14 B41EBD15 B41EBD15 B41EBM03 B41EEM03 B41EEM03 B41EEM04 B41EEM03 B41EEM04 B41EEM04 B41EEM03 B41EEM04	B41DEC45	129
B41DEM02 343 B41DEO01 386 B41DEO02 388 B41DEO03 388 B41DEO06 - 386 B41DEO08 - 386 B41DEO11 120 B41DEO12 146 B41DEO20 113 B41DEO21 119 B41DEO24 146 B41DEO25 110 B41DEO25 110 B41DEO26 113 B41DEO28 111 B41DEO30 113 B41DEO31 286 B41DEO31 286 B41DEO32 147 B41DEO32 147 B41DEO39 276 B41DEO40 123 B41DEO40 123 B41DEO40 124 B41DEO41 125 B41DEO41 126 B41DEO41 127 B41DEO51B2 - 346 B41DES01P1 - 347 B41DES01P1 - 347 B41EBD11 - 347 B41EBD12 - 353 B41EBD13 - 353 B41EBD14 - 353 B41EBD15 - 346 B41EEM04 - 147 B41EEM04 - 347	B41DEC46	282
B41DEO01 B41DEO02 B41DEO03 B41DEO06 B41DEO08 B41DEO11 B41DEO12 B41DEO20 B41DEO21 B41DEO24 B41DEO25 B41DEO25 B41DEO28 B41DEO30 B41DEO30 B41DEO30 B41DEO31 B41DEO31 B41DEO32 B41DEO32 B41DEO32 B41DEO32 B41DEO32 B41DEO33 B41DEO34 B41DEO35 B41DEO36B6 B41DEO39 B41DEO40 B41DEO41 B41DEO41 B41DEO41 B41DEO42 B41DEO41 B41DEO41 B41DEO41 B41DEO41 B41DEO41 B41DEO41 B41DEO501B2 B41DES01B2 B41DES01B1 B41DES01B2 B41DES01B1 B41DES01B1 B41DES01B1 B41DES01B1 B41DES01B2 B41DES01B1 B41DES01B1 B41DES01B2 B41DES01B2 B41DES01B1 B41DES01B	B41DEC48	282
B41DEO02 B41DEO03 B41DEO06 B41DEO08 B41DEO11 B41DEO12 B41DEO20 B41DEO21 B41DEO24 B41DEO25 B41DEO25 B41DEO28 B41DEO30 B41DEO30 B41DEO31 B41DEO31 B41DEO31 B41DEO32 B41DEO32 B41DEO32 B41DEO32 B41DEO33 B41DEO34 B41DEO35 B41DEO35 B41DEO35 B41DEO36B6 B41DEO36B6 B41DEO39 B41DEO40 B41DEO40 B41DEO41 B41DEO42 B41DEO41 B41DEO42 B41DEO501B2 B41DES01B2 B41DES01B1	B41DEM02	342
B41DEO03 B41DEO06 B41DEO08 B41DEO11 B41DEO12 B41DEO20 B41DEO21 B41DEO24 B41DEO25 B41DEO25 B41DEO26 B41DEO27 B41DEO30 B41DEO31 B41DEO31 B41DEO31 B41DEO31 B41DEO32 B41DEO32 B41DEO32 B41DEO39 B41DEO40 B41DEO40 B41DEO41 B41DEO41 B41DEO41 B41DEO41 B41DEO42 B41DEO41 B41DEO41 B41DEO41 B41DEO41 B41DEO41 B41DEO501B2 B41DES01B2 B41DES01B1	B41DEO01	384
B41DEO06 B41DEO08 B41DEO08 B41DEO11 B41DEO12 B41DEO20 B41DEO20 B41DEO24 B41DEO25 B41DEO25 B41DEO26 B41DEO27 B41DEO28 B41DEO30 B41DEO31 B41DEO31 B41DEO32 B41DEO32 B41DEO32 B41DEO39 B41DEO40 B41DEO40 B41DEO41 B41DEO501B2 B41DES01B1 B41DES01B2 B41DES01B1 B41DES01B1 B41DES01B1 B41DES01B1 B41DES01B1 B41EBD11 B41EBD11 B41EBD11 B41EBD11 B41EBD13 B41EBD14 B41EBD15 B41EBD15 B41EEM03 B41EEM04	B41DEO02	385
B41DEO08 B41DEO11 B41DEO12 B41DEO20 B41DEO21 B41DEO24 B41DEO25 B41DEO25 B41DEO26 B41DEO27 B41DEO28 B41DEO30 B41DEO31 B41DEO31 B41DEO31 B41DEO32 B41DEO32 B41DEO32 B41DEO32 B41DEO39 B41DEO40 B41DEO40 B41DEO41 B41DEO41 B41DEO41 B41DEO41 B41DEO41 B41DEO41 B41DEO501P1 B41DES01P1 B41DES01P1 B41DES01P1 B41EBD11 B41EBD15 B41EBM03 B41EEM004 B41EEM04	B41DEO03	385
B41DEO11 126 B41DEO12 146 B41DEO20 117 B41DEO21 117 B41DEO24 146 B41DEO25 117 B41DEO26 117 B41DEO28 117 B41DEO30 117 B41DEO31 28 B41DEO31 28 B41DEO32 147 B41DEO32 147 B41DEO39 277 B41DEO39 277 B41DEO40 127 B41DEO40 128 B41DEO40 129 B41DEO41 129 B41DEO41 129 B41DEO41 129 B41DES01B2 347 B41DES01B1 348 B41DES01B1 348 B41EBD11 348 B41EBD11 348 B41EBD11 348 B41EBD12 358 B41EBD13 358 B41EBD15 348 B41EEM03 148 B41EEM04 148 B41EEM04 148 B41EEM04 148 B41EEM04 148	B41DEO06	- 386
B41DEO12 146 B41DEO20 117 B41DEO21 117 B41DEO24 146 B41DEO25 117 B41DEO26 117 B41DEO27 117 B41DEO28 117 B41DEO30 117 B41DEO31 286 B41DEO31 286 B41DEO32 147 B41DEO33 147 B41DEO39 27 B41DEO40 127 B41DEO40 127 B41DEO41 127 B41DEO41 128 B41DEO41 129 B41DES01B2 349 B41DES01B1 349 B41DES01B1 349 B41DES01B1 349 B41EBD11 349 B41EBD11 349 B41EBD11 349 B41EBD12 359 B41EBD13 359 B41EBD14 359 B41EBD15 349 B41EEM03 149 B41EEM04 149 B41EEM04 149 B41EEM04 149	B41DEO08	- 386
B41DEO20 113 B41DEO21 113 B41DEO24 144 B41DEO25 116 B41DEO26 117 B41DEO26 117 B41DEO28 116 B41DEO30 117 B41DEO31 286 B41DEO31 286 B41DEO32 144 B41DEO33 147 B41DEO39 276 B41DEO40 122 B41DEO40 122 B41DEO41 123 B41DEO41 124 B41DES01B2 342 B41DES01P1 343 B41EAS10 136 B41EBD11 345 B41EBD11 345 B41EBD12 355 B41EBD13 355 B41EBD14 355 B41EBD15 346 B41EEM03 146 B41EEM04 146	B41DEO11	126
B41DEO21 113 B41DEO24 144 B41DEO25 116 B41DEO26 117 B41DEO27 116 B41DEO28 117 B41DEO30 117 B41DEO31 286 B41DEO32 147 B41DEO33 147 B41DEO39 276 B41DEO39 276 B41DEO40 122 B41DEO41 123 B41DEO41 123 B41DES01B2 342 B41DES01P1 342 B41DES01P1 343 B41EBD11 346 B41EBD11 347 B41EBD12 353 B41EBD14 353 B41EBD14 353 B41EBD15 346 B41EEM03 147 B41EEM04 147 B41EEM04 147 B41EEM04 147 B41EEM04 147	B41DEO12	146
B41DEO24 B41DEO25 B41DEO26 B41DEO27 B41DEO28 B41DEO30 B41DEO31 B41DEO31 B41DEO33 B41DEO33 B41DEO33 B41DEO39 B41DEO40 B41DEO40 B41DEO40 B41DEO40 B41DEO41 B41DEO501B2 B41DES01B2 B41DES01P1 B41DES01W1 B41EBD11 B41EBD11 B41EBD11 B41EBD12 B41EBD13 B41EBD14 B41EBD15 B41EBM03 B41EEM04 B41EES01 B41EEM04 B41EES01 B41EEM04 B41EES01 B41EEM04 B41EES01 B41EEM04 B41EES01	B41DEO20	118
B41DEO25 116 B41DEO26 117 B41DEO27 116 B41DEO28 117 B41DEO30 117 B41DEO31 286 B41DEO32 147 B41DEO33 147 B41DEO36B6 117 B41DEO39 276 B41DEO40 127 B41DEO41 127 B41DEO41 127 B41DES01B2 347 B41DES01B2 347 B41DES01P1 347 B41DES01W1 347 B41EBD11 347 B41EBD11 347 B41EBD11 347 B41EBD12 357 B41EBD13 357 B41EBD14 357 B41EBD15 347 B41EEM03 147 B41EEM04 147 B41EEM04 147	B41DEO21	118
B41DEO26 114 B41DEO27 116 B41DEO28 116 B41DEO30 117 B41DEO31 286 B41DEO32 144 B41DEO33 147 B41DEO39 276 B41DEO39 277 B41DEO40 122 B41DEO41 123 B41DEO41 123 B41DES01B2 342 B41DES01P1 342 B41DES01P1 343 B41EAS10 136 B41EBD11 343 B41EBD11 345 B41EBD12 353 B41EBD14 353 B41EBD14 353 B41EBD15 346 B41EEM03 143 B41EEM04 143 B41EEM04 143		146
B41DEO27 B41DEO28 B110B030 B41DEO31 B41DEO32 B41DEO33 B41DEO33 B41DEO33 B41DEO36B6 B41DEO39 B41DEO40 B41DEO41 B41DEO41 B41DEO41 B41DEO42 B41DES01B2 B41DES01B2 B41DES01P1 B41DES01W1 B41EAS10 B41EAS10 B41EBD11 B41EBD11 B41EBD11 B41EBD12 B41EBD13 B41EBD14 B41EBD15 B41EBM03 B41EEM04	B41DEO25	116
B41DEO28 B41DEO30 B41DEO31 B41DEO32 B41DEO33 B41DEO33 B41DEO36B6 B41DEO39 B41DEO40 B41DEO41 B41DEO41 B41DEO42 B41DES01B2 B41DES01B2 B41DES01P1 B41DES01W1 B41EAS10 B41EAS10 B41EBD11 B41EBD11 B41EBD12 B41EBD13 B41EBD14 B41EBD15 B41EBM03 B41EEM04 B41EEM04 B41EEM04 B41EES01 B41EES01 B41EES01 B41EES01 B41EEM04 B41EES01 B41EES01 B41EEM04 B41EES01 B41EES01 B41EES01 B41EES01 B41EES01 B41EEM04 B41EES01	B41DEO26	114
B41DEO30 113 B41DEO31 286 B41DEO32 144 B41DEO33 145 B41DEO36B6 113 B41DEO39 275 B41DEO40 123 B41DEO41 123 B41DEO42 113 B41DES01B2 343 B41DES01P1 344 B41DES01W1 345 B41EAS10 136 B41EBD11 345 B41EBD11 345 B41EBD12 355 B41EBD13 355 B41EBD14 355 B41EBD15 346 B41EEM04 146 B41EEM04 146		116
B41DEO31 280 B41DEO32 14 B41DEO33 14 B41DEO33 14 B41DEO36B6 11 B41DEO39 27 B41DEO40 12 B41DEO41 12 B41DEO42 11 B41DES01B2 34 B41DES01P1 34 B41DES01W1 34 B41EAS10 13 B41EBD11 34 B41EBD11 34 B41EBD12 35 B41EBD13 35 B41EBD14 35 B41EBD15 34 B41EEM03 14 B41EEM04 14 B41EEM04 14 B41EES01 7905E561 34	B41DEO28	116
B41DEO32 14 B41DEO33 14 B41DEO36B6 113 B41DEO39 27 B41DEO40 123 B41DEO41 123 B41DEO42 113 B41DES01B2 - 343 B41DES01P1 - 343 B41EAS05 - 136 B41EAS10 - 136 B41EBD11 - 343 B41EBD12 - 353 B41EBD12 - 353 B41EBD14 - 353 B41EBD15 - 344 B41EBM03 - 143 B41EEM04 - 143 B41EEM04 - 144 B41EES01 19	B41DEO30	112
B41DEO33 14 B41DEO36B6 11 B41DEO39 27 B41DEO40 12 B41DEO41 12 B41DEO42 11 B41DES01B2 - 34 B41DES01P1 - 34 B41DES01W1 34 B41EAS05 - 136 B41EAS10 - 136 B41EBD11 - 34 B41EBD12 - 35 B41EBD14 - 35 B41EBD15 - 34 B41EBD15 - 34 B41EBM03 - 14 B41EEM04 - 14 B41EES01	B41DEO31	280
B41DEO33 14 B41DEO36B6 11 B41DEO39 27 B41DEO40 12 B41DEO41 12 B41DEO42 11 B41DES01B2 - 34 B41DES01P1 - 34 B41DES01W1 34 B41EAS05 - 136 B41EAS10 - 136 B41EBD11 - 34 B41EBD12 - 35 B41EBD14 - 35 B41EBD15 - 34 B41EBD15 - 34 B41EBM03 - 14 B41EEM04 - 14 B41EES01		147
B41DEO36B6 113 B41DEO39 273 B41DEO40 123 B41DEO41 123 B41DEO42 113 B41DES01B2 343 B41DES01P1 343 B41DES01W1 344 B41EAS05 - 136 B41EAS10 - 136 B41EBD11 - 345 B41EBD12 - 353 B41EBD14 - 353 B41EBD14 - 353 B41EBD15 - 346 B41EEM03 - 143 B41EEM04 - 144 B41EES01 1905E561 - 346	B41DEO33	147
B41DEO39 B41DEO40 B41DEO40 B41DEO41 B41DEO42 B41DES01B2 B41DES01P1 B41DES01W1 B41EAS05 B41EAS10 B41EBD11 B41EBD11 B41EBD11 B41EBD12 B41EBD13 B41EBD13 B41EBD14 B41EBD15 B41EBM04 B41EEM04 B41EEM04 B41EEM04 B41EEM04 B41EEM04 B41EES01 B41DEO41 B41EEM04 B41EEM04 B41EEM04 B41EES01 B41DEO41 B41EEM04 B41EEM04 B41EES01 B41EEM04 B41EES01 B41DEO41 B41EEM04 B41EES01		118
B41DEO41 123 B41DEO42 113 B41DES01B2 - 343 B41DES01P1 - 343 B41DES01W1 344 B41EAS05 - 136 B41EAS10 - 136 B41EBD11 - 343 B41EBD12 - 353 B41EBD14 - 353 B41EBD14 - 353 B41EBD15 - 346 B41EEM03 - 143 B41EEM04 - 144 B41EES01 - 346	B41DEO39	278
B41DEO41 123 B41DEO42 113 B41DES01B2 - 343 B41DES01P1 - 343 B41DES01W1 344 B41EAS05 - 136 B41EAS10 - 136 B41EBD11 - 343 B41EBD12 - 353 B41EBD14 - 353 B41EBD14 - 353 B41EBD15 - 346 B41EEM03 - 143 B41EEM04 - 144 B41EES01 - 346		123
B41DEO42 112 B41DES01B2 - 343 B41DES01P1 - 3443 B41DES01W1 344 B41EAS05 - 1346 B41EAS10 - 1346 B41EBD11 - 3443 B41EBD12 - 355 B41EBD13 - 355 B41EBD14 - 355 B41EBD15 - 3446 B41EEM03 - 1446 B41EEM04 - 1446 B41EES01 - 3446		123
B41DES01B2 - 342 B41DES01P1 - 343 B41DES01W1 344 B41EAS05 - 136 B41EAS10 - 136 B41EBD11 - 342 B41EBD12 - 353 B41EBD13 - 353 B41EBD14 - 353 B41EBD15 - 346 B41EEM03 - 143 B41EEM04 - 143 B41EEM04 - 343		112
B41DES01P1 - 343 B41DES01W1 344 B41EAS05 - 136 B41EAS10 - 136 B41EBD11 - 345 B41EBD12 - 355 B41EBD13 - 355 B41EBD14 - 355 B41EBD15 - 346 B41EEM03 - 145 B41EEM04 - 145 B41EES01 - 346		- 342
B41DES01W1 343 B41EAS05 - 136 B41EAS10 - 136 B41EBD11 - 345 B41EBD12 - 355 B41EBD13 - 355 B41EBD14 - 355 B41EBD15 - 346 B41EEM03 - 145 B41EEM04 - 145 B41EES01 - 346		- 342
B41EAS05 - 136 B41EAS10 - 136 B41EBD11 - 346 B41EBD12 - 355 B41EBD13 - 355 B41EBD14 - 355 B41EBD15 - 346 B41EEM03 - 146 B41EEM04 - 146 B41EES01 - 346		
B41EAS10 - 136 B41EBD11 - 34: B41EBD12 - 35: B41EBD13 - 35: B41EBD14 - 35: B41EBD15 - 34: B41EEM03 - 14: B41EEM04 - 14: B41EES01 - 34:		
B41EBD11 - 34 B41EBD12 - 35 B41EBD13 - 35 B41EBD14 - 35 B41EBD15 - 34 B41EEM03 - 14 B41EEM04 - 14 B41EES01 - 34		- 136
B41EBD12 - 353 B41EBD13 - 353 B41EBD14 - 353 B41EBD15 - 344 B41EEM03 - 143 B41EEM04 - 143 B41EES01 - 344		
B41EBD13 - 353 B41EBD14 - 353 B41EBD15 - 344 B41EEM03 - 143 B41EEM04 - 143 B41EES01 - 344		
B41EBD14 - 35: B41EBD15 - 34: B41EEM03 - 14: B41EEM04 - 14: B41EES01 - 34:		
B41EBD15 - 346 B41EEM03 - 143 B41EEM04 - 143 B41EES01 - 346		
B41EEM03 - 143 B41EEM04 - 143 B41EES01 - 343	-	04/
B41EEM04 - 143 B41EES01 - 344		
B41EES01 - 346		- 142
		348
	B41EES02	790SES61 348

348

Ponte Giulio - Prico list 2

INDEX BY PRODUCT CODE

B41EES03	- 142	B43CDS51	- 131	B46CNM05C1	- 286
B41EES04	- 142	B43CHS01	- 130	B46CNM05D8	- 286
B41EES11	- 348	B43CHS02	- 283	B46CNM05W2	- 286
B42CBC01	123	B43CHS03	- 284	B46CNM06C1	286
B42CBC02	123	B43CIC01DA	- 280	B46CNM06D8	286
B42CBC03	123	B43CIC01W1	280	B46CNM06W2	286
B42CBC11	277	B43CIC03	132	B46CNM24	- 133
B42CBC12	277	B43CIC04	281	B46CNM25	- 133
B42CBC13	277	B43CIS01	- 129	B46CPM21	- 299
B42CBO01	124	B43CIS02	- 285	B46CPM22	- 299
B42CBO11	278	B43CMS01DA	- 279	B46CPM23	- 299
B42CCO01	- 128	B43CMS01WB	279	B46CPM24	- 299
B42CCO51	- 128	B43CMS02	- 128	B46EDL01	- 360
B42CDC01	- 127	B43CRS01	- 131	B46EDL02	- 361
B42CDC51	- 127	B44CAD02	344	B46EDL03	- 361
B42CDO01	- 126	B44CAD04	346	B46EDR01	- 360
B42CDO02	- 126	B44CAS01	344	B46EDR02	- 361
B42CDO51	- 126	B44CAS03	- 344	B46EDR03	- 361
B42CDO52	- 126	B44CAS04	345	B46TLL88	- 295
B42CGC01	125	B44CBD07	343	B46TLL89	- 295
B42CGO01	124	B44CBD08	343	B46TLL91	- 294
B42CIC01	125	B44CBS01	342	B46TLL92	- 294
B42CIC02	125	B44CBS02	342	B46TLM11	- 296
B42CIC03	125	B44CBS06	- 343	B46TLM12	- 296
B42CIC11	278	B44CHS01	- 345	B46TLM13	- 296
B42CIC12	278	B44CMD02	338	B46TLM14	- 296
B42CIC13	278	B44CMS01	338	B46TLM33	- 296
B42CMS01	276	B44CNM01	- 340	B46TLM34	- 296
B42CNS01	276	B44CNM03	- 338	B46TLM35	- 296
B42CPS02	154	B44CNM04	- 339	B46TLM36	- 296
B42CPS03	154	B44CNM05	- 339	B46TLM48	- 133
B42CRS01	- 126	B44CNM06	- 339	B46TLM58	- 292
B42CRS02	- 128	B44CNM07	- 341	B46TLM59	- 292
B42CRS04	- 386	B44CNM11	- 340	B46TLM60	- 292
B42CSO01	- 128	B44CNM12	- 341	B46TLM61	- 134
B42CSO51	- 128	B44CNM13	- 341	B46TLM83	- 295
B42CTO01	- 126	B44CNM14	- 342	B46TLM84	- 295
B42CTO51	- 126	B44CNM15	- 340	B46TLM85	- 295
B43CAC02	280	B44CQD13	- 345	B46TLM86	- 295
B43CAO01	281	B44CQS02	- 140	B46TLM87	- 295
B43CAS01	- 130	B44CQS12	- 141	B46TLM90	- 135
B43CAS02	- 283	B44CXL01	- 362	B46TLM91	- 135
B43CAS03	- 284	B44CXR01	- 362	B46TLM92	- 135
B43CBC01DA	- 279	B46CML22	- 288	B46TLR88	- 295
B43CBC01W1	279	B46CML23	- 289	B46TLR89	- 295
B43CBC03	131	B46CMM16	287	B46TLR91	- 294
B43CBC04	282	B46CMM17	287	B46TLR92	- 294
B43CBS01	- 129	B46CMM18	287	B48CMM01	- 290
B43CBS02	- 285	B46CMR22	- 288	B48CMS01	- 132
B43CDS01	- 131	B46CMR23	- 289	B48CNL01	- 291

B48CNR01	- 291	C53FAS01	- 170	C53FCS12	- 307
B48CPM02	- 300	C53FAS02	- 170	C53FCS13	- 307
B48CPM03	- 300	C53FAS26	- 173	C53FCS14	- 307
B48CPS01	- 155	C53FAS31	- 173	C53FDS01	- 171
B48CPS02	- 155	C53FAS34	- 172	C53FDS02	- 171
B48CPS03	- 155	C53FAS41	- 305	C53FDS03	- 171
B48CPS04	- 155	C53FAS42	- 305	C53FDS04	- 171
B48CPS05	- 155	C53FAS43	- 305	C53FDS05	- 171
B48CPS06	- 155	C53FAS44	- 305	C53FDS06	- 171
B48CPS07	- 155	C53FAS51	- 305	C53FDS07	- 171
B48CPS08	- 155	C53FAS52	- 305	C53FDS08	- 171
B48CPS09	- 155	C53FAS53	- 305	C53FDS09	- 171
B48CPS10	- 155	C53FAS54	- 305	C53FDS10	- 171
B48CPS11	- 155	C53FAS55	- 305	C53FES01	- 169
B48CPS12	- 155	C53FAS56	- 305	C53FES02	- 169
B48CPS13	- 155	C53FBL03	- 170	C53FES03	- 169
B48CPS21	- 301	C53FBL23	- 303	C53FES04	- 169
B48CPS22	- 301	C53FBR03	- 170	C53FES07	- 169
B48CPS23	- 301	C53FBR23	- 303	C53FES08	- 169
B48CPS24	- 301	C53FBS01	- 169	C53FES24	- 304
B48CPS25	- 301	C53FBS02	- 169	C53FFT01	- 166
B48CPS26	- 301	C53FBS03	- 169	C53FFT02	- 157
B48CPS27	- 301	C53FBS04	- 169	C53FFT03	- 157
B48CPS28	- 301	C53FBS06	- 169	C53FFT03	- 303
B48CPS29	- 301	C53FBS09	- 169	C53FFT04	- 157
B48CPS30	- 301	C53FBS21	- 304	C53FFT06	- 318
B48CPS31	- 301	C53FBS24	- 304	C53FFT16	- 320
B48CPS32	- 301	C53FBS31	- 171	C53FHS01	- 170
B48CPS33	- 301	C53FBS32	- 171	C53FNS01	- 308
B48CPS34	- 301	C53FBS34	- 172	C53FNS02	- 308
B48CVL01	- 156	C53FBS35	- 172	C53FNS03	- 308
B48CVL02	- 156	C53FBS41	- 306	C53FNS04	- 308
B48CVL03	- 156	C53FBS42	- 306	C53FPS01	- 172
B48CVL04	- 156	C53FBS43	- 306	C53FPS02	- 172
B48CVL11	- 302	C53FBS44	- 306	C53FPS03	- 172
B48CVL12	- 302	C53FBS45	- 306	C53FPS04	- 172
B48CVL13	- 302	C53FBS46	- 306	C53FPS05	- 172
B48CVR01	- 156	C53FBS47	- 306	C53FPS11	- 305
B48CVR02	- 156	C53FBS51	- 306	C53FPS12	- 305
B48CVR03	- 156	C53FBS51	- 306	C53FPS13	- 305
B48CVR04	- 156	C53FBS52	- 306	C53FPS14	- 305
B48CVR11	- 302	C53FBS61	- 306	C53FPS15	- 305
B48CVR12	- 302	C53FBS62	- 306	C53FPS16	- 305
B48CVR13	- 302	C53FBS63	- 306	C53FPS17	- 305
B48CVS01	- 156	C53FBS64	- 306	C53FWS01	- 308
B48CVS02	- 156	C53FBS65	- 306	C53FWS02	- 308
B48CVS03	- 156	C53FCS04	- 307	C53FWS03	- 308
B48CVS11	- 302	C53FCS05	- 307	C53FWS04	- 308
B48CVS12	- 302	C53FCS06	- 307	C53FWS05	- 308
B48CVS13	- 302	C53FCS11	- 307	C53FWS11	7905E261
					© Ponte Giulio - Price list 20/2020

C53FWS12	- 308	F41AQS01W2	- 205	F47ANL14	- 255
C53FWS13	- 308	F41AQS02C1	- 205	F47ANM10	- 247
C53FWS14	- 308	F41AQS02N1	- 205	F47ANM10	249
C53FWS15	- 308	F41AQS02W2	- 205	F47ANR12	- 257
C91DFS01	- 157	F41AQS03	- 205	F47ANR14	- 255
F17AGN02	- 189	F41AQS06	- 206	F47ANS01	- 248
F17AGN03	189	F41ARS01	- 206	F47ANS10	- 314
F17AGN04	189	F41ATS01	- 350	F47ANS11	- 315
F17AGN05	- 190	F41ATS02	- 350	F47AOS01	- 200
F17AHN01	191	F41ATS03	- 351	F47AOS02	- 200
F17AJN01	186	F41ATS04	- 351	F47AOS03	- 206
F17AKN01	- 348	F41ATS05	- 351	F47APS03	- 204
F17AKN02	- 349	F41JKS01	- 176	F47APS04	- 204
F17AKN03	188	F41JPS17	- 352	F47APS05	- 204
F17AKN04	188	F41JPS20	178	F47APS06	- 313
F17AKN05	188	F41JPS21	178	F47APS07	- 311
F17ALN01	186	F41JPS25	178	F47APS08	- 312
F17ANN01	187	F41JPS27	179	F47ATS14	- 316
F17AON01	186	F41JPS28	179	F47ATS17	- 311
F17ATN01	- 176	F41JPS29	- 179	F47ATS18	- 326
F18AGL01	- 265	F41JPS35	- 176	F47ATS19	- 326
F18AGR01	- 265	F41JPS36	- 176	F47JPS02	- 327
F18AGS01	- 375	F44ALS01	- 354	F47JPS03	- 326
F18AGS03	- 314	F44ALS02	- 354	F70AAS05	- 195
F18AGS03N2	- 314	F44ALS03	- 354	F70AAS06	- 195
F18AKL02	- 265	F44ALS04	- 355	F70AAS08	- 196
F18AKR02	- 265	F44ALS05	- 355	F70AAS10	- 196
F18AKS01	- 265	F44ATM01	- 350	F70AAS13	- 196
F18AKS02	- 314	F44ATS01	- 352	F70ACS01	- 197
F18AKS02N2	- 314	F44ATS02	- 352	F70ACS02	- 198
F18ANM05	- 265	F44JES02	- 356	F70ACS03	- 197
F18ANS03	- 265	F44JES03	- 356	F70ACS04	- 197
F18ATS01	- 327	F44JES04	- 357	F70AES01	- 194
F18AVV02	- 265	F44JES05	- 357	F70AES02	- 193
F18JIS01	- 375	F44JES12	- 355	F70AES03	- 194
F18JIS01C1	- 375	F44JES13	- 356	F70AES04	- 194
F18JIS02	- 271	F44JES14	- 357	F70AFS01	- 198
F18JMS01	- 263	F47ACS01	- 315	F70AFS02	- 198
F18UOS01	- 261	F47ACS02	- 315	F70AFS04	- 199
F18UOS02	- 261	F47AGS02	- 202	F70AFS06	- 199
F18UWS01	- 313	F47AGS03	- 202	F70AGS01	- 193
F18UWS01N2	- 313	F47AIS01	- 288	F70AHN01	- 195
F18UWS02	- 312	F47AIS02	- 288	F70AJS01	- 191
F18UWS02N2	- 312	F47AKS01	- 201	F70AKS03	- 192
F41ACS03	- 198	F47AKS02	- 201	F70AKS04	- 193
F41ANS03	187	F47AML03	- 290	F70ANS01	- 191
F41ANS04	187	F47AMR03	- 290	F70ANS03	- 192
F41ANS05	- 201	F47AMS01	- 203	F70APS01	- 360
F41AQS01C1	- 205	F47AMS02	- 203	F70APS11	- 180
F41AQS01N1	- 205	F47ANL12	- 257	F70ATS01	- 180

F70ATS02	- 180	G01JBS17	- 42	G01JES10	- 28
F70ATS03	- 180	G01JBS18	- 43	G01JOL01	- 44
F70ATS04	- 180	G01JCS02	- 190	G01JOL04	- 44
F70ATS05	- 181	G01JCS04	- 190	G01JOR01	- 44
F70ATS06	- 181	G01JCS09	38	G01JOR04	- 44
F70ATS08	- 181	G01JCS10	38	G01JOS01	47
F70ATS14	- 181	G01JCS12	38	G01JOS04	- 46
G01JAS01	26	G01JCS14	38	G01JOS06	- 45
G01JAS02	26	G01JCS23	- 166	G01JQS18	- 349
G01JAS03	26	G01JCS37	- 40	G01JQS19	- 349
G01JAS04	26	G01JCS38	- 31	G01JQS37	- 199
G01JAS05	26	G01JCS39	- 31	G01JRS01	- 157
G01JAS06	26	G01JCS41	38	G01JRS02	- 157
G01JAS07	26	G01JCS42	38	G01JRS03	- 157
G01JAS08	35	G01JCS52	41	G01JRS04	- 157
G01JAS09	32	G01JCS53	41	G01JRS05	- 157
G01JAS10	32	G01JDS02	- 99	G01JRS10	- 158
G01JAS11	32	G01JDS11	- 101	G01JRS11	- 158
G01JAS12	32	G01JDS12	- 101	G01JRS12	- 158
G01JAS13	32	G01JDS17	- 100	G01JRS13	- 158
G01JAS15	- 29	G01JDS24	- 99	G01JRS14	- 158
G01JAS17	- 30	G01JDS26	- 102	G01JRS15	- 158
G01JAS18	- 30	G01JDS29	- 104	G01JRS20	- 159
G01JAS19	- 33	G01JDS30	- 92	G01JRS21	- 159
G01JAS20	35	G01JDS31	- 93	G01JRS22	- 159
G01JAS21	- 36	G01JDS37	- 103	G01JRS23	- 159
G01JAS32	- 27	G01JDS38	- 103	G01JRS24	- 159
G01JAS33	- 27	G01JDS39	- 92	G01JRS25	- 159
G01JAS34	- 27	G01JDS40	- 100	G01JTS10	- 158
G01JAS41	26	G01JDS41	- 93	G01JTS11	- 158
G01JAS42	26	G01JDS43	94	G01JTS12	- 158
G01JAS43	26	G01JDS44	- 94	G01JTS13	- 158
G01JAS44	26	G01JDS50	- 99	G02JDL29	- 97
G01JBL19	- 43	G01JDS51	- 101	G02JDL31	- 98
G01JBL20	- 43	G01JDS53	- 100	G02JDR29	- 97
G01JBR19	- 43	G01JDS54	- 102	G02JDR31	- 98
G01JBR20	- 43	G01JDS55	- 104	G03JDS11	- 101
G01JBS01	- 42	G01JDS56	- 93	G03JDS16	- 102
G01JBS02	- 42	G01JDS57	- 103	G03JDS26	- 103
G01JBS03	- 42	G01JDS58	- 103	G03JDS30	- 92
G01JBS04	- 42	G01JDS59	- 92	G03JDS32	- 101
G01JBS05	- 42	G01JDS60	- 92	G03JDS33	- 102
G01JBS06	- 45	G01JDS61	- 93	G03JDS35	- 103
G01JBS07	- 45	G01JEL01	- 34	G03JDS36	- 92
G01JBS08	- 45	G01JEL02	- 34	G06JAS01	13
G01JBS09	- 45	G01JEL07	35	G06JAS01W2	13
G01JBS10	- 45	G01JER01	- 34	G06JAS02	13
G01JBS11	- 46	G01JER02	- 34	G06JAS02W2	13
G01JBS12	- 46	G01JER07	35	G06JAS03W2	13
G01JBS16	- 47	G01JES03	- 347	G06JAS03W7	Y90SES61 13
					© Pente Giulio - Price list 20/2020

G06JAS05W2	13	G06JCS38W2	- 16	G18UAS38	see page	247
G06JAS05W7	13	G06JCS38W7	- 16	G18UAS39	see page	247
G06JAS06W2	13	G06JCS39W2	- 16	G18UAS40	see page	249
G06JAS06W7	13	G06JCS39W7	- 16	G18UAS41	see page	248
G06JAS07W2	13	G06JCS52W2	22	G18UBL34	see page	249
G06JAS07W7	13	G06JCS52W7	22	G18UBL35	see page	250
G06JAS08W2	14	G06JDS07W7	96	G18UBR34	see page	249
G06JAS08W7	14	G06JDS30W7	93	G18UBR35	see page	250
G06JAS09W2	14	G06JOL01W2	- 18	G18UBS31	see page	250
G06JAS09W7	14	G06JOL01W7	- 18	G18UES30	see page	251
G06JAS10W2	17	G06JOR01W2	- 18	G18UGL03	-	260
G06JAS10W7	17	G06JOR01W7	- 18	G18UGR03	-	260
G06JAS12W2	17	G06JOS01W2	19	G18UGS01	-	260
G06JAS12W7	17	G06JOS01W7	19	G18UJS01	-	164
G06JAS13W2	13	G06UHS01	- 23	G18UJS01N1	-	164
G06JAS13W7	13	G12JDS01	- 271	G18UJS01N2	-	164
G06JAS14W2	13	G12JDS02	- 269	G18UJS02	<u>-</u>	164
G06JAS14W7	13	G12JDS02N2	- 269	G18UJS02N1	<u> </u>	164
G06JBL04W2	- 20	G12JDS04	- 269	G18UJS02N2	-	164
G06JBL04W7	- 20	G12JDS04N2	- 269	G18UJS03	_	164
G06JBL06W2	- 19	G12JDS05	- 270	G18UJS03N1		164
G06JBL06W7	- 19	G12JDS06	- 270	G18UJS03N2	-	164
G06JBL19W2	18	G12JDS07	- 270	G18UJS04	-	164
G06JBL19W7	18	G12JDS08	- 271	G18UJS04N1	-	164
G06JBR04W2	- 20	G12JDS19	- 272	G18UJS04N2	-	164
G06JBR04W7	- 20	G18JAS01	- 265	G18UJS05	-	164
G06JBR06W2	- 19	G18JAS02	- 265	G18UJS05N1		164
G06JBR06W7	- 19	G18JAS04	- 265	G18UJS05N2		164
G06JBR19W2	18	G18JAS07	- 265	G18UJS06	=	164
G06JBR19W7	18	G18JCS07	- 263	G18UJS06N1		164
G06JBS01W2	- 16	G18JCS07C1	- 263	G18UJS06N2		164
G06JBS01W7	- 16	G18JCS08	- 263	G18UJS07	-	164
G06JBS02W2	- 16	G18JCS08C1	- 263	G18UJS07N1	-	164
G06JBS02W7	- 16	G18JCS09	- 263	G18UJS07N2	-	164
G06JBS03W2	- 16	G18JCS09C1	- 263	G18UJS08	-	164
G06JBS03W7	- 16	G18UAS11	- 87	G18UJS08N1	-	164
G06JBS16W2	- 20	G18UAS11N2	- 87	G18UJS08N2	-	164
G06JBS16W7	- 20	G18UAS12	- 87	G18UJS09	-	164
G06JCS05W2	- 15	G18UAS12N2	- 87	G18UJS09N1	-	164
G06JCS05W7	- 15	G18UAS13	- 87	G18UJS09N2	-	164
G06JCS07W2	- 15	G18UAS13N2	- 87	G18UJS10	-	164
G06JCS07W7	- 15	G18UAS14	- 87	G18UJS10N1	-	164
G06JCS12W2	21	G18UAS14N2	- 87	G18UJS10N2	-	164
G06JCS12W7	21	G18UAS16	- 87	G18UJS11	-	165
G06JCS14W2	21	G18UAS16N2	- 87	G18UJS11N1	-	165
G06JCS14W7	21	G18UAS32	see page 247	G18UJS11N2	-	165
G06JCS32W2	21	G18UAS33	see page 247	G18UJS12	-	165
G06JCS32W7	21	G18UAS34	see page 247	G18UJS12N1	-	165
G06JCS34W2	21	G18UAS35	see page 247	G18UJS12N2	-	165
G06JCS34W7	21	G18UAS37	see page 247	G18UJS13	-	475
			1 3-			

G18UJS13N1	- 165	G27JAR23	- 54	G27JDS08	- 96
G18UJS13N2	- 165	G27JAR26	- 55	G27JDS20	- 97
G18UJS14	- 165	G27JAS08	- 53	G27JDS29	- 61
G18UJS14N1	- 165	G27JAS10	50	G27JDS30	270
G18UJS14N2	- 165	G27JAS14	- 63	G27JDS42	- 95
G18UJS15	- 165	G27JAS21	52	G27JDS43	270
G18UJS15N1	- 165	G27JAS22	- 52	G27JDS44	272
G18UJS15N2	- 165	G27JAS30	50	G27JOL21	- 68
G18UJS16	- 165	G27JAS40	50	G27JOR21	- 68
G18UJS16N1	- 165	G27JAS41	50	G27JOS22	68
G18UJS16N2	- 165	G27JAS42	50	G27JOS23	68
G18UJS17	- 165	G27JAS50	50	G27JOS24	68
G18UJS17N1	- 165	G27JAS60	50	G27JOS25	- 65
G18UJS17N2	- 165	G27JAS70	50	G27JOS26	- 66
G18UJS22	- 166	G27JAS80	50	G27JOS27	- 67
G18UJS22N1	- 166	G27JAS90	50	G27JOS28	- 66
G18UJS22N2	- 166	G27JBL19	- 67	G27JOS29	- 66
G18UJS23	- 166	G27JBL20	- 67	G27JOS30	- 66
G18UJS23N1	- 166	G27JBR19	- 67	G27JQS01	- 200
G18UJS23N2	- 166	G27JBR20	- 67	G29JAS01	81
G18UJS24	- 166	G27JBS02	- 65	G29JAS02	81
G18UJS24N1	- 166	G27JBS20	- 64	G29JAS03	81
G18UJS24N2	- 166	G27JBS21	- 65	G29JAS05	81
G18UOS01	- 87	G27JCS01	- 51	G29JAS08	81
G18UOS01N2	- 87	G27JCS03	- 51	G29JAS09	84
G18UOS31	see page 252	G27JCS04	- 51	G29JBL06	- 85
G18UQL05	- 259	G27JCS38	- 58	G29JBL19	- 82
G18UQR05	- 259	G27JCS48	- 168	G29JBL20	- 84
G18UQS03	- 259	G27JCS51	55	G29JBR06	- 85
G18UQS04	- 259	G27JCS52	55	G29JBR19	- 82
G18UQS08	- 260	G27JCS53	56	G29JBR20	- 84
G18UTS01	- 165	G27JCS54	56	G29JBS01	- 83
G18UTS01N1	- 165	G27JCS56	- 57	G29JCS12	82
G18UTS01N2	- 165	G27JCS57	- 57	G29JCS32	83
G18UTS02	- 165	G27JCS58	- 57	G29JCS34	83
G18UTS02N1	- 165	G27JCS59	- 57	G29JRS01	- 161
G18UTS02N2	- 165	G27JCS65	- 59	G29JRS02	- 161
G18UTS03	- 165	G27JCS66	- 58	G29JRS03	- 161
G18UTS03N1	- 165	G27JCS67	- 58	G29JRS04	- 161
G18UTS03N2	- 165	G27JCS68	- 59	G29JRS05	- 161
G18UTS04	- 165	G27JCS69	- 59	G29JRS06	- 161
G18UTS04N1	- 165	G27JCS70	- 59	G29JRS10	- 162
G18UTS04N2	- 165	G27JCS78	- 56	G29JRS11	- 162
G18UWS31	see page 252	G27JCS80	- 168	G29JRS12	- 162
G24JDS28W1	103	G27JCS81	62	G29JRS13	- 162
G24JDS29W1	103	G27JCS82	62	G29JRS14	- 162
G27JAL20	- 53	G27JCS83	62	G29JRS15	- 162
G27JAL23	- 54	G27JCS85	- 60	G29JRS20	- 163
G27JAL26	- 55	G27JDS02	- 95	G29JRS21	Veneral - 163
G27JAR20	- 53	G27JDS07	96	G29JRS22	142
GE/JAILEU	- 33	32/3030/	70	J2731\J22	© Ponte Giulio - Price list 20/2020

G29JRS23	- 163	G55JTS11	- 160	H50GDS06	- 332
G29JRS24	- 163	G55JTS12	- 160	H50GDS07	- 230
G29JRS25	- 163	G56JAS01	71	H50GDS08	- 332
G29JTS10	- 162	G56JAS02	71	H50GDS11	- 227
G29JTS11	- 162	G56JAS03	71	H50GDS12	- 227
G29JTS12	- 162	G56JAS04	71	H50GGS01	- 372
G31UJS02	- 37	G56JAS05	71	H50GHS03	- 372
G40JAS23	- 100	G56JAS06	71	H50GHS14	- 233
G40JCL43	- 167	G56JAS07	71	H50GKS01	- 373
G40JCR43	- 167	G56JAS08	77	H50GKS02	- 373
G40JCS23	- 167	G56JAS11	72	H50GMS01	- 373
G40JCS80	- 169	G56JAS14	- 73	H51GAE07	- 225
G40JDS17	- 101	G56JAS15	- 73	H51GAE08	- 141
G40JDS35	- 100	G56JBL04	- 78	H51GAE09	- 225
G40JDS40	- 102	G56JBL06	- 78	H51GAE10	- 224
G41JCS01	- 39	G56JBL19	76	H51GAS03	- 220
G41JCS03	- 39	G56JBR04	- 78	H51GAS04	- 220
G41JCS05	- 31	G56JBR06	- 78	H51GBE02	- 230
G41JCS07	- 31	G56JBR19	76	H51GBE05	- 231
G41JCS09	- 37	G56JBS03	- 77	H51GBE06	- 231
G41JCS10	- 37	G56JBS04	- 77	H51GBE07	- 235
G41JCS45	- 31	G56JBS16	- 79	H51GBE08	- 236
G41JCS46	- 40	G56JCS05	- 72	H51GBE10	- 232
G41JCS47	- 37	G56JCS07	- 72	H51GBE11	- 232
G41JCS50	- 39	G56JCS09	74	H51GBE12	- 232
G44JES01	- 358	G56JCS10	74	H51GBE14	- 230
G44JES02	- 358	G56JCS12	74	H51GBE15	- 231
G44JES03	- 358	G56JCS14	74	H51GBS05	- 226
G44JES04	- 359	G56JCS16	- 75	H51GBS06	- 220
G44JES05	- 359	G56JCS38	- 71	H51GCS02	- 221
G44JES06	- 359	G56JDS35	- 98	H51GCS03	- 223
G55JRS01	- 160	G56JOL01	- 76	H51GCS04	- 141
G55JRS02	- 160	G56JOR01	- 76	H51GCS05	- 221
G55JRS03	- 160	G56UHS13	- 272	H51GCS06	- 223
G55JRS04	- 160	G99UAS03	- 203	H51GCS07	- 223
G55JRS05	- 160	G99UAS04	- 203	H51GCS08	- 225
G55JRS06	- 160	G99UAS06	- 203	H51GCS12	- 141
G55JRS10	- 160	H50GBS14	- 229	H51GCS13	- 221
G55JRS11	- 160	H50GBS15	- 331	H51GCS14	- 224
G55JRS12	- 160	H50GBS18	- 224	H51GDE01	- 234
G55JRS13	- 160	H50GBS19	- 333	H51GDS03	- 136
G55JRS14	- 160	H50GBS21	- 363	H51GDS07	- 234
G55JRS15	- 160	H50GBS23	- 233	H51GDS15	- 330
G55JRS20	- 161	H50GBS24	- 332	H51GDS16	- 330
G55JRS21	- 161	H50GBS25	- 362	H51GFS01	- 222
G55JRS22	- 161	H50GBS26	- 363	H51GFS02	- 222
G55JRS23	- 161	H50GBS27	- 227	H51GFS04	- 226
G55JRS24	- 161	H50GBS28	- 228	H51GFS05	- 226
G55JRS25	- 161	H50GBS29	- 228	H51GFS06	- 222
G55JTS10	- 160	H50GDS05	- 233	H51GFS07	- 222
-		-			

INDEX BY PRODUCT CODE

H51GFS08	- 226	H51HAS01	112	M74MBE03		216
H51GFS09	- 226	H51HAS02	112	M74MBE04		216
H51GGS02	- 234	H51HAS03	- 112	M74MCS01		213
H51GGS03	- 235	H51HAS04	- 345	M74MCS02		213
H51GGS07	- 235	H51HAS05	- 338	M74MCS03	- 2	214
H51GHS01	- 136	H51HAS06	- 133	M74MCS04		214
H51GHS02	- 373	H51HAS07	- 123	M74MDS02		212
H51GHS03	- 373	H51HAS12	- 374	M74MDS03		212
H51GHS04	- 383	H51HAS14	- 287	M74MDS04	- 2	213
H51GHS05	- 383	H51HAS15	- 141	M74MDS05	1	212
H51GHS06	- 373	H51HHE02	- 136	M74MDS06	1	318
H51GHS15	- 136	H51HLS01	- 212	M74MDS07	- 3	318
H51GHS32	- 236	H52GHS51	387	M74MDS08		318
H51GHS35	- 18	H52GHS52	387	M74MDS09	- 3	318
H51GHS36	- 18	H52HAM01W3	- 299	M74MDS11	- 3	319
H51GHS48	- 387	H52HAM16	- 132	M74MDS12	- 3	319
H51GHS52	- 261	H52HAS03	152	M74MDS14	- 3	320
H51GHS53	- 261	H52HAS06	- 299	M74MDS15	- 3	321
H51GHS54	- 233	H52HAS07	- 300	M74MDS16	- 3	321
H51GIS02	- 261	H52HAS12	- 153	M74MDS17	- 3	321
H51GIS03	- 261	H52HAS12	- 299	M74MDS18	- 3	323
H51GIS04	- 261	H52HAS22	- 288	M74MDS19	- 3	323
H51GJL02	- 257	H52HAS23	- 363	M74MDS20	- 3	323
H51GJL03	- 257	H52HAS24	- 132	M74MDS21	- 3	322
H51GJR02	- 257	H52HCS01	- 114	M74MHS01	- 2	<u> 215</u>
H51GJR03	- 257	H52HCS02	- 123	M74MHS02	- 2	214
H51GJS02	- 255	H52HCS03	- 114	M74NKS02	- 3	320
H51GJS03	- 255	H52HCS04	- 144	M75NAE01	- 2	216
H51GKS01	- 372	H52HCS12	- 114	M75NAE02	- 2	215
H51GKS02	- 374	H52HCS13	- 114	M75NAH02	- 2	215
H51GLL02	- 255	H52HES01	- 126	M75NCE01	- 2	217
H51GLL03	- 257	H52HES05	- 126	M75NCE02	- 2	217
H51GLL04	- 255	H52HGS01C1	145	M75NFE01	- 2	216
H51GLL05	- 257	H52HGS01W1	145	M75NFE02	- 2	216
H51GLR02	- 255	H52HGS02C1	145	M75NFE03	- 2	215
H51GLR03	- 257	H52HGS02W1	145	M75NFE04	- 2	215
H51GLR04	- 255	H52HGS06	145	N41KSS01	2	207
H51GLR05	- 257	H52HGS07	146	N41KSS02	2	207
H51GLS02	- 256	H52HGS08	- 137	N41KSS03	2	208
H51GLS03	- 256	H52HGS09	- 144	N41KSS04	2	207
H51GLS04	- 256	H52HGS11	144	N41KSS05	2	208
H51GLS05	- 256	H52HGS12	144	N71KES01	- 2	238
H51GMS01	- 374	H52HGS13	- 386	N71KES02	- 2	238
H51GMS03	- 374	H52HHS01	143	N71KES04	- 2	238
H51GMS04	- 374	H52HHS02	- 144	N71KES06	- 2	238
H51GNS03	- 386	H52HJS02	143	N71KFL32	- 2	239
H51GNS05	- 386	H52HJS03	143	N71KFR33	- 2	239
H51GOL01	- 258	H52HJS06	- 347	N71KFS34	- 2	239
H51GOR01	- 258	H52HLS04	- 126	N71KFS36	Y90SES61 - 2	239
H51GOS01	- 258	H52HLS07	- 128	N71KFS37		239
	_	·	_		C 1 01.10 01.010 - 1 1100 113F - 207	_020

INDEX BY PRODUCT CODE

N71KK\$12	-	239	Y87JIS48	-	168
N71KK\$93	-	239	Y87JIS54	-	378
R39PCS01	-	137	Y87JIS61C1	-	372
R39PLS32	-	137	Y87JIS62	-	50
R39PVS21	-	137	Y87JIS62C1	-	50
R39PZS11	_	138	Y87JIS71C1	-	377
R39RUS26	_	229	Y87JIS72	-	377
R92PRS32	-	318	Y87JIS73	-	376
S87SBD01	-	270	Y87JIS74	-	378
S87SBD02	-	270	Y87JIS75	-	375
W06TCS01		367	Y87JJN05	-	378
W40TAS01		366	Y87JJN18	-	378
W40TAS03		366	Y87JJN19	-	379
W40TBS05		366	Y87JJS25	-	382
W40TBS06		366	Y87JJS35C1	-	383
W55TCS01		367	Y87JKS01	-	379
W87JIS25	-	50	Y87JOS02	-	67
W88JIS02	-	261	Y87JOS02C1		76
Y46TLL01	-	133	Y87JOS04		19
Y46TLM23	-	135	Y87JSS03	-	379
Y46TLM24	-	133	Y87JSS04	-	303
Y46TLM25	-	135	Y87JSS05	-	379
Y46TLR01	-	133	Y87SBL73	-	320
Y51GIS01	-	141	Y87SBR94	-	322
Y51GIS02	-	236	Y87SBS33	-	379
Y87JCS48	-	168	Y87SBS38	-	379
Y87JID75C1	-	375	Y87SBS49	-	379
Y87JIN03	-	372	Y87SBS51	-	380
Y87JIN08	-	372	Y87SES01	-	382
Y87JIS01	-	374	Y88JKS11	-	380
Y87JIS03	-	383	Y88JKS25	-	380
Y87JIS05	-	375	Y88JKS26	-	380
Y87JIS07	-	375	Y88JKS27	-	381
Y87JIS08	-	376	Y88JKS34	-	381
Y87JIS09	-	376	Y88JKS44	-	381
Y87JIS09C1	-	376	Y88JKS45	-	381
Y87JIS10	-	376	Y88JKS50	-	381
Y87JIS11	-	376	Y88JKS54	-	381
Y87JIS25	-	377	Y88JKS77	-	380
Y87JIS29	-	383	Y88JKS78	-	380
Y87JIS31	-	377	Y88JKS82	-	375
Y87JIS37N1	-	377	Y88JKS85	-	387
Y87JIS37N2	-	377	Y88JNS08	-	382
Y87JIS40	_	377	Y88JNS17	-	158
Y87JIS41	-	378	Y88SDS68	-	157
Y87JIS41C1	_	378	Y88SGS01	_	382
Y87JIS42	_	378	Y88SGS02	_	382
Y87JIS45		375	Y90SES109	-	382
Y87JIS46	-	376	Y90SES42		112
Y87JIS47	-	62	Y90SES61	-	370

Y90SES71	- 370
Y90SFS01	- 383
Y90SFS02	- 384
Y90SFS03	- 384
Y90SFS04	- 384
Y90SFS05	- 384
Y90SFS06	- 384
Y91ASS02	- 327
Y91ASS07	- 327
Y91ASS08	- 178
Y91ASS09	- 176
Y91JOS40	- 178
Y91NEP01	- 216
Y91NEP02	- 217
Y91NEP05	- 215
Y96SES56	370
Y96SES65	370
Y96SES68	370
Y96SES69	- 200
Y96SES87	277
Y96SES94	- 387
Y96SES95	- 285
Y96SFS01	- 370
Y96SFS02	- 370

Ecology

This document has been produced with the greatest possible respect for the environment. We advise those who find themselves using it to contribute to this purpose by passing it on to other people after consulting it, or recycling it.

Warning

The information and data provided in this document, although verified and compiled with the utmost attention, cannot be considered binding.

Ponte Giulio reserves the right to make changes, even without notice, in order to improve the characteristics of its products.

Colophon

Design

Fotostudio Mauro Mattioli, Stefano Monelli

Style

Fotostudio Mauro Mattioli, Stefano Monelli

Design supervision

Enrico Carloni, Adriano Scutigliani, Stefano Monelli

Data verification

Laura Fedeli, Giampaolo Graziani, Tiziana Fedele, Gianluca Magistrato, Stefano Monelli, Adriano Scutigliani, Federico Trippini, Antonio Moretti, Massimo Burattino Ubaldinio

Layout

Fotostudio Mauro Mattioli, Stefano Monelli

Photography

Fotostudio Mauro Mattioli

Infographics and illustrations

Stefano Monelli, Federico Trippini, Fotostudio Mauro Mattioli

Print

Modulgrafica Forlivese S.p.A.

Document identification

LIGE.EN.20.20, © Ponte Giulio S.p.A.

Ponte Giulio S.p.A.

Località Ponte Ġiulio 05018 Orvieto (TR) Italy ② +39 0763 316044 墨 +39 0763 316043 www.pontegiulio.it